





# **Mayor's Introduction**

The 2019/2020 Draft Budget supports the vision and objectives of the Greater Shepparton City Council Plan 2017-2021. The Draft Budget demonstrates how Council will achieve the Council Plan priorities to ensure positive outcomes for the Greater Shepparton community. It also details the allocation of scarce resources for the delivery of services and the provision of community assets.

In developing the 2019/2020 Draft Budget, Council has adhered to key financial principles which are to achieve a financially sustainable budget, the responsible management of existing assets and prudent borrowing.

These principles are essential with consideration to challenging environments including rate capping, ageing infrastructure and the ever growing and changing needs of the community. Adhering to the key financial management



principles allows Council to continue to plan for a financially sustainable future. Important to this is the ongoing support from the Federal Financial Assistance Grant funding program, which makes up approximately 8 per cent of Council's total revenue.

Increases in rates and charges revenue have been capped at 2.5 per cent as per the State Government's Fair Go Rates System (FGRS). For 2019/2020 Council has elected not to apply to the Essential Services Commission (ESC) for a variation to the rate cap. This continues a commitment by Council to exhaust all other avenues of meeting its funding needs before seeking a variation.

2019/2020 is a significant year for Council's capital works program. Significant works include the new Shepparton Art Museum building, major road renewal and upgrade expenditure across the municipality as well as considerable expenditure in Recreational, Leisure and Community Facilities assets.

These works, along with the numerous services that Council provides to the community, contribute to making our municipality a great place to live and work. I am very positive about the future of Greater Shepparton.

Cr Kim O'Keeffe MAYOR

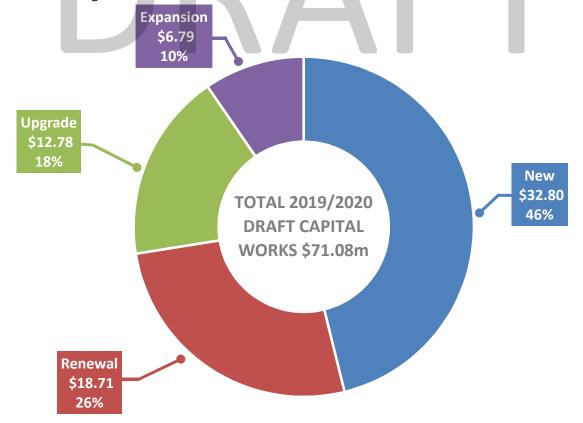
# **Budget Summary**

The following provides a statistical snapshot of the 2019/2020 budget:

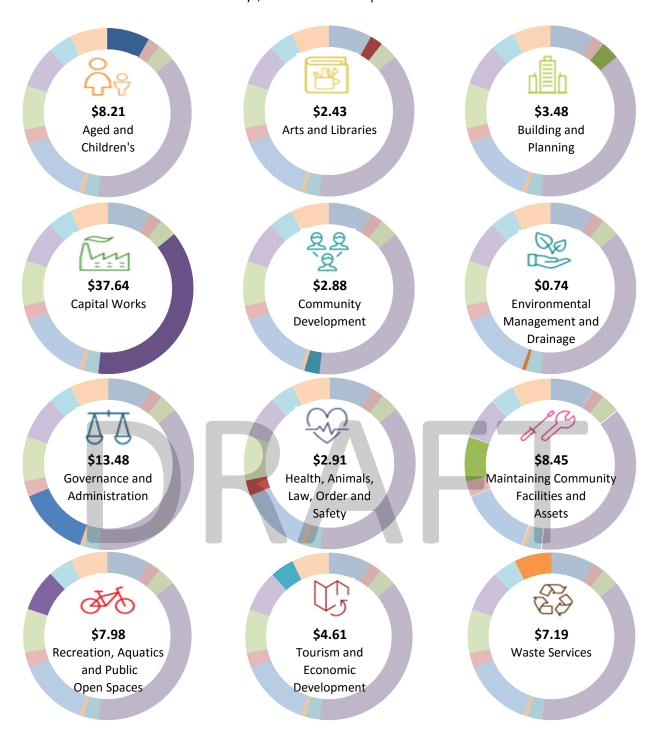
Total Revenue	\$159.26 million (2018/2019 forecast = \$145.52 million)		
Total Expenditure	\$126.72 million (2018/2019 forecast = \$126.43 million)		
Accounting Result	\$32.54 million surplus (2018/2019 forecast = \$19.1 million surplus)		
	(Refer Comprehensive Income Statement in section 3)		
Adjusted Underlying Operating Result	\$2.27 million surplus (2018/2019 forecast = \$4.49 million deficit)		
	(Refer Notes to the Financial Statements section 4)		
Note: Underlying operating result is an imp	ortant measure of financial sustainability as it excludes income which is to be		
used for capital, from being allocated to co	ver operating expense.		
Cash Result	\$21.12 million deficit (2018/2019 forecast = \$5.47 million surplus)		
	(Refer Statement of Cash Flow in section 3)		
This is the net funding result after consider	ing the funding requirement to meet loan principal repayments and the		
reserve transfers			
Capital Works Program	\$71.08 million (2018/2019 forecast = \$43.87 million)		
	- \$47.07 million from Council operations		
	- \$24.01 million from external grants and contributions		

In this budget we have allocated funding of \$38.28 million for asset renewals, upgrades and expansions. The budget also funds \$32.8 million for new assets. Highlights of the capital program include:

- Buildings (\$30.43 million) including the construction of the new Shepparton Art Museum
- Roads (\$19.58 million) including roads for renewal program Maude Street Upgrade, and Balaclava/Verney/Dookie Intersection Upgrade
- Recreational, Leisure and Community Facilities (\$4.39 million) including sports infrastructure renewals and Kialla Park Recreation Reserve Change Rooms



Below provides an indication of how Council allocates it's expenditure across the main services it delivers. It shows how much is allocated to each service area for every \$100 that Council spends.





#### 1.1 Planning and accountability framework

The Strategic Resource Plan, part of and prepared in conjunction with the Council Plan, is a rolling four-year plan that outlines the financial and non-financial resources that Council requires to achieve the strategic objectives described in the Council Plan. The Annual Budget is framed within the Strategic Resource Plan, considering the services and initiatives which contribute to achieving the strategic objectives specified in the Council Plan. The diagram below depicts the planning and accountability framework that applies to local government in Victoria.

Source: Department of Environment, Land, Water and Planning



Feeding in to the above, Council has a long term plan which articulates a community vision, mission and values. The Council Plan is prepared with reference to Council's long term Community Plan.

The timing of each component of the planning framework is critical to the successful achievement of the planned outcomes.

#### 1.1.2 Key planning considerations

#### Service level planning

Although councils have a legal obligation to provide some services— such as animal management, local roads, food safety and statutory planning—most council services are not legally mandated, including some services closely associated with councils, such as libraries, building permits and sporting facilities. Further, over time, the needs and expectations of communities can change. Therefore councils need to have robust processes for service planning and review to ensure all services continue to provide value for money and are in line with community expectations. In doing so, councils should engage with communities to determine how to prioritise resources and balance service provision against other responsibilities such as asset maintenance and capital works.

#### 1.2 Our purpose

#### Our vision

Greater Shepparton, Greater Future, a thriving economy in the foodbowl of Victoria with excellent lifestyles, innovative agriculture, a diverse community and abundant opportunities.

#### **Our values**

Greater Shepparton City Council has a clear strength in the bond and affinity between its Councillors, the community and staff. Staff support the community leadership and governance role of Councillors, and work together to achieve the commitments of the Council Plan. Having all Greater Shepparton City Council staff practise the following organisational values enhance the quality of this partnership:

- Respect first, always We are attentive, listen to others and consider all points of view in our decision making.
- Take ownership We take pride in honouring our promises and exceeding expectations, and are transparent with and accountable for our actions.
- **Courageously lead** We lead with integrity, and stand by what is in the best interests of the Greater Shepparton community.
- **Working together** We work collaboratively to create higher quality outcomes that are more efficient, thoughtful, effective and responsive. We cannot accomplish all that we need to do without working together.
- **Continually innovate** We are open to new ideas and creatively seek solutions that encourage us to do our best for our community.
- **Start the celebration** As ambassadors for our people and place, we proudly celebrate the strengths and achievements of Council and the Greater Shepparton community.

#### 1.3 Strategic objectives

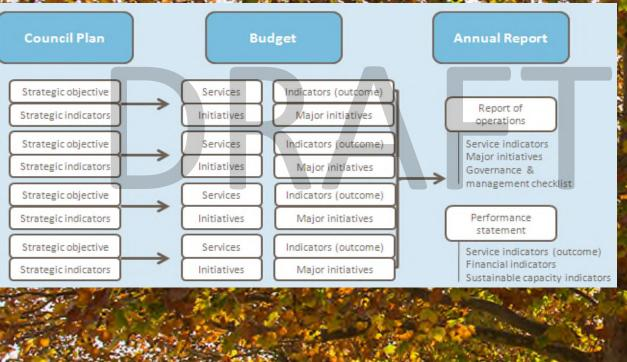
Council delivers activities and initiatives under 5 major service categories. Each contributes to the achievement of one of the five Strategic Objectives as set out in the Council Plan for the 2017-2021 years. The following table lists the five Strategic Objectives as described in the Council Plan.

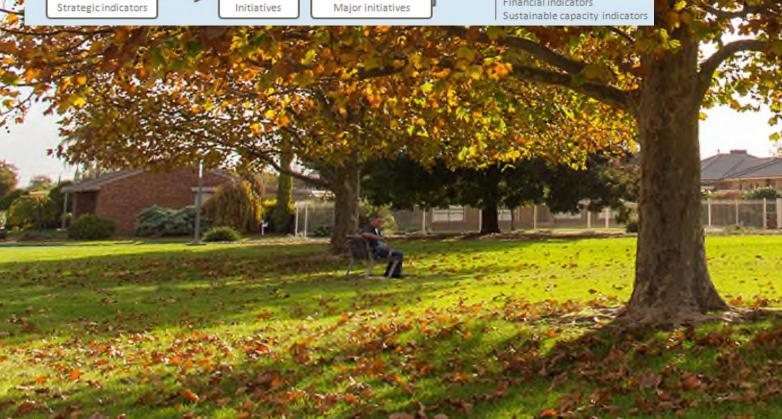
Strategic Objective	Description			
Leadership and Governance	Provide strong civic leadership, advocacy and good governance in the operation			
	of Greater Shepparton City Council.			
Social	Develop resilient, inclusive, healthy communities that make Greater Shepparton			
	a safe and harmonious place to live, work, learn and play.			
Economic	Build a thriving, resilient economy where Greater Shepparton is recognised as a			
	competitive place to invest and grow business.			
Built	Provide and support appealing relevant infrastructure that makes Greater			
	Shepparton an attractive, liveable regional city.			
Environment	Enhance and protect the clean, green environment that makes Greater			
	Shepparton the unique place it is.			

# 2. Services and Service Performance Indicators

This section provides a description of the services and initiatives to be funded in the Budget for the 2019/2020 year and how these will contribute to achieving the strategic objectives outlined in the Council Plan. It also describes several initiatives and service performance outcome indicators for key areas of Council's operations. Council is required by legislation to identify major initiatives, initiatives and service performance outcome indicators in the Budget and report against them in their Annual Report to support transparency and accountability. The relationship between these accountability requirements in the Council Plan, the Budget and the Annual Report is shown below







# 2.1 Strategic Objective 1: Leadership and Governance

Provide strong civic leadership, advocacy and good governance in the operation of Greater Shepparton City Council.

# Services

Program	Description of services provided	Actual 2017/18 \$'000	Forecast Actual 2018/19 \$'000	Budget 2019/20 \$'000
Corporate	Provide internal consultation, advice and support to	1,566	1,550	1,611
Governance	Councillors, the Chief Executive Officer and all Council	(17)		
	officers.	1,550	1,549	
Corporate Services	Lead and manage Council's Corporate Services	287	314	
Management	Directorate.	0	<u>0</u>	<u>0</u>
		287	314	327
Councillor	Provide the support mechanisms that enable	363	417	460
Management and	Councillors to operate within the relevant legislation	<u>(72)</u>	<u>(4)</u>	<u>0</u>
Support	and to provide a framework to enable setting the	291	413	460
	strategic direction for Council.			
Customer Service	Support Council's vision through ensuring that our	828	869	887
	citizen's enquiries and issues are acknowledged,	<u>0</u>	<u>0</u>	<u>0</u>
	understood and, where possible, resolved at the first	828	869	887
	point of contact.			
Financial Services	Maintain accountability for all financial transactions of	2,591	2,648	2,452
	the Council, develop the annual budget and quarterly	(10,334)	<u>(5,446)</u>	(10,513)
	budget reviews, implement and monitor internal	(7,743)	(2,799)	(8,061)
	control procedures, maintain efficient financial			
	accounting systems and records, and produce the			
	statutory annual accounts.			
Information and	Maintain, develop and implement Council's hardware	2,714	3,488	3,645
Communications	and software requirements.	<u>0</u>	<u>0</u>	<u>0</u>
Technology		2,714	3,488	3,645
Information	Manage and maintain Council's record management	681	942	911
Management	processes and systems.	<u>0</u>	<u>0</u>	<u>0</u>
		681	942	
Infrastructure	Provide leadership and strategic direction regarding the	329	328	334
Management	provision of infrastructure maintenance and capital	<u>0</u>	<u>0</u>	<u>0</u>
	works.	329	328	334
Marketing and	Facilitate clear and consistent communication ensuring	1,533	1,585	1,580
Communications	members of the community are fully aware, informed	<u>(60)</u>	<u>(29)</u>	<u>0</u>
	and engaged in Council activities.	1,473	1,556	1,580
People and	Assist the organisation in the effective recruitment,	1,560	2,237	1,719
Development	development, management and retention of staff.	<u>(7)</u>	<u>(8)</u>	<u>0</u>
		1,553	2,230	1,719

Program	Description of services provided	Actual 2017/18 \$'000	2018/19	Budget 2019/20 \$'000
Procurement	Provide advice and assistance to all areas of the	264	424	444
	organisation on procuring and contracting goods and	<u>0</u>	<u>0</u>	<u>0</u>
	services for the Council.	264	424	444
Rates and	Administer all of the statutory rating and valuation	1,023	764	820
Valuations	services for ratepayers in a timely and meaningful	<u>(436)</u>	<u>(585)</u>	<u>(286)</u>
	manner.	587	180	535
Risk Management	Provide a structure and framework to manage	1,537	1,712	1,848
	organisational risk, and manage the internal and	(220)	(245)	(149)
	external audit functions for the organisation.	1,318	1,467	1,699
Sustainable	Oversee the management of the Building, Planning,	429	316	325
Development	Economic Development and Environment departments.	<u>0</u>	<u>0</u>	<u>0</u>
Management		429	316	325

# **Major Initiatives**

- 1) Strategic Service Planning across all areas of the organisation
- 2) Centralised annual valuations

#### **Initiatives**

3) Aurion HR & Payroll software business process automation

# **Service Performance Outcome Indicators**

The following indicators outlines how we intend to measure achievement of the Leadership & Governance service objectives.

Service	Indicator	Performance Measure	Computation
Corporate Governance	Satisfaction	Satisfaction with Council decisions (Community satisfaction rating out of 100 with how Council has performed in making decisions in the interests of the community)	Community satisfaction rating out of 100 with how Council has performed in making decisions in the interests of the community.

# 2.2 Strategic Objective 2: Social

We will improve liveability through social and recreational opportunities, a range of inclusive community services and activities, and valuing our diversity.

# Services

			Forecast	
Program	Description of services provided	Actual 2017/18 \$'000	Actual 2018/19 \$'000	Budget 2019/20 \$'000
Active Living	Operations of Aquamoves, seasonal pools, indoor sports			•
Management and	stadiums, SPC KidsTown and the Connection venues and	(5)		
Coordination	a range of Health Promotion programs and activities such as Activities in the Park.	470		
Commonwealth	Provide assessment and in home support for Greater	3,286	3,317	3,305
Home Support	Shepparton residents over the age of 65 years.	(3,647)	(3,437)	<u>(3,493)</u>
Program		(362)	(120)	(188)
Animal	Supports the community through provision of a number	1,431	1,578	1,703
Management and	of services that support our animal community and its	<u>(617)</u>	<u>(659)</u>	<u>(729)</u>
Local Laws	owners and regulate the municipality through Council's Local Laws.	814	919	974
Arboriculture	Deliver Arboriculture management and maintenance	1,225	1,093	1,178
Services	services for all trees on Council managed properties.	<u>(58)</u>	(81)	<u>(50)</u>
		1,167	1,012	1,128
Building Services	Administration and enforcement of the Building	913	1,106	980
	Regulations under Section 212 of the Building Act.	<u>(587)</u>	(907)	<u>(905)</u>
		327	199	75
Building Works	Undertake the maintenance of Council owned and	2,006	2,334	2,444
	controlled buildings to support service delivery to	<u>0</u>	(14)	<u>0</u>
	citizens, to community groups and organisations, and ensure safety of staff and users through full compliance with building code regulations.	2,006	2,320	2,444
Cemeteries	Deliver management and horticulture maintenance	231	235	0
	services for the Pine Lodge and Kialla West cemeteries.	<u>(255)</u>	(231)	0
	-	(23)		0
Civic Presentation	Delivery of cleaning and maintenance services to public	748	512	381
	toilets, the Mall and central business districts in town	<u>0</u>	<u>0</u>	0
	and suburbs. Includes the provision of building,	748		
	playground, lighting and furniture maintenance services			
	to the Parks, Sports and Recreation department.			
Community	Support and maintain the North Shepparton Community	47	49	43
Facilities	Hub and the Youth Club Hall.	<u>(29)</u>	<u>(21)</u>	<u>0</u>
		18	28	43
Community	Appropriately administer the Greater Shepparton City	316	339	351
Management	Council Community Directorate.	<u>0</u>	<u>0</u>	<u>0</u>
		316	339	351

			Forecast	
Duaguan	Description of coming manifold	Actual	Actual	Budget
Program	Description of services provided	2017/18	2018/19	2019/20
		\$'000	\$'000	\$'000
Community	Bring together a number of diverse programs to build	1,557	1,575	1,589
Strengthening	strong sustainable and resilient communities across	<u>(168)</u>	<u>(102)</u>	<u>(8)</u>
	Greater Shepparton.	1,389	1,472	1,582
DHHS Under 65	Provide assessment and in home support for Greater	336	682	0
	Shepparton residents under the age of 65 years with a	<u>(784)</u>	<u>(811)</u>	<u>0</u>
	disability.	(448)	(130)	0
Disability and	Promote positive events and programs for Greater	188	192	99
Positive Ageing	Shepparton's disabled and ageing residents.	<u>(137)</u>	<u>(74)</u>	<u>(3)</u>
Support		50	118	96
Early Childhood	Provide high quality education and care for children	8,286	8,809	8,871
Education	from birth to school entry in specialist/purpose built	<u>(7,351)</u>	<u>(7,778)</u>	<u>(8,096)</u>
	facilities.	935	1,031	775
Emergency	Administer the Municipal Emergency Management Plan,	155	168	176
Management	including community recovery.	<u>(194)</u>	<u>(253)</u>	(120)
		(39)	(85)	56
Environmental	Regulatory functions governed by several Acts and	1,229	1,289	1,361
Health	Regulations and various Health Promotion activities.	<u>(474)</u>	(420)	<u>(458)</u>
		756	869	903
Healthy Community	Provide a range of programs and activities facilitating a	514	463	509
Programs	number of actions of the current Municipal Public	<u>(78)</u>	<u>(83)</u>	<u>(40)</u>
	Health Plan and contributing to the overall health and	436	380	468
	well-being of Greater Shepparton.			
Indoor Sports	Operation and maintenance of the Shepparton Sports	312	346	352
	Stadium, Tatura Community Activity Centre and the	(274)	(252)	<u>(257)</u>
	lease of the Mooroopna Sports Stadium.	38	94	95
Library	Greater Shepparton City Council is a member of the	1,635	1,685	1,738
	Goulburn Valley Regional Library Corporation (GVRLC)	<u>0</u>	<u>0</u>	<u>0</u>
	which delivers a range of library and other services	1,635	1,685	1,738
	including outreach programs. GVRLC is a separate			
	Corporation and is contracted to provide library services			
	with the boarders of Greater Shepparton, Moira and			
	Strathbogie municipalities.			
Maternal and Child	Deliver the State Government Key Ages and Stages	1,561	1,622	1,818
Health	schedule of developmental checks for children from	<u>(788)</u>	<u>(938)</u>	<u>(936)</u>
	birth until school entry. Provide support and education	773	683	882
	to parents in the early years of their children's lives.			
Native Vegetation	Deliver horticulture maintenance to native open space	680	810	795
	areas, water bodies, wetlands and road side services.	<u>(56)</u>	<u>(53)</u>	<u>o</u>
	Incudes provisions of landscaping and irrigation system	624	757	795
	maintenance services.			

Program	Description of services provided	Actual 2017/18 \$'000	Forecast Actual 2018/19 \$'000	Budget 2019/20 \$'000
Neighbourhood	Lead, manage and oversee the successful delivery of all	900	<u> </u>	•
Management	functions of the Neighbourhoods Department.	(49)	(44)	<u>(24)</u>
	·	851	·	-
Parks	Deliver horticulture maintenance to parks, public open	4,393	4,079	4,285
	spaces, aquatic facilities and childcare centres.	<u>(39)</u>	<u>(4)</u>	<u>0</u>
		4,354	4,075	4,285
Performing Arts and	Encourage participation and enjoyment of the	2,343	2,741	2,671
Conventions	Performing Arts in the community both at Riverlinks	(1,350)	(1,471)	(1,542)
	Venues (Westside PAC and Eastbank PAC) and	993	1,271	1,128
	throughout Greater Shepparton and to maximise the			
	usage of the Council owned and operated Centres.			
Regional Aquatic	Operation and management of Greater Shepparton's	3,905	4,173	4,060
Centre	regional aquatic centre and gym Aquamoves.	(3,423)	<u>(3,465)</u>	(3,492)
		482	709	568
Rural Outdoor Pools	Provide seasonal swimming pools at Mooroopna,	340	385	391
	Merrigum and Tatura as well as financial support to the	<u>(66)</u>	<u>(71)</u>	(66)
	committee management Murchison swimming pool.	274	313	325
Senior Citizens	Provide capital and operational support to Greater	21	23	23
Centres	Shepparton's Senior Citizen centres	<u>(73)</u>	<u>(60)</u>	<u>(57)</u>
		(52)	(37)	(33)
Shepparton Art	Holds a growing collection of exemplary Contemporary	1,214	1,448	1,617
Museum	Australian art and one of Australia's most significant	(349)	(419)	(270)
	ceramic collections along with a painting and works on paper collection.	865	1,029	1,347
Sports Facilities	Deliver horticulture maintenance services to sports	1,107	1,119	1,135
	fields and recreation reserves. This includes specialist	<u>(5)</u>	<u>0</u>	<u>0</u>
	turf management for high profile sports venues and day	1,102	1,119	
	to day maintenance of more than 25 community sports			
	fields.			
Sport, Recreation	Deliver administration, project management and	299	792	1,046
and Open Space	strategic planning support.	<u>(191)</u>	<u>(243)</u>	<u>(279)</u>
Strategic Services		107	548	767
Youth	Work with the agencies currently providing services to	342	394	365
	young people in Greater Shepparton to ensure	<u>(121)</u>	<u>(181)</u>	<u>(127)</u>
	opportunities for education, work and social	221	213	238
	engagement are maximised.			

# **Major Initiatives**

4) Construction of the new Shepparton Art Museum

#### **Initiatives**

- 5) Continuation of the Greater Shepparton City Council's Activities in the Park Program
- 6) 2020 National BMX Championships
- 7) Shepparton Major Music event

# **Service Performance Outcome Indicators**

The following indicator outlines how we intend to measure achievement of the Social service objectives.

Service	Indicator	Performance Measure	Computation
Maternal and Child	Participation	Participation in MCH key ages and stages visits.	(Number of actual MCH visits
Health		(Percentage of children attending the MCH key	/ Number of expected MCH
		ages and stages visits).	visits) x 100
Maternal and Child	Participation	Participation in MCH key ages and stages visits	(Number of actual MCH visits
Health		by Aboriginal children. (Percentage of	for Aboriginal children /
		Aboriginal children attending the MCH key	Number of expected MCH
		ages and stages visits).	visits for Aboriginal children)
			x 100
Libraries	Participation	Active library members. (Percentage of the	(Number of active library
		municipal population that are active library	members / municipal
		members).	population) x 100
Pool Facilities	Utilisation	Utilisation of pool facilities (The number of	Number of visits to pool
(Regional Aquatic		visits to pool facilities per head of municipal	facilities / Municipal
Centre)		population).	population
Animal	Health and Safety	Animal management prosecutions (Number of	Number of successful animal
Management		successful animal management prosecutions).	management prosecutions.
Food Safety	Health and Safety	Critical and major non-compliance	(Number of critical non-
(Environmental		notifications. (percentage of critical and major	compliance notifications
Health)		non-compliance notifications that are followed	about a food premises
		up by Council).	followed up / Number of
			critical non-compliance
			notifications and major non-
			compliance about food
			premises) x 100

# 2.3 Strategic Objective 3: Economic

We will promote economic growth through working with existing businesses and industries, encouraging new business development and diversification, attracting and supporting education within our city, and strengthening the agricultural industry.

#### Services

Program	Description of services provided	Actual 2017/18 \$'000	Forecast Actual 2018/19 \$'000	Budget 2019/20 \$'000
Business and	Identify opportunities to retain, diversify and grow	1,111	1,173	1,214
Industry	existing business and jobs, and to encourage new	<u>(125)</u>	<u>(59)</u>	<u>(49)</u>
Development	investment. Lobby other tiers of government for	986	1,114	1,164
	assistance to provide infrastructure and services			
	commensurate with a growing regional municipality.			
Business Centre	Greater Shepparton City Council promotes the growth	250	308	311
	of Business in our region by providing support with	<u>(262)</u>	<u>(256)</u>	<u>(350)</u>
	office accommodation, industrial space, business	(12)	52	(39)
	support, meeting facilities, and phone/fax and training			
	services. Providing these services at competitive rates			
	enables businesses to minimise start-up costs, creating			
	an impetus for entrepreneurialism and growth. The			
	Business Centre rents space on a month to month basis,			
	without requiring tenants to enter into a long-term			
	lease. It is also flexible in its configuration and structure			
	to allow tenants to expand and contract the space they			
	occupy as needed. The environment is professional and			
	allows the tenant's business to be part of a wider			
	community thus gaining support from like-minded			
	enterprises.			
Events	Promote Greater Shepparton as a vibrant destination,	1,813	2,003	2,268
	maximising visitation to the region and increasing the	<u>(431)</u>	<u>(371)</u>	<u>(623)</u>
	length of stay through the development of sustainable	1,383	1,632	1,644
	events, as a leading regional sports events destination			
	and reduce economic leakage by presenting a range of			
	diverse events to engage local audiences.			
Holiday Park	Continue to provide tourist services that suitably meet	529	655	585
	the needs of visitors to the municipality including the	<u>(825)</u>	<u>(750)</u>	<u>(600)</u>
	Victoria Lake Holiday Park.	(296)	(95)	(15)

Program	Description of services provided	Actual 2017/18 \$'000	Forecast Actual 2018/19 \$'000	Budget 2019/20 \$'000
Saleyards	Provide a state-of-the-art selling facility with an	1,108	1,163	907
	emphasis on providing a safe environment for clients,	<u>(1,375)</u>	<u>(1,836)</u>	<u>(1,592)</u>
	agents, staff and stock.	(267)	(673)	(685)
Shepparton Show	A comprehensive marketing program with the objective	599	839	620
Me	of enticing people to come to Shepparton, utilise the	<u>0</u>	<u>0</u>	<u>0</u>
	city's services, attend an event or festival, dine, stay	599	839	620
	overnight and shop at local businesses.			
SPC Ardmona Kids	Greater Shepparton's Regional Adventure Playground	665	617	473
Town	(including the Connection) - provides an important	<u>(345)</u>	<u>(272)</u>	<u>(342)</u>
	facility for local residents to enhance their health and	320	345	131
	wellbeing and is a key contributor to regional tourism.			
Strategic Asset	Facilitate asset management planning through the	1,207	1,205	1,319
Management	provision of accurate, timely and meaningful asset	<u>(113)</u>	<u>(74)</u>	<u>(96)</u>
	information. This enables the effective management of	1,094	1,131	1,223
	infrastructure based on its condition to support the			
	delivery of services to the community.			
Tourism	Promote Greater Shepparton as a vibrant destination	813	908	1,653
	and maximise visitation to the region, and increase	<u>(39)</u>	<u>(39)</u>	<u>(32)</u>
	length of stay through the development of sustainable	774	870	1,621
	attractions and experiences.			
	length of stay through the development of sustainable			

#### **Major Initiatives**

8) CBD revitalisation

#### **Initiatives**

- 9) Continued implementation of the Greater Shepparton Great Things Happen Here campaign
- 10) Financial contribution to the Museum of Vehicle Evolution (MOVE) Shepparton

# **Service Performance Outcome Indicators**

The following indicator measures achievement of the Economic service objectives. This indicator has been identified by Local Government Victoria as being an optional indicator for 2019/2020.

Service	Indicator	Performance Measure	Computation
Economic Development (Business and Industry Development)	Economic Activity	Change in number of businesses (Percentage change in the number of businesses with an ABN in the municipality).	(Number of businesses with an ABN in the municipality at the end of the financial year less they number of businesses at the start of the financial year / Number of businesses with an ABN in the municipality at the start of the financial year) x 100

# 2.4 Strategic Objective 4: Built

We will provide and maintain urban and rural infrastructure to support the development and liveability of our communities.

# Services

Program	Description of services provided	Actual 2017/18 \$'000	Forecast Actual 2018/19 \$'000	Budget 2019/20 \$'000
Aerodrome	Provide a service to Shepparton and the regional	80		
Management	community with the provision of air ambulance	<u>(70)</u>		
	transport, charter flights, commercial pilot training,	10	(7)	(45)
D 1 . T	recreation flying and onsite aeronautical maintenance.	4.405	1.505	722
Development Team	Works closely with developers and others to facilitate	1,105	1,696	
	land use and development across the municipality	<u>(384)</u>	<u>(490)</u>	
	through the planning permit process.	721	1,206	
Fleet and Stores	Manage Council's plant and fleet to meet current and	2,463		
	future needs in a cost efficient and effective manner. To	<u>(4,322)</u>		
	manage Council's stores, purchasing and material stock.	(1,859)	(1,534)	
Investigation Design		863	1,013	1,112
	budget program.	<u>0</u>	<u>0</u>	
- · ·		863	1,013	
Parking	Carry out regulatory functions governed by several Acts	1,673		•
Enforcement	and regulations and other activities including parking	<u>(2,655)</u>	<u>(2,349)</u>	<u></u>
	enforcement, collection of money from parking meters	(983)	(954)	(1,008)
	and ticket machines, and school crossing supervisions at 23 locations.			
Planning	Provide statutory planning services, development	2,971	3,218	2,714
	facilitation and administration and enforcement of the	(1,230)	(1,328)	<u>(958)</u>
	planning scheme including the assessment and approval	1,742	1,889	1,756
	of development applications.			
Projects	Provide a consolidated unit across the Projects	264	355	319
Administration	department.	<u>0</u>	<u>0</u>	<u>0</u>
		264	355	319
Project	Coordinate the timely delivery of Council's capital	359	1,233	19
Management Office	budget program.	(3,065)	<u>(1,550)</u>	(3,170)
		(2,706)	(318)	(3,151)
Works and Waste	Provide management and administrative support to the	8,204	8,238	8,668
Administration	Department in its endeavours to deliver quality services	<u>(59)</u>	<u>(61)</u>	<u>(54)</u>
	to citizens, and pick up some miscellaneous but	8,144	8,177	
	essential services, where there is no logical fit within			
	other programs.			

# **Major Initiatives**

11) Maude Street Upgrade

#### **Initiatives**

- 12) Princess Park master plan implementation lighting upgrade
- 13) Vibert Reserve mast plan implementation extension and refurbishment works

#### **Service Performance Outcome Indicators**

The following indicators outlines how we intend to measure achievement of the Built service objectives.

Service	Indicator	Performance Measure	Computation
Statutory Planning	Decision making	Council planning decisions upheld at VCAT	(Number of VCAT decisions
		(Percentage of planning application decisions	that upheld Council's
		subject to review by VCAT and that were	decision in relation to a
		upheld in favour of the Council).	planning application /
			Number of decisions in
			relation to planning
			applications subject to
			review by VCAT) x 100.
Roads	Satisfaction	Satisfaction with sealed local roads	Community satisfaction
		(Community satisfaction rating out of 100 with	rating out of 100 with how
		how Council has performed on the condition	Council has performed on the
		of sealed local roads).	condition of sealed local
			roads.



#### 2.5 Strategic Objective 5: Environment

We will continue to value our heritage, open spaces and natural environments, maintaining and enhancing them, and enabling greater access for people to connect with our environment.

#### **Services**

Program	Description of services provided	Actual 2017/18 \$'000	Forecast Actual 2018/19 \$'000	Budget 2019/20 \$'000
Environmental	Facilitate sustainable environment growth and	1,234	1,300	1,299
Management	development within Greater Shepparton.	<u>(280)</u>	<u>(360)</u>	<u>(207)</u>
		954	940	1,092
Waste and Resource	Manage Council's waste services and facilities including	10,081	11,397	12,407
Recovery	landfills, transfer stations, kerbside services and litter	<u>(4,669)</u>	<u>(5,514)</u>	<u>(5,518)</u>
	bins.	5,412	5,884	6,889

# **Major Initiatives**

14) Continuing the 'One Tree Per Child' program

#### **Initiatives**

- 15) Installation of roof top solar panels on Council buildings
- 16) Shepparton Statement Youth Climate Change initiative

#### **Service Performance Outcome Indicators**

The following indicator outlines how we intend to measure achievement of the Environment service objectives.

Service	Indicator	Performance Measure	Computation
Waste Collection (Waste and Resource Recovery)	Waste Diversion	Kerbside collection waste diverted from landfill. (Percentage of garbage, recyclables and green organics collected from kerbside bins that are diverted from landfill).	(Weight of recyclables and green organics collected from kerbside bins / Weight of garbage, recyclables and green organics collected from kerbside bins) x 100

# 2.6 Reconciliation with budgeted operating result

Operating (surplus)/deficit for the year

	Net Cost	Expenditure	(Revenue)
	\$'000	\$'000	\$'000
Leadership and Governance	6,415	17,365	(10,949)
Social	23,722	44,675	(20,953)
Economic	5,665	9,349	(3,684)
Built	6,111	17,660	(11,549)
Environment	7,981	13,706	(5,725)
Total services and initiatives	49,895	102,756	(52,861)
Expenses added in:			
Depreciation	28,271		
Finance costs	155		
Deficit before funding sources	78,321		
Funding sources added in:			
Rates and charges revenue	(70,279)		
Waste charge revenue	(10,157)		
Total funding sources	(80,436)		



(2,115)



# **Comprehensive Income Statement**

For the four years ending 30 June 2023

		Forecast		Strat	egic Resource I	Plan
		Actual	Budget		Projections	
		2018/19	2019/20	2020/21	2021/22	2022/23
	NOTES	\$'000	\$'000	\$'000	\$'000	\$'000
Income						
Rates and charges	4.1.2	77,469	80,436	82,849	85,335	87,895
Statutory fees and fines	4.1.3	2,889	3,200	3,264	3,330	3,396
User fees	4.1.4	18,893	18,524	19,080	19,652	20,242
Grants - operating	4.1.5	18,317	23,717	23,954	24,194	24,436
Grants - capital	4.1.5	9,152	20,430	6,600	15,600	15,600
Contributions - monetary	4.1.6	3,281	4,631	1,000	1,000	1,000
Contributions - non-monetary	4.1.6	13,031	6,412	2,000	2,000	2,000
Net gain/(loss) on disposal of						
property, infrastructure, plant and		(150)	(155)	(147)	(165)	(182)
equipment						
Fair value adjustments for investment		0.0	0	0	0	0
property		0.0	0	0	0	0
Share of net profits/(losses) of		0.0	0	0	0	0
associates and joint ventures		0.0	0	0	0	0
Other income	4.1.7	2,642	2,069	2,111	2,155	2,200
Total income	_	145,523	159,264	140,711	153,101	156,586
						· · · · · · · · · · · · · · · · · · ·
Expenses						
Employee costs	4.1.8	49,337	50,815	51,831	53,386	54,987
Materials and consumables	4.1.9	49,115	45,670	44,970	44,970	44,970
Depreciation and amortisation	4.1.10	26,102	28,271	28,836	29,413	30,001
Bad and doubtful debts		171	216	296	266	292
Borrowing costs	4.1.11	1,002	995	925	947	851
Other expense		699	757	772	788	803
Total expenses	=	126,425	126,725	127,630	129,770	131,905
	-					
Surplus/(deficit) for the year	-	19,098	32,539	13,081	23,330	24,682
Other comprehensive income						
Items that will not be reclassified to						
surplus or deficit in future periods:						
Net asset revaluation increment					_	_
/(decrement)		0	0	11,153	0	0
Share of other comprehensive						
income of associates and joint		0	0	0	0	0
ventures				•	· ·	•
Items that may be reclassified to						
surplus or deficit in future periods		0	0	0	0	0
		ŭ	- J	Ū	· ·	Ü
Total comprehensive result						

**Balance Sheet**For the four years ending 30 June 2023

		Forecast		Strate	gic Resource P	lan
		Actual	Budget		Projections	
		2018/19	2019/20	2020/21	2021/22	2022/23
	NOTES	\$'000	\$'000	\$'000	\$'000	<b>\$</b> ′000
Assets						
Current assets						
Cash and cash equivalents		29,184	8,165	8,485	11,460	13,822
Trade and other receivables		8,976	12,264	11,055	12,103	12,365
Other financial assets		13,600	10,880	3,264	6,528	13,056
Inventories		120	120	120	120	120
Non-current assets classified as held for	sale	248	248	248	248	248
Other assets		1,375	1,375	1,375	1,375	1,375
Total current assets	4.2.3	53,503	33,052	24,547	31,835	40,986
Non-current assets						
Investments in associates and joint vent	ures	1,457	1,457	1,457	1,457	1,457
Property, infrastructure, plant &		1,066,717	1,115,277	1,149,610	1,164,107	1,177,998
equipment		1,000,717	1,113,277	1,1 13,010	1,101,107	1,177,550
Intangible assets		0	0	0	0	0
Total non-current assets		1,068,175	1,116,734	1,151,067	1,165,564	1,179,455
Total assets	4.2.1	1,121,678	1,149,786	1,175,615	1,197,399	1,220,441
Liabilities						
Current liabilities						
Trade and other payables		11,041	7,971	8,020	8,149	8,282
Trust funds and deposits		2,836	2,836	2,836	2,836	2,836
Provisions		9,221	9,221	9,221	9,221	9,221
Interest-bearing loans and borrowings	4.2.5	1,362	1,441	1,675	1,772	1,875
Total current liabilities	4.2.3	24,460	21,469	21,752	21,978	22,214
Non-current liabilities						
Provisions		7,108	7,108	7,108	7,108	7,108
Interest-bearing loans and borrowings	4.2.5	15,706	14,266	15,578	13,806	11,931
Total non-current liabilities		22,814	21,374	22,686	20,914	19,039
Total liabilities	4.2.2	47,274	42,843	44,438	42,892	41,253
Net assets		1,074,404	1,106,943	1,131,177	1,154,507	1,179,188
Facility						
Equity Accumulated surplus		411,518	444,056	457,137	480,467	505,149
Reserves		662,886	662,886	674,039	674,039	674,039
	121			•	•	
Total equity	4.2.4	1,074,404	1,106,943	1,131,177	1,154,507	1,179,188

# **Statement of Changes in Equity**

For the four years ending 30 June 2023

	/	Accumulated	Revaluation	Other
	Total	Surplus	Reserve	Reserves
NOTES	\$'000	\$'000	\$'000	\$'000
2019				
Balance at beginning of the financial year	1,055,306	392,420	662,886	0
Surplus/(deficit) for the year	19,098	19,098	0	0
Net asset revaluation increment/(decrement)	0	0	0	0
Transfer to other reserves	0	0	0	0
Transfer from other reserves	0	0	0	0
Balance at end of the financial year	1,074,404	411,518	662,886	0
2020	1 074 404	444 540	662.006	
Balance at beginning of the financial year	1,074,404	411,518	662,886	0
Surplus/(deficit) for the year	32,539	32,539	0	0
Net asset revaluation increment/(decrement)  Transfer to other reserves	0	0	0	0
Transfer from other reserves	0	0	0	0
Balance at end of the financial year	<b>1,106,943</b>	444,056	662,886	<u>0</u>
balance at end of the infancial year	1,100,343	444,030	002,880	<u> </u>
2021				
Balance at beginning of the financial year	1,106,943	444,056	662,886	0
Surplus/(deficit) for the year	13,081	13,081	002,000	0
Net asset revaluation increment/(decrement)	11,153	0	11,153	0
Transfer to other reserves	0	0	0	0
Transfer from other reserves	0	0	0	o o
Balance at end of the financial year	1,131,177	457,137	674,039	0
			•	
2022				
Balance at beginning of the financial year	1,131,177	457,137	674,039	0
Surplus/(deficit) for the year	23,330	23,330	0	0
Net asset revaluation increment/(decrement)	0	0	0	0
Transfer to other reserves	0	0	0	0
Transfer from other reserves	0	0	0	0
Balance at end of the financial year	1,154,507	480,467	674,039	0
2023			c= 4 000	
Balance at beginning of the financial year	1,154,507	480,467	674,039	0
Surplus/(deficit) for the year	24,682	24,682	0	0
Net asset revaluation increment/(decrement)	0	0	0	0
Transfer to other reserves	0	0	0	0
Transfer from other reserves	1 170 188	0	674.020	0
Balance at end of the financial year	1,179,188	505,149	674,039	0

		Forecast		Strate	egic Resource P	lan
		Actual	Budget		Projections	
		2018/19	2019/20	2020/21	2021/22	2022/23
	NOTES	\$'000	\$'000	\$'000	\$'000	\$'000
		Inflows	Inflows	Inflows	Inflows	Inflows
		(Outflows)	(Outflows)	(Outflows)	(Outflows)	(Outflows)
Cash flows from operating activities						
Rates and charges		77,469	78,585	83,397	84,589	87,579
Statutory fees and fines		2,889	3,127	3,286	3,301	3,384
User fees		18,893	18,098	19,206	19,481	20,169
Grants - operating		18,317	23,171	24,113	23,982	24,348
Grants - capital		9,152	19,960	6,644	15,464	15,544
Contributions - monetary		3,281	4,631	1,000	1,000	1,000
Interest received		1,200	750	758	765	773
Other receipts		1,442	1,181	1,369	1,369	1,418
Employee costs		(49,337)	(52,419)	(51,805)	(53,316)	(54,915)
Materials and services		(49,285)	(46,390)	(44,947)	(44,911)	(44,911)
Other payments		(699)	(1,503)	(772)	(787)	(802)
Net cash provided by/(used in)	4.3.1	33,320	49,191	42,248	50,936	53,587
operating activities		00,010	.5,252	,	30,300	
Cash flows from investing activities						
cash nows from investing activities						
Payments for property,						
infrastructure, plant and equipment		(43,766)	(71,075)	(50,590)	(42,500)	(42,500)
Proceeds from sale of property,						
infrastructure, plant and equipment		390	401	425	425	426
Proceeds from investments		17,900	2,720	7,616	(3,264)	(6,528)
Net cash provided by/ (used in)	4.3.2			•		
investing activities	4.5.2	(25,476)	(67,954)	(42,549)	(45,339)	(48,602)
Cash flows from financing activities						
Finance costs		(1,002)	(995)	(925)	(947)	(851)
Proceeds from borrowings		0	0	3,000	0	0
Repayment of borrowings		(1,367)	(1,361)	(1,453)	(1,675)	(1,772)
Net cash provided by/(used in)	4.3.3	(2,369)	(2,356)	621	(2,621)	(2,623)
financing activities		. , ,	,,,,,,,,,,,,,,,,,,,,,,,,,,,,,,,,,,,,,,,			
Net increase/(decrease) in cash & cash equivalents		5,475	(21,119)	321	2,975	2,362
Cash and cash equivalents at the beginning of the financial year		23,810	29,284	8,165	8,485	11,460
Cash and cash equivalents at the end of the financial year	4.3.4	29,284	8,165	8,485	11,460	13,822

# **Statement of Capital Works**

For the four years ending 30 June 2023

		Forecast		Strat	egic Resource I	Plan
		Actual	Budget		Projections	
		2018/19	2019/20	2020/21	2021/22	2022/23
	NOTES	\$'000	\$'000	\$'000	\$'000	\$'000
Property						
Land		463	0	751	0	804
Land improvements		880	401	0	0	0
Buildings		7,579	30,433	14,604	9,689	5,617
Total property		8,922	30,834	15,355	9,689	6,421
Plant and equipment						
Plant, machinery and equipment		2,946	2,249	1,143	1,110	1,452
Fixtures, fittings and furniture		357	397	194	72	68
Computers and telecommunications		1,457	2,088	104	0	0
Total plant and equipment		4,761	4,734	1,441	1,182	1,520
Infrastructure						
Roads		13,289	19,582	13,007	9,258	11,259
Bridges		750	972	167	171	162
Footpaths and cycleways		902	3,132	4,022	482	771
Drainage		338	3,238	2,384	1,184	799
Recreational, leisure and community facilities		2,190	4,392	6,660	17,934	14,860
Waste management		9,616	500	2,752	43	4,182
Parks, open space and streetscapes		1,721	1,362	3,014	851	912
Aerodromes		33	369	0	0	0
Off street car parks	1	65	390	0	0	0
Other infrastructure		280	470	788	706	614
Total infrastructure		29,184	34,408	32,794	30,629	33,559
Project management office		1,000	1,100	1,000	1,000	1,000
Total capital works expenditure	4.5	43,866	71,075	50,590	42,500	42,500
Represented by:						
New asset expenditure		9,128.469	32,793	21,913	4,981	4,926
Asset renewal expenditure		27,763.994	18,708	14,794	12,080	18,298
Asset upgrade expenditure		5,503.816	12,780	12,921	22,151	19,001
Asset expansion expenditure		1,469.945	6,794	962	3,288	275
Total capital works expenditure	4.5	43,866	71,075	50,590	42,500	42,500
Funding sources represented by:						
Grants		9,152	20,430	6,644	15,464	15,544
Contributions		1,558	3,581	1,000	1,000	1,000
Council cash		33,156	47,064	39,946	26,036	25,956
Borrowings		0	0	3,000	0	0
Total capital works funding	4.5	43,866	71,075	50,590	42,500	42,500

#### **Statement of Human Resources**

For the four years ending 30 June 2023

	Forecast			Strategic Resource Plan				
		Actual	Budget		Projections			
		2018/19	2019/20	2020/21	2021/22	2022/23		
	NOTES	\$'000	\$'000	\$'000	\$'000	\$'000		
Staff expenditure								
Employee costs - operating		49,337	50,815	51,831	53,386	54,987		
Employee costs - capital		1629	1,497	1,555	1,602	1,650		
Total staff expenditure	_	50,966	52,312	53,386	54,988	56,637		
	-							
Staff numbers		FTE	FTE	FTE	FTE	FTE		
Employees	_	583.9	578.7	581.6	584.5	587.4		
Total staff numbers	_	583.9	578.7	581.6	584.5	587.4		

The 2018/2019 staff numbers reflect the 2018/2019 Adopted Budget. The 2019/2020 budget was prepared on the assumption that Council has full complement of staff to the approved FTE levels. To allow for natural staff turnover, total salary and related expenses were decreased by 2 per cent across the Council to recognise the possible savings from staff vacancies during the year.

A summary of human resources expenditure categorised according to the organisational structure of Council is included below:

		Permanent		
	2019/20	Full Time	Part Time	
Department	\$'000	\$'000	\$'000	
Community	15,549	7,669	7,880	
Corporate Services	10,639	9,431	1,208	
Infrastructure	13,699	13,527	172	
Sustainable Development	6,598	5,455	1,143	
Total permanent staff expenditure	46,484	36,081	10,403	
Casuals, temporary and other expenditure	4,331			
Capitalised labour costs	1,497			
Total expenditure	52,312			

A summary of the number of full time equivalent (FTE) Council staff in relation to the above expenditure is included below:

	Permanent		
	2019/20	Full Time	Part Time
Department	FTE	FTE	FTE
Community	180.5	83.0	97.5
Corporate Services	111.3	97.0	14.3
Infrastructure	163.2	161.0	2.2
Sustainable Development	66.5	54.0	12.5
Total	521.5	395.0	126.5
Casuals, temporary and other expenditure	42.4		
Capitalised labour costs	14.8		
Total staff	578.7		



# **4.1 Comprehensive Income Statement**

# 4.1.1 Adjusted underlying surplus - Greater Shepparton calculation (\$6.76 million increase)

	Forecast Actual 2018/19 \$'000	Budget 2019/2020 \$'000	Variance (Fav)/Unfav \$'000	Variance (Fav)/Unfav %
Total income	145,523	159,264	(13,740)	(9%)
Total expense	(126,425)	(126,725)	300	0%
Surplus (deficit) for the year	19,098	32,539	(13,441)	(70%)
Grants - Capital	(9,152)	(20,430)	11,278	123%
Contributions - Capital	(1,558)	(3,581)	2,023	130%
Capital contributions - Non-Monetary	(13,031)	(6,412)	(6,619)	(51%)
Net gain/(loss) on disposal of property, infrastructure, plant and equipment	150	155	(5)	(4%)
Operating surplus (deficit)	(4,494)	2,270	(6,764)	(151%)

The adjusted underlying result is the net surplus or deficit for the year adjusted for capital grants, capital contributions, non-monetary asset contributions, and the net gain/loss on disposal of assets. It is a measure of financial sustainability and Council's ability to achieve its service delivery objectives as it is not impacted by capital income items which can often mask the operating result. The adjusted underlying result for the 2019/2020 year is a surplus of \$2.27 million which is a increase of \$6.76 million from the 2018/2019 year.



#### 4.1.2 Rates and Charges (\$2.97 million increase)

Rates and charges are required by the Act and the Regulations to be disclosed in Council's annual budget.

In developing the Strategic Resource Plan, rates and charges were identified as an important source of revenue. Planning for future rate increases has therefore been an important component of the Strategic Resource Planning process. The Fair Go Rates System (FGRS) sets out the maximum amount councils may increase rates in a year. For 2019/2020 the FGRS cap has been set at 2.5%. The cap applies to both general rates and municipal charges and is calculated on the basis of council's average rates and charges.

The level of required rates and charges has been considered in this context, with reference to Council's other sources of income and the planned expenditure on services and works to be undertaken for the community.

To achieve these objectives while maintaining service levels and a strong capital expenditure program, the average general rate and the municipal charge will increase by 2.5% in line with the rate cap.

This will raise total rates and charges for 2019/2020 of \$79.47 million, excluding supplementary rates and interest.

# 4.1.2(a) The reconciliation of the total rates and charges to the Comprehensive Income Statement is as follows:

	2018/19 \$'000	2019/20 \$'000	Variance \$'000	Variance %
General rates*	(60,840)	(63,437)	(2,597)	(4%)
Municipal charge*	(5,908)	(5,977)	(69)	(1%)
Waste management charge	(9,760)	(10,058)	(298)	(3%)
Supplementary rates and rate adjustments	(781)	(784)	(3)	(0%)
Interest on rates and charges	(180)	(180)	0	0%
Total rates and charges	(77,469)	(80,436)	2,967	(4%)

<sup>\*</sup>These items are subject to the rate cap established under the FGRS

# 4.1.2(b) The rate in the dollar to be levied as general rates under section 158 of the Act for each type or class of land compared with the previous financial year

Type or class of land	2018/19	2019/20	Variance
Type of class of failu	cents/\$CIV	cents/\$CIV	%
General Land	0.00515660	0.00507184	(1.64%)
Farm Land	0.00464094	0.00456465	(1.64%)
Commercial/Industrial Land	0.01057103	0.01039726	(1.64%)
Cultural and Recreational Land	0.00376432	0.00370244	(1.64%)

# 4.1.2(c) The estimated total amount to be raised by general rates in relation to each type or class of land, and the estimated total amount to be raised by general rates, compared with the previous financial year

Type or class of land	2018/19	2019/20	Variance	Variance
Type of class of failu	<b>\$^</b>	\$	\$	%
General Land	36,194,283	36,827,944	633,661	1.75%
Farm Land	7,665,840	7,679,886	14,046	0.18%
Commercial/Industrial Land	17,864,227	18,875,952	1,011,725	5.66%
Cultural and Recreational Land	53,058	53,608	550	1.04%
Total amount to be raised by general rates	61,777,408	63,437,390	1,659,982	2.69%

^It should be noted that the rates and charges for 2018/2019 have been adjusted for supplementary rates received during the 2018/2019 financial year on a full year rate or annualised basis. Whilst properties subjected to supplementary rates have received pro-rata rate accounts, the above rate figures are based on the income that would have been received if the accounts were for a full twelve month period.

# 4.1.2(d) The number of assessments in relation to each type or class of land, and the total number of assessments, compared with the previous financial year

Type or class of land	2018/19	2019/20	Variance	Variance
Type of class of faild	Number	Number	Number	%
General Land	25,387	25,797	410	1.61%
Farm Land	2,925	2,929	4	0.14%
Commercial/Industrial Land	2,474	2,477	3	0.12%
Cultural and Recreational Land	7	7	0	0.00%
Total number of assessments	30,793	31,210	417	1.35%

# 4.1.2(e) The basis of valuation to be used is the Capital Improved Value (CIV)

# 4.1.2(f) The estimated total value of each type or class of land, and the estimated total value of land, compared with the previous financial year

Type or close of land	2018/19	2019/20	Variance	Variance
Type or class of land	\$	\$	\$	%
General Land	6,887,731,800	7,261,264,200	373,532,400	5.42%
Farm Land	1,645,751,000	1,682,469,000	36,718,000	2.23%
Commercial/Industrial Land	1,675,147,000	1,815,473,000	140,326,000	8.38%
Cultural and Recreational Land	14,095,000	14,479,000	384,000	2.72%
Total value of land	10,222,724,800	10,773,685,200	550,960,400	5.39%

Independent valuations as at 1 January 2019 will be used for the 2019/2020 rating year.

It should be noted that the valuation data has not been certified by the Victorian Valuer-General and is subject to change until certification has been provided.

# 4.1.2(g) The municipal charge under Section 159 of the Act compared with the previous financial year

Turns of Chause	Per Rateable Property	Per Rateable Property		
Type of Charge	2018/19	2019/20	Variance	Variance
	\$	\$	\$	%
Municipal	195	195	0	0.00%

#### 4.1.2(h) The estimated total amount to be raised by municipal charges compared with the previous financial year

Type of Charge	2018/19	2019/20	Variance	Variance
Type of Charge	\$	\$	\$	%
Municipal	5,976,945	5,976,945	0	0.00%

# **4.1.2(i)** The rate or unit amount to be levied for each type of service rate or charge under Section 162 of the Act compared with the previous financial year

Type of Charge	Per Rateable Property 2018/19 \$	Per Rateable Property 2019/20 \$	Variance \$	Variance %
80L Waste / Recyclables Service Charge	183	186	3	1.64%
120L Waste / Recyclables Service Charge	244	249	5	2.05%
240L Waste / Recyclables Service Charge	409	417	8	1.96%
120L or 240L Green Organic Waste Service Charge	83	84	1	1.20%
120L or 240L Recyclables Only Service Charge	83	84	1	1.20%
Total	1,002	1,020	18	1.80%

# 4.1.2(j) The estimated total amount to be raised by each type of service rate or charge, and the estimated total amount to be raised by service rates and charges, compared with the previous financial year

Type of Charge	2018/19	2019/20	Variance	Variance
Type of Charge	\$	\$	\$	%
80L Waste / Recyclables Service Charge	1,972,795	2,005,136	32,341	1.64%
120L Waste / Recyclables Service Charge	2,048,600	2,090,579	41,979	2.05%
240L Waste / Recyclables Service Charge	3,914,130	3,990,690	76,560	1.96%
120L or 240L Green Organic Waste Service Charge	1,912,444	1,935,486	23,042	1.20%
120L or 240L Recyclables Only Service Charge	35,516	35,944	428	1.21%
Total	9,883,485	10,057,835	174,350	1.76%

#### 4.1.2(k) The estimated total amount to be raised by all rates and charges compared with the previous financial year

	2018/19	2019/20	Variance	Variance
	\$	\$	\$	%
General rates	61,777,408	63,437,390	1,659,982	2.69%
Municipal charge	5,976,945	5,976,945	0	0.00%
Sub Total General Rates	67,754,353	69,414,335	1,659,982	2.45%
Kerbside collection and recycling	9,883,485	10,057,835	174,350	1.76%
Sub Total Rates and charges	77,637,838	79,472,170	1,834,332	2.36%
Supplementary Rates (estimated)		783,935	783,935	100.00%
Interest	180,000	180,000	0	0.00%
Rates and charges	77,817,838	80,436,105	2,618,267	3.36%

^It should be noted that the rates and charges for 2018/2019 have been adjusted for supplementary rates received during the 2018/2019 financial year on a full year rate or annualised basis. Whilst properties subjected to supplementary rates have received pro-rata rate accounts, the above rate figures are based on the income that would have been received if the accounts were for a full twelve month period.

#### 4.1.2(I) Fair Go Rates System Compliance

Greater Shepparton City Council is fully compliant with the State Government's Fair Go Rates System.

	2018/19		2019/20
Total Rates	\$ 65,339,702	\$6	57,754,353
Number of rateable properties	30,534		31,210
Base Average Rates	\$ 1,240	\$	2,171
Maximum Rate Increase (set by the State Government)	2.25%		2.50%
Capped Average Rate	\$ 2,188	\$	2,225
Maximum General Rates and Municipal Charges Revenue	\$ 2,188	\$	2,225
Budgeted General Rates and Municipal Charges Revenue	\$ 2,188	\$	2,225

#### 4.1.2(m) Any significant changes that may affect the estimated amounts to be raised by rates and charges

There are no known significant changes which may affect the estimated amounts to be raised by rates and charges. However, the total amount to be raised by rates and charges may be affected by:

- The making of supplementary valuations (2019/20: estimated \$783,935 and 2018/19: estimated \$781,000)
- The variation of returned levels of value (e.g. valuation appeals)
- · Changes of use of land such that rateable land becomes non-rateable land and vice versa
- · Changes of use of land such that residential land becomes business land and vice versa.

#### 4.1.2(n) Differential rates

Refer to Appendix B for differential rates definitions

#### Rates to be levied

A general rate of 0.507184% (0.00507184 cents in the dollar of CIV) for all rateable General Land
A general rate of 0.456465% (0.00456465 cents in the dollar of CIV) for all rateable Farm Land
A general rate of 1.039726% (0.01039726 cents in the dollar of CIV) for all rateable Commercial/Industrial Land
A general rate of 1.039726% (0.01039726 cents in the dollar of CIV) for all rateable Cultural and Recreational Land

#### 4.1.3 Statutory fees and fines (\$0.31 million increase)

	Forecast Actual 2018/19 \$'000	Budget 2019/20 \$'000	Variance (Fav)/Unfav \$'000	Variance (Fav)/Unfav %
Infringements and costs	1,012	1,234	(222)	(22%)
Permits	1,236	1,369	(134)	(11%)
Other	3	7	(3)	(91%)
Town planning fees	570	525	45	8%
Land Information Certificates	67	65	2	3%
Total statutory fees and fines	2,889	3,200	(311)	(11%)

Statutory fees and fines relate mainly to fees and fines levied in accordance with legislation and include animal registrations, *Public Health and Wellbeing Act 2008* registrations and parking fines. Increases in statutory fees are made in accordance with legislative requirements.

Statutory fees are projected to increase by 10.8 per cent or \$0.31 million compared to 2018/2019.

The increase in Infringements and Costs relates to an increase in parking infringements; the increase in Permits relates to the increase in fees and charges in Environmental Health as well as an increase in Planning and Building permit income; and the decrease in Town Planning Fees is related to planning permits.

A detailed listing of statutory fees is included in Appendix A.



#### 4.1.4 User fees (\$0.37 million decrease)

	Forecast Actual	Budget	Variance	Variance
	2018/19	2019/20	(Fav)/Unfav	(Fav)/Unfav
	\$'000	\$'000	\$'000	%
Children's services	1,831	2,202	(371)	(20%)
Arts and culture	121	296	(176)	(145%)
Waste management	5,299	5,409	(110)	(2%)
Aquatic facilities	3,328	3,348	(19)	(1%)
Other	1,586	1,257	328	21%
Financial services	350	117	233	67%
Saleyards	1,697	1,547	150	9%
Aged and disability services	718	599	119	17%
Tourism	997	883	114	11%
Recreational facilities	1,040	964	76	7%
Merchandise sales	155	140	15	10%
Development facilities	553	545	8	1%
Parking	1,199	1,199	0	0%
Environmental health	19	18	0	2%
Total user fees	18,893	18,524	369	2%

User Fees relate mainly to the recovery of service delivery costs through the charging of fees to users of Council's services. These include the use of leisure, entertainment and other community facilities and the provision of community services such as family day care and home help services. In setting the budget, the key principle for determining the level of user charges has been to ensure market comparability and benchmarking against like businesses.

User Fees are projected to decrease by 2 per cent or \$0.37 million compared to 2018/2019.

The increase in Children Services relates to an increase in full fee paying families at early childhood education centres; the increase in Arts and Culture relates to an increase in utilisation of Eastbank and Westside performing arts centres based on the 2019/2020 performance program; and the increase in Waste Management is due to an increase in fees and charges for the three resource recovery centres. The decrease in Other relates to Pine Lodge Cemetery and Kialla West Cemetery trusts not being managed by Council in 2019/2020.

A detailed listing of fees and charges in included in Appendix A.

## 4.1.5 Grants (\$16.68 million increase)

Actual   2019/19   2019/20   (Fav)/Unfav   (Fav)/Unfav		Forecast			
Canta were received in respect of the following:		Actual	Budget	Variance	Variance
Symmary of grants		2018/19		(Fav)/Unfav	(Fav)/Unfav
Summary of grants		\$'000	\$'000	\$'000	
Commonwealth funded grants         13,161         34,160         (20,999)         (160%)           State funded grants         14,171         9,954         4,218         30%           Total grants received         27,333         44,114         (16,781)         (61%)           Recurrent - Commonwealth Government         8         8         4,719         9650         (4,931)         (10,4%)           Federal Financial Assistance Grants - General         4,719         9650         (4,931)         (10,4%)           Federal Financial Assistance Grants - General         4,719         3050         (6)         (0%)           Early Childhood Education         3,057         3050         (6)         (0%)           Environmental Health         7         7         (0)         (2%)           Neighbourhood Management         24         24         0         0%           Recurrent - State Government         8         20         0         0         0           Business Centre         0         33         (33)         (100%)           Commonwealth Home Support Program         605         667         (63)         (10%)           DHHS Under 65         705         0         705         100%	Grants were received in respect of the following:				
State funded grants   14,171   9,954   4,218   30%   10	Summary of grants				
Total grants received   10   10   10   10   10   10   10   1	Commonwealth funded grants	13,161	34,160	(20,999)	(160%)
Commonwealth Soverment	State funded grants	14,171	9,954	4,218	30%
Recurrent - Commonwealth Government         Federal Financial Assistance Grants - General         4,719         9650         (4,931)         (104%)           Federal Financial Assistance Grants - Roads         1,550         3170         (1,620)         (104%)           Commonwealth Home Support Program         2,240         2246         (6)         (0%)           Enrivronmental Health         7         7         (0)         (2%)           Neighbourhood Management         24         24         0         0%           Senior Citizens Centres         9         0         9         100%           Recurrent - State Government         8         665         667         (63)         (10%)           DHHS Under 65         705         0         705         100%           DHHS Under 65         705         0         705         100%           DHHS Under 65         705         0         705         100%           Early Childhood Education         2,806         2872         (66)         (2%)           Early Childhood Education         120         20         0         0           Environmental Operations         100         0         10%         10%           Environmental Mealth         9	Total grants received	27,333	44,114	(16,781)	(61%)
Federal Financial Assistance Grants - General         4,719         9650         (4,931)         (104%)           Federal Financial Assistance Grants - Roads         1,550         3170         (1,620)         (104%)           Commonwealth Home Support Program         2,240         2246         (6)         (0%)           Early Childhood Education         3,057         3050         6         0%           Environmental Health         7         7         (0)         (2%)           Neighbourhood Management         24         24         0         0%           Senior Citizens Centres         9         0         9         100%           Recurent - State Government         8         667         (63         (10%)           DHHS Under 65         705         0         705         100%           Commonwealth Home Support Program         605         667         (63         (10%)           DHHS Under 65         705         0         705         100%           Early Childhood Education         2,806         2872         (66)         (2%)           Early Childhood Education         64         70         (6         (10%)           Environmental Health         94         70         (6	(a) Operating Grants				
Federal Financial Assistance Grants - Roads	Recurrent - Commonwealth Government				
Commonwealth Home Support Program         2,240         2246         (6)         (0%)           Early Childhood Education         3,057         3050         6         0%           Environmental Health         7         7         (0)         (2%)           Neighbourhood Management         24         24         0         0%           Senior Citizens Centres         9         0         9         100%           Recurrent - State Government         8         667         (63)         (10%)           Business Centre         0         33         (33)         (10%)           Commonwealth Home Support Program         605         667         (63)         (10%)           DHSUnder 65         705         0         705         100%           DHSUnder 65         705         0         705         100%           Early Childhood Education         2,806         2872         (66)         (2%)           Early Childhood Education         2,806         2872         (66)         (2%)           Emergency Management         120         120         0         0         0%           Environmental Health         64         70         (6)         (10%)         10%	Federal Financial Assistance Grants - General	4,719	9650	(4,931)	(104%)
Early Childhood Education         3,057         3050         6         0%           Environmental Health         7         7         (0)         (2%)           Neighbourhood Management         24         24         24         0         0%           Senior Citizens Centres         9         0         9         100%           Recurrent - State Government         8         3         (33)         (100%)           Commonwealth Home Support Program         605         667         (63)         (10%)           DHHS Under 65         705         0         705         100%           Disability & Positive Ageing Support         72         3         70         96%           Early Childhood Education         2,806         2872         (66)         (2%)           Emergency Management         120         120         0         0%           Environmental Health         64         70         (6)         (10%)           Environmental Operations         100         0         100         100           Events         100         0         100         (1%)           Maternal and Child Health         936         936         (0)         (%)           Sep	Federal Financial Assistance Grants - Roads	1,550	3170	(1,620)	(104%)
Environmental Health         7         7         (0)         (2%)           Neighbourhood Management         24         24         0         0%           Senior Citizens Centres         9         0         9         100%           Recurrent - State Government         8         3         (33)         (100%)           Disability & Positive Ageing Support         705         0         705         100%           Disability & Positive Ageing Support         72         3         70         96%           Early Childhood Education         2,806         2872         (66)         (2%)           Emergency Management         120         120         0         0%           Environmental Health         64         70         (6)         10%           Environmental Operations         100         0         100         10%           Events         3         3         (0)         (1%)           Neighbourhood Management         20         0         20         100%           Parking Enforcement         150         150         0         0%           Senior Citizens Centres         30         38         8         25%           Shepparton Art Museum Operations </td <td>Commonwealth Home Support Program</td> <td>2,240</td> <td>2246</td> <td>(6)</td> <td>(0%)</td>	Commonwealth Home Support Program	2,240	2246	(6)	(0%)
Neighbourhood Management         24         24         20         0 %           Senior Citizens Centres         9         0         9         100%           Recurrent - State Government         8         100%           Business Centre         0         33         (33)         (100%)           Commonwealth Home Support Program         605         667         (63)         (10%)           DHS Under 65         705         0         705         100%           Disability & Positive Ageing Support         72         3         70         96%           Early Childhood Education         2,806         2872         (66)         (2%)           Emergency Management         120         120         0         0%           Environmental Health         64         70         (6)         (10%)           Environmental Operations         100         0         100         100           Events         3         3         3         (0)         (1%)           Maternal and Child Health         936         936         936         (0)         (0%)           Parking Enforcement         150         150         0         0         0           Senior Citizens Ce	Early Childhood Education	3,057	3050	6	0%
Senior Citizens Centres         9         0         9         100%           Recurrent - State Government         0         33         (33)         (100%)           Commonwealth Home Support Program         605         667         (63)         (10%)           DHHS Under 65         705         0         705         100%           Disability & Positive Ageing Support         72         3         70         96%           Early Childhood Education         2,806         2872         (66)         (2%)           Emergency Management         120         120         0         0%           Environmental Health         64         70         (66)         (10%)           Environmental Operations         100         0         100         100%           Events         3         33         (0)         (1%)           Maternal and Child Health         936         936         (0)         (0%           Neighbourhood Management         20         0         20         100%           Parking Enforcement         150         150         0         0           Senior Citizens Centres         30         38         (8)         (25%)           Shepparton Art Museum O	Environmental Health	7	7	(0)	(2%)
Recurrent - State Government         Business Centre         0         33         (33)         (100%)           Commonwealth Home Support Program         605         667         (63)         (10%)           DHHS Under 65         705         0         705         100%           Disability & Positive Ageing Support         72         3         70         96%           Early Childhood Education         2,806         2872         (66)         (2%)           Emergency Management         120         120         0         0%           Environmental Health         100         0         100         100         100%           Environmental Operations         100         0         100         100% <td>Neighbourhood Management</td> <td>24</td> <td>24</td> <td>0</td> <td>0%</td>	Neighbourhood Management	24	24	0	0%
Business Centre         0         33         (33)         (100%)           Commonwealth Home Support Program         605         667         (63)         (10%)           DHHS Under 65         705         0         705         100%           Disability & Positive Ageing Support         72         3         70         96%           Early Childhood Education         2,806         2872         (66)         (2%)           Emergency Management         120         120         0         0%           Environmental Health         64         70         (6)         (10%)           Environmental Operations         100         0         100         100%           Events         3         3         (0)         (1%)           Maternal and Child Health         936         936         (0)         (0%)           Neighbourhood Management         20         0         20         100%           Parking Enforcement         150         150         0         0%           Senior Citizens Centres         30         38         8         0         0           Shepparton Art Museum Operations         120         0         0         0         0         0	Senior Citizens Centres	9	0	9	100%
Commonwealth Home Support Program         605         667         (63)         (10%)           DHS Under 65         705         0         705         100%           Disability & Positive Ageing Support         72         3         70         96%           Early Childhood Education         2,806         2872         (66)         (2%)           Emergency Management         120         100         0         0%           Environmental Health         64         70         (6)         (10%)           Environmental Operations         100         0         100         100%           Events         3         3         (0)         (1%)           Maternal and Child Health         936         936         (0)         (0%)           Neighbourhood Management         20         0         20         100%           Parking Enforcement         150         150         0         0%           Senior Citizens Centres         30         38         (8)         (25%)           Shepparton Art Museum Operations         120         100         0         0%           Youth         8         8         8         0         0         0           Total r	Recurrent - State Government				
DHHS Under 65         705         0         705         100%           Disability & Positive Ageing Support         72         3         70         96%           Early Childhood Education         2,806         2872         (66)         (2%)           Emergency Management         120         120         120         0         0%           Environmental Health         64         70         (6)         (10%)           Environmental Operations         100         0         100         100%           Events         3         3         (0)         (1%)           Maternal and Child Health         936         936         (0)         (0%)           Neighbourhood Management         20         0         20         100%           Parking Enforcement         150         150         0         0%           Senior Citizens Centres         30         38         (8)         (25%)           Shepparton Art Museum Operations         120         120         0         0%           Youth         88         88         8         0         0         0%           Youth         8         8         0         0         10         0         0	Business Centre	0	33	(33)	(100%)
Disability & Positive Ageing Support         72         3         70         96%           Early Childhood Education         2,806         2872         (66)         (2%)           Emergency Management         120         120         0         0%           Environmental Health         64         70         (6)         (10%)           Environmental Operations         100         0         100         100%           Events         3         3         (0)         (1%)           Maternal and Child Health         936         936         (0)         (0%)           Neighbourhood Management         20         0         20         100%           Parking Enforcement         150         150         0         0%           Senior Citizens Centres         30         38         (8)         (25%)           Shepparton Art Museum Operations         120         120         0         0%           Youth         88         8         8         0         0%           Youth Auseum Operations         120         120         0         0%           Youth Auseum Operations         120         10         0         0         0           Saleyards Oper	Commonwealth Home Support Program	605	667	(63)	(10%)
Early Childhood Education         2,806         2872         (66)         (2%)           Emergency Management         120         120         0         0%           Environmental Health         64         70         (6)         (10%)           Environmental Operations         100         0         100         100           Events         3         3         (0)         (1%)           Maternal and Child Health         936         936         (0)         (0%)           Neighbourhood Management         20         0         20         100%           Parking Enforcement         150         150         0         0%           Senior Citizens Centres         30         38         (8)         (25%)           Shepparton Art Museum Operations         120         120         0         0%           Youth         88         88         8         0         0%           Youth         9         17,4	DHHS Under 65	705	0	705	100%
Emergency Management         120         120         0         0%           Environmental Health         64         70         (6)         (10%)           Environmental Operations         100         0         100         100%           Events         3         3         (0)         (1%)           Maternal and Child Health         936         936         (0)         (0%)           Meighbourhood Management         20         0         20         100%           Parking Enforcement         150         150         0         0%           Senior Citizens Centres         30         38         (8)         (25%)           Shepparton Art Museum Operations         120         120         0         0%           Youth         88         88         8         0         0%           Youth         88         88         0         0%           Youth         88         88         0         0%           Youth         88         88         0         0%           Total recurrent grants         17,423         23,246         (5,823)         (33%)           Non-recurrent - Commonwealth Government         25         0         25	Disability & Positive Ageing Support	72	3	70	96%
Environmental Health         64         70         (6)         (10%)           Environmental Operations         100         0         100         100%           Events         3         3         (0)         (1%)           Maternal and Child Health         936         936         (0)         (0%)           Neighbourhood Management         20         0         20         100%           Parking Enforcement         150         150         0         0%           Senior Citizens Centres         30         38         (8)         (25%)           Shepparton Art Museum Operations         120         120         0         0%           Youth         88         88         8         0         0%           Total recurrent grants         17,423         23,246         (5,823)         (33%)           Non-recurrent - Commonwealth Government         25         0         25         100%           Environmental Operatio	Early Childhood Education	2,806	2872	(66)	(2%)
Environmental Operations	Emergency Management	120	120	0	0%
Events         3         3         (0)         (1%)           Maternal and Child Health         936         936         (0)         (0%)           Neighbourhood Management         20         0         20         100%           Parking Enforcement         150         150         0         0%           Senior Citizens Centres         30         38         (8)         (25%)           Shepparton Art Museum Operations         120         120         0         0%           Youth         88         88         0         0%           Youth         88         88         0         0%           Total recurrent grants         17,423         23,246         (5,823)         333%)           Non-recurrent - Commonwealth Government         0         0         10         100%           Early Childhood Education         10         0         1         100%           Saleyards         94         0         94         100%           Works Administration         8         0         8         100%           Non-recurrent - State Government         8         0         15         (15)         (100%)           Euslises Centre         0	Environmental Health	64	70	(6)	(10%)
Maternal and Child Health         936         936         (0)         (0%)           Neighbourhood Management         20         0         20         100%           Parking Enforcement         150         150         0         0%           Senior Citizens Centres         30         38         (8)         (25%)           Shepparton Art Museum Operations         120         120         0         0%           Youth         88         88         0         0%           Non-recurrent grants         17,423         23,246         (5,823)         (33%)           Non-recurrent - Commonwealth Government         25         0         25         100%           Environmental Operations         25         0         25         100%           Saleyards         94         0         94         100%           Works Administration         8         0         8         100%	Environmental Operations	100	0	100	100%
Neighbourhood Management         20         0         20         100%           Parking Enforcement         150         150         0         0%           Senior Citizens Centres         30         38         (8)         (25%)           Shepparton Art Museum Operations         120         120         0         0%           Youth         88         88         0         0%           Particular Current Franks         17,423         23,246         (5,823)         (33%)           Environmental Operations         25         0         25         100%           Saleyards         94         0         9         100%           Works Administration         8         0         8         100%           Non-recurrent - State Government         8         0         15         (15)         (100%)	Events	3	3	(0)	(1%)
Parking Enforcement         150         150         0         0%           Senior Citizens Centres         30         38         (8)         (25%)           Shepparton Art Museum Operations         120         120         0         0%           Youth         88         88         0         0%           Youth         88         88         0         0%           Total recurrent grants         17,423         23,246         (5,823)         (33%)           Non-recurrent - Commonwealth Government         10         0         10         100%           Early Childhood Education         10         0         10         100%           Environmental Operations         25         0         25         100%           Works Administration         8         0         8         100%           Non-recurrent - State Government         8         0         8         100%           Rusiness Centre         0         15         (15)         (100%)           Community Strengthening         26         1         25         98%           Early Childhood Education         25         0         25         100%           Environmental Operations         120 <td>Maternal and Child Health</td> <td>936</td> <td>936</td> <td>(0)</td> <td>(0%)</td>	Maternal and Child Health	936	936	(0)	(0%)
Senior Citizens Centres         30         38         (8)         (25%)           Shepparton Art Museum Operations         120         120         0         0%           Youth         88         88         0         0%           Total recurrent grants         17,423         23,246         (5,823)         (33%)           Non-recurrent - Commonwealth Government         10         0         10         100%           Early Childhood Education         10         0         10         100%           Environmental Operations         25         0         25         100%           Saleyards         94         0         94         100%           Works Administration         8         0         8         100%           Non-recurrent - State Government         8         0         15         (15)         (100%)           Community Strengthening         26         1         25         98%           Early Childhood Education         25         0         25         100%           Environmental Operations         120         0         120         100%           Events         15         200         (185)         (1,233%)           Healthy Communi	Neighbourhood Management	20	0	20	100%
Shepparton Art Museum Operations         120         120         0         0%           Youth         88         88         0         0%           Total recurrent grants         17,423         23,246         (5,823)         (33%)           Non-recurrent - Commonwealth Government         10         0         10         100%           Early Childhood Education         10         0         10         100%           Environmental Operations         25         0         25         100%           Saleyards         94         0         94         100%           Works Administration         8         0         8         100%           Non-recurrent - State Government         8         0         8         100%           Non-recurrent - State Government         0         15         (15)         (100%)           Community Strengthening         26         1         25         98%           Early Childhood Education         25         0         25         100%           Environmental Operations         120         0         120         100%           Events         15         200         (185)         (1,233%)           Healthy Communities Programs </td <td>Parking Enforcement</td> <td>150</td> <td>150</td> <td>0</td> <td>0%</td>	Parking Enforcement	150	150	0	0%
Youth         88         88         0         0%           Total recurrent grants         17,423         23,246         (5,823)         (33%)           Non-recurrent - Commonwealth Government         Early Childhood Education         10         0         10         100%           Environmental Operations         25         0         25         100%           Saleyards         94         0         94         100%           Works Administration         8         0         8         100%           Non-recurrent - State Government         8         0         8         100%           Susiness Centre         0         15         (15)         (100%)           Community Strengthening         26         1         25         98%           Early Childhood Education         25         0         25         100%           Environmental Operations         120         0         120         100%           Events         15         200         (185)         (1,233%)           Healthy Communities Programs         63         20         43         68%           Native Vegetation         53         0         53         100%	Senior Citizens Centres	30	38	(8)	(25%)
Total recurrent grants         17,423         23,246         (5,823)         (33%)           Non-recurrent - Commonwealth Government           Early Childhood Education         10         0         10         100%           Environmental Operations         25         0         25         100%           Saleyards         94         0         94         100%           Works Administration         8         0         8         100%           Non-recurrent - State Government         0         15         (15)         (100%)           Business Centre         0         15         (15)         (100%)           Community Strengthening         26         1         25         98%           Early Childhood Education         25         0         25         100%           Environmental Operations         120         0         120         100%           Events         15         200         (185)         (1,233%)           Healthy Communities Programs         63         20         43         68%           Native Vegetation         53         0         53         100%	Shepparton Art Museum Operations	120	120	0	0%
Non-recurrent - Commonwealth Government           Early Childhood Education         10         0         10         100%           Environmental Operations         25         0         25         100%           Saleyards         94         0         94         100%           Works Administration         8         0         8         100%           Non-recurrent - State Government         0         15         (15)         (100%)           Community Strengthening         26         1         25         98%           Early Childhood Education         25         0         25         100%           Environmental Operations         120         0         120         100%           Events         15         200         (185)         (1,233%)           Healthy Communities Programs         63         20         43         68%           Native Vegetation         53         0         53         100%	Youth	88	88	0	0%
Early Childhood Education         10         0         10         100%           Environmental Operations         25         0         25         100%           Saleyards         94         0         94         100%           Works Administration         8         0         8         100%           Non-recurrent - State Government         0         15         (15)         (100%)           Community Strengthening         26         1         25         98%           Early Childhood Education         25         0         25         100%           Environmental Operations         120         0         120         100%           Events         15         200         (185)         (1,233%)           Healthy Communities Programs         63         20         43         68%           Native Vegetation         53         0         53         100%	Total recurrent grants	17,423	23,246	(5,823)	(33%)
Environmental Operations       25       0       25       100%         Saleyards       94       0       94       100%         Works Administration       8       0       8       100%         Non-recurrent - State Government       Community Strengthening         Business Centre       0       15       (15)       (100%)         Community Strengthening       26       1       25       98%         Early Childhood Education       25       0       25       100%         Environmental Operations       120       0       120       100%         Events       15       200       (185)       (1,233%)         Healthy Communities Programs       63       20       43       68%         Native Vegetation       53       0       53       100%	Non-recurrent - Commonwealth Government				
Saleyards       94       0       94       100%         Works Administration       8       0       8       100%         Non-recurrent - State Government       USA NON-recurrent - State Government         Business Centre       0       15       (15)       (100%)         Community Strengthening       26       1       25       98%         Early Childhood Education       25       0       25       100%         Environmental Operations       120       0       120       100%         Events       15       200       (185)       (1,233%)         Healthy Communities Programs       63       20       43       68%         Native Vegetation       53       0       53       100%	Early Childhood Education	10	0	10	100%
Works Administration       8       0       8       100%         Non-recurrent - State Government       0       15       (15)       (100%)         Business Centre       0       15       (15)       (100%)         Community Strengthening       26       1       25       98%         Early Childhood Education       25       0       25       100%         Environmental Operations       120       0       120       100%         Events       15       200       (185)       (1,233%)         Healthy Communities Programs       63       20       43       68%         Native Vegetation       53       0       53       100%	Environmental Operations	25	0	25	100%
Non-recurrent - State Government         Business Centre       0       15       (15)       (100%)         Community Strengthening       26       1       25       98%         Early Childhood Education       25       0       25       100%         Environmental Operations       120       0       120       100%         Events       15       200       (185)       (1,233%)         Healthy Communities Programs       63       20       43       68%         Native Vegetation       53       0       53       100%	Saleyards	94	0	94	100%
Business Centre       0       15       (15)       (100%)         Community Strengthening       26       1       25       98%         Early Childhood Education       25       0       25       100%         Environmental Operations       120       0       120       100%         Events       15       200       (185)       (1,233%)         Healthy Communities Programs       63       20       43       68%         Native Vegetation       53       0       53       100%	Works Administration	8	0	8	100%
Community Strengthening       26       1       25       98%         Early Childhood Education       25       0       25       100%         Environmental Operations       120       0       120       100%         Events       15       200       (185)       (1,233%)         Healthy Communities Programs       63       20       43       68%         Native Vegetation       53       0       53       100%	Non-recurrent - State Government				
Early Childhood Education       25       0       25       100%         Environmental Operations       120       0       120       100%         Events       15       200       (185)       (1,233%)         Healthy Communities Programs       63       20       43       68%         Native Vegetation       53       0       53       100%	Business Centre	0	15	(15)	(100%)
Environmental Operations         120         0         120         100%           Events         15         200         (185)         (1,233%)           Healthy Communities Programs         63         20         43         68%           Native Vegetation         53         0         53         100%	Community Strengthening	26	1	25	98%
Events       15       200       (185)       (1,233%)         Healthy Communities Programs       63       20       43       68%         Native Vegetation       53       0       53       100%	Early Childhood Education	25	0	25	100%
Healthy Communities Programs63204368%Native Vegetation53053100%	Environmental Operations	120	0	120	100%
Native Vegetation 53 0 53 100%	Events	15	200	(185)	(1,233%)
	Healthy Communities Programs	63	20	43	68%
Planning 92 0 92 100%	Native Vegetation	53	0	53	100%
	Planning	92	0	92	100%

	Forecast			
	Actual	Budget	Variance	Variance
	2018/19	2019/20	(Fav)/Unfav	(Fav)/Unfav
	\$'000	\$'000	\$'000	%
Non-recurrent - State Government				
Rates and Valuations	110	0	110	100%
Riverlinks	125	125	0	0%
Shepparton Art Museum Operations	46	39	7	16%
Waste Operations	61	50	11	18%
Youth	22	22	0	0%
Total non-recurrent grants	894	471	423	47%
Total operating grants	18,317	23,717	(5,400)	(29%)
(b) Capital Grants				
Recurrent - Commonwealth Government				
Roads to recovery	0	1627	(1,627)	(100%)
Recurrent - State Government				
Total recurrent grants	0	1627	(1,627)	(100%)
Non-recurrent - Commonwealth Government				
Buildings	0	13,500	(13,500)	(100%)
Footpaths and Cycleways	305	886	(580)	(190%)
Roads	1,250	0	1,250	100%
Non-recurrent - State Government				
Bridges	930	0	930	100%
Buildings	5,100	2,500	2,600	51%
Computers and Telecommunications	240	720	(480)	(200%)
Fixtures, Fittings and Furniture	46	0	46	100%
Land Improvements	0	250	(250)	(100%)
Recreational, Leisure and Community Facilities	427	947	(521)	(122%)
Roads	854	0	854	100%
Total non-recurrent grants	9,152	18,803	(9,651)	(105%)
Total capital grants	9,152	20,430	(11,278)	(123%)
Total Grants	27,469	44,147	(16,678)	(61%)

Operating grants include all monies received from State and Federal sources for the purposes of funding the delivery of Council's services to ratepayers. Overall, the level of operating grants is projected to increase by 29.5 per cent or \$5.4 million compared to 2018/2019.

The increase/decrease in specific grant funding reflect expected increased/decreased demand for these services. The increase in Federal Financial Assistance Grant funding, distributed through the Victorian Grants Commission (VGC) results from receiving \$6.08 million of the 2018/2019 grant allocations in June 2018. The full grant allocations for 2019/2020 are expected to be received during 2019/2020.

Capital grants include all monies received from State, Federal and community sources for the purposes of funding the capital works program. Overall the level of capital grants has increase by 123.2 per cent or \$11.28 million compared to 2018/2019. Section 4.5 includes a more detailed analysis of the capital grants and contributions expected to be received during the 2019/2020 year.

#### 4.1.6 Contributions (\$5.27 million decrease)

	Forecast Actual 2018/19 \$'000	Budget 2019/20 \$'000	Variance (Fav)/Unfav \$'000	Variance (Fav)/Unfav %
Monetary - Operating	1,723	1,049	673	39%
Monetary - Capital	1,558	3,581	(2,023)	(130%)
Non-monetary	13,031	6,412	6,619	51%
Total contributions	16,312	11,043	5,269	32%

Contributions relate to monies paid by various community sources towards capital and operating expenses. This includes contributions from developers in regard to public sport and recreation, drainage and car parking in accordance with planning permits issues for property development.

Contributions are projected to decrease by 32.3 per cent or \$5.27 million compared to 2018/2019.

### 4.1.7 Other Income (\$0.57 million decrease)

	Forecast Actual 2018/19 \$'000	Budget 2019/20 \$'000	Variance (Fav)/Unfav \$'000	Variance (Fav)/Unfav %
Interest	1,200	750	450	38%
Rent	457	470	(14)	(3%)
Other Income	852	848	4	0%
Other Income - Capital	133	0	133	100%
Total other income	2,642	2,069	573	22%

Other income relates to a range of items such as interest revenue on investments and rental income items.

Other income is projected to decrease by 21.7 per cent or \$0.57 million compared to 2018/2019.

#### 4.1.8 Employee Costs (\$1.48 million increase)

	Forecast Actual 2018/19 \$'000	Budget 2019/20 \$'000	Variance (Fav)/Unfav \$'000	Variance (Fav)/Unfav %
Wages and salaries	44,016	45,362	1,346	3%
Superannuation	4,399	4,562	163	4%
WorkCover	733	871	138	19%
Fringe Benefit Tax	190	20	(170)	(89%)
Total employee costs	49,337	50,815	1,478	3%

Employee Costs include all labour related expenditure such as wages and salaries and on-costs such as allowances, leave entitlements, employer superannuation, etc.

Employee Costs is projected to increase by 3 per cent or \$1.48 million compared to 2018/2019. This increase relates to two key factors:

- Council's Enterprise Bargaining Agreement (EBA)
- The 2019/2020 budget was prepared on the assumption that Council has full complement of staff to the approved FTE level.

#### 4.1.9 Materials and Services (\$3.44 million decrease)

	Forecast Actual 2018/19 \$'000	Budget 2019/20 \$'000	Variance (Fav)/Unfav \$'000	Variance (Fav)/Unfav %
Waste Management	8,555	9,662	1,106	13%
Sponsorships & Contributions	3,533	4,245	712	20%
Training and Development	792	978	186	24%
General Maintenance	3,826	3,921	95	2%
Building Maintenance	1,759	1,854	95	5%
Information Technology	2,375	2,420	45	2%
Insurance	835	876	41	5%
Non Council Asset Works	1,990	0	(1,990)	(100%)
Consultants	2,357	1,108	(1,248)	(53%)
Operational Supplies and Services	13,593	12,526	(1,066)	(8%)
Motor Vehicle Expenses	2,026	1,393	(633)	(31%)
Legal Fees	1,515	1,026	(490)	(32%)
EPA Levy	1,443	1,289	(155)	(11%)
Advertising and Marketing	1,816	1,689	(128)	(7%)
Utilities	2,699	2,684	(15)	(1%)
Total materials and services	49,115	45,670	(3,445)	(7%)

Materials and services include the purchase of consumables, corporate expenses, payments to contractors for the provision of services and utility costs. Materials and services are projected to decrease by 7 per cent or \$3.44 million compared to 2018/2019.

The increase in Waste Management mostly relates to an increase in the contract payments for kerbside garbage collection. The decrease in Non Council Asset Works relates to one off projects completed in 2018/2019; the decrease in Consultants relates to the design for the Shepparton Sports Stadium and Riverlinks master plan completed in 2018/2019; and the decrease in Operational Supplies and Services is due to no longer delivering home and community care programs for younger people (under 65).

#### 4.1.10 Depreciation and Amortisation (\$2.17 million increase)

	Forecast			
	Actual	Budget	Variance	Variance
	2018/19	2019/20	(Fav)/Unfav	(Fav)/Unfav
	\$'000	\$'000	\$'000	%
Property	1,973	1,957	(16)	(1%)
Infrastructure	21,958	23,159	1,201	5%
Plant & equipment	2,170	3,155	985	45%
Total depreciation and amortisation	26,102	28,271	2,170	8.3%

Depreciation is an accounting measure which attempts to allocate the value of an asset over it's useful life for Council's property, plant and equipment including infrastructure assets such as roads and drains. Depreciation is projected to increase by 8.3 per cent or \$2.17 million compared to 2018/2019. Refer to section 4.5 for more detailed analysis of Council's capital works program for the 2019/2020 year.

#### 4.1.11 Borrowing Costs (\$0.01 million decrease)

	Forecast			
	Actual	Budget	Variance	Variance
	2018/19	2019/20	(Fav)/Unfav	(Fav)/Unfav
	\$'000	\$'000	\$'000	%
Interest - Borrowings	1,002	995	(7)	(1%)
<b>Total Borrowing Costs</b>	1,002	995	(7)	(1%)

Borrowing Costs relate to interest charges by financial institutions on funds borrowed. Borrowings costs are projected to decrease by 0.7 per cent or \$0.01 million compared to 2018/2019.

#### 4.2 Balance Sheet

#### 4.2.1 Assets - Current Assets (\$20.45 million decrease) and Non-Current Assets (\$48.56 million increase)

Cash and cash equivalents include cash and investments such as cash held in the bank and in petty cash and the value of investments in deposits or other highly liquid investments with short term maturities of three months or less. Investments with a maturity greater than 3 months are classified as Other Financial Assets. These balances are projected to decrease by \$23.74 million during the year and are used to fund operations and the capital works program.

Trade and other receivables are monies owed to Council. This balance is projected to increase by \$3.29 million during the year. Short term debtors are not expected to change significantly in the budget. Council does not have any long term debtors.

Other Assets includes items such as prepayments for expenses that Council had paid in advance of service delivery, inventories or stocks held for sale or consumption in Council's services.

Property, infrastructure, plant and equipment is the largest component of Council's worth and represents the value of all the land, buildings, roads, vehicles, equipment, etc. which has been built up by Council over many years. The \$48.56 million increase in this balance is attributable to the net result of the capital works program new assets, depreciation of assets and the sale or disposal of assets.

#### 4.2.2 Liabilities - Current Liabilities (\$2.99 million decrease) and Non-Current Liabilities (\$1.44 million decrease)

Trade and other payables are those to whom Council owes money as at 30 June. This balance is projected to decrease by \$3.07 million during the year. These liabilities are budgeted to remain within consistent levels.

Provisions include Cosgrove 2 landfill rehabilitation, and accrued long service leave, annual leave and rostered days off owing to employees. These liabilities are budgeted to remain within consistent levels.

Interest-bearing loans and borrowings are borrowings of Council. The Council is budgeting to repay load principal of \$1.36 million over the year. Council has no borrowings proposed for 2019/2020.

#### 4.2.3 Working Capital (\$17.46 million decrease)

Working capital is the excess of current assets above current liabilities. This calculation recognises that although Council has current assets, some of those assets are already committed to the future settlement of liabilities in the following 12 months, and are therefore not available for discretionary spending.

#### 4.2.4 Equity (\$32.54 million increase)

Total Equity always equals net assets and is made up of the following components:

- Asset revaluation reserve which represents the difference between the previously recorded value of assets and their current valuations
- Accumulated surplus which is the value of all net assets less reserves that have accumulated over time. The increase in accumulated surplus of \$32.54 million results directly from the operating surplus for the year.

#### 4.2.5 Statement of Borrowings

The table below shows information on borrowings specifically required by the Regulations.

	2018/19	2019/20
	\$	\$
Amount borrowed as at 30 June of the prior year	18,435	17,068
Amount proposed to be borrowed	0	0
Amount projected to be redeemed	(1,367)	(1,361)
Amount of borrowings as at 30 June	17,068	15,707

### 4.3 Statement of Cash Flows

#### 4.3.1 Operating Activities (\$15.87 million increase)

Operating Activities refer to cash generated or used in the normal service delivery functions of Council. Cash remaining after paying for the provision of services to the community may be available for investment in capital works, or repayment of debt. The increase in cash inflows from operating activities is due mainly to \$6.08 million of the 2018/2019 Federal Financial Assistance grant allocation from the Victorian Grants Commission being received in June 2018.

The net cash flows from operating activities does not equal the surplus (deficit) for the year in the Income Statement as the expected revenues and expenses of the Council include non-cash items which have been excluded from the Cash Flow Statement. The budgeted operating result is reconciled to budgeted cash flows available from operating activities as set out in the following table:

	Forecast			
	Actual	Budget	Variance	Variance
	2018/19	2019/20	(Fav)/Unfav	(Fav)/Unfav
	\$'000	\$'000	\$'000	%
Surplus (deficit) for the year	19,098	32,539	(13,441)	(70%)
Depreciation	26,102	28,271	2,170	8%
Contributions - non-monetary - Capital	(13,031)	(6,412)	6,619	51%
Loss (gain) on disposal of property, infrastructure, plant & equipment	(150)	(155)	(5)	(4%)
Finance Costs	(1,002)	(995)	(7)	(1%)
Net Movement in current assets and liabilities	2,303	(4,057)	6,360	276%
Cash Flows available from operating activities	33,320	49,191	(15,871)	(48%)

#### 4.3.2 Investing Activities (\$42.48 million decrease)

Investing Activities refer to cash generated or used in the enhancement or creation of infrastructure and other assets. These activities also include the acquisition and sale of other assets such as vehicles, property, and equipment. The increase in cash outflows from investment activities represents the increase in the capital works program.

#### 4.3.3 Financing Activities (\$0.01 million increase)

Financing Activities refer to cash generated or used in the financing of Council functions and include borrowings from financial institutions and advancing of repayable loans to other organisations. These activities also include repayment of the principle component of loan repayments for the year.

#### 4.3.4 Cash and Cash Equivalents at end of the year (\$21.12 million decrease)

Overall, total cash and investments is forecast to decrease by \$21.12 million to \$8.17 million as at 30 June 2020, reflecting Council's strategy of using existing cash and investments to enhance existing and create new infrastructure. This is consistent with Council's Strategic Resource Plan.

#### 4.4 Restricted and unrestricted cash and investments

Cash and cash equivalents held by Council are restricted in part, and not fully available for Council's operations. The budgeted cash flow statement indicates that Council is estimating at 30 June 2020 it will have cash and investments of \$19.05 million, which has been restricted as shown in the following table.

	Ref	Forecast Actual 2018/19 \$'000	Budget 2019/20 \$'000	Variance (Fav)/Unfav \$'000	Variance (Fav)/Unfav %
Total cash and investments		42,784	19,045	23,739	55%
Restricted cash and investments					
- Statutory reserves	4.4.1	(3,047)	(3,497)	450	(15%)
- Cash held to carry forward capital works	4.4.2	(5,531)	0	(5,531)	(100%)
- Trust funds and deposits		(2,836)	(2,836)	0	0%
Unrestricted cash and investments	4.4.3	31,370	12,712	18,658	59%
- Discretionary reserves	4.4.4	(5,136)	(7,204)	2,068	(40%)
Unrestricted cash adjusted for discretionary	4.4.5	26,234	5,508	20,726	79%

#### 4.4.1 Statutory reserves (\$3.5 million)

These funds must be applied for specified statutory purposes in accordance with various legislative requirements. While these funds earn interest revenues for Council, the funds are not available for other purposes.

#### 4.4.2 Cash held to fund carry forward capital

There is no amount shown as cash held to fund carry forward works at 30 June 2020, as it expected that the capital works budget in the 2019/2020 financial year will be fully completed.

#### 4.4.3 Unrestricted cash and investments (\$12.71 million)

The amount shown is in accordance with the definition of unrestricted cash included in the Regulations. These funds are free of statutory reserve funds and cash to be used to fund capital works expenditure from the previous financial year.

#### 4.4.4 Discretionary reserves (\$7.2 million)

These funds are shown as discretionary reserves. Although not restricted by a statutory purpose Council has made decisions regarding the future use of these funds and unless there is a Council resolution these funds should be used for those earmarked purposes.

#### 4.4.5 Unrestricted cash adjusted for discretionary reserves (\$5.51 million)

These funds are free of all specific Council commitments and represent funds available to meet daily cash flow requirements, unexpected short term needs and any budget commitments which will be expended in the following year such as grants and contributions. Council regards these funds as the minimum necessary to ensure that it can meet its commitments as and when they fall due without borrowing further funds. These funds also take into account Council's longer term capital works program.



## 4.5 Capital Works Program

This section presents a listing of the capital works projects that will be undertaken for the 2019/2020 year, classified by expenditure type and funding source. Works are also disclosed as new works or carried forward from 2018/2019.

## **4.5.1 Summary**

	Forecast Actual 2018/19 \$'000	Budget 2019/20 \$'000	Change \$'000	%
Property	9,130	30,922	21,793	238.70%
Plant and equipment	4,872	4,632	(240)	(4.92%)
Infrastructure	29,865	35,521	5,656	18.94%
Total	43,866	71,075	27,209	62.03%

			Asset expen	diture types		Summary of Funding Sources				
	Project Cost	New	Renewal	Upgrade	Expansion	Grants	Contrib.	Council cash	Borrowings	
	\$'000	\$'000	\$'000	\$'000	\$'000	\$'000	\$'000	\$'000	\$'000	
Property	30,922	27,241	1,515	279	1,888	16,525	2,866	11,531	0	
Plant and equipment	4,632	1,594	2,637	282	119	720	30	3,882	0	
Infrastructure	35,521	3,959	14,555	12,219	4,787	3,185	685	31,651	0	
TOTAL CAPITAL WORKS	71,075	32,793	18,708	12,780	6,794	20,430	3,581	47,064	0	

<sup>\*</sup>Projects marked with an asterisk contain contingency. The contingency allocation is developed through an assessment of each project's complexity and needs, and will be accessed (if required) through Council's Project Management Office governance arrangements. When a project is completed, any unspent portion of contingency will be returned to its source funding for further allocation by Council.

### 4.5.2 New Works

			Asset expen	diture types		Summary of Funding Sources				
Capital Works Area	Project Cost	New	Renewal	Upgrade	Expansion	Grants	Contrib.	Council cash	Borrowings	
	\$'000	\$'000	\$'000	\$'000	\$'000	\$'000	\$'000	\$'000	\$'000	
PROPERTY										
Land Improvements										
Safer City Camera Network - Stage 2*	250				250	250		0		
Archer St Benalla Road Landscaping*	60	60						60		
Tatura Children's Centre Carpark	74			74				74		
Total Land Improvements	384	60	0	74	250	250	0	134	0	
Buildings										
New SAM (Shepparton Art Museum)	26,280	26,280				16,000	2,750	7,530		
Tatura Library Redevelopment*	1,606				1,606		116	1,490		
Building Renewals	970		970					970		
Public Toilet Replacement Program	500		500					500		
Installation of Solar on Council Buildings*	266	266						266		
Maude Street Mall	200			200				200		
Animal Shelter Machinery Shed	20		20					20		
Total Buildings	29,842	26,546	1,490	200	1,606	16,000	2,866	10,976	0	
TOTAL PROPERTY	30,226	26,606	1,490	274	1,856	16,250	2,866	11,110	0	
							•		_	

			Asset expen	diture types		Summary of Funding Sources				
Capital Works Area	Project Cost	New	Renewal	Upgrade	Expansion	Grants	Contrib.	Council cash	Borrowings	
	\$'000	\$'000	\$'000	\$'000	\$'000	\$'000	\$'000	\$'000	\$'000	
PLANT AND EQUIPMENT										
Plant, Machinery and Equipment										
Motor Vehicles and Plant	2,249	299	1,950					2,249		
Total Plant, Machinery and Equipment	2,249	299	1,950	0	0	0	0	2,249	0	
Fixtures, Fittings and Furniture										
Riverlinks Eastbank - Sound System Upgrade*	238			238				238		
Christmas Decorations	69	69						69		
Riverlinks Monitor Speakers	39			39				39		
Shepparton Art Museum Acquisitions	30	30					30	0		
Riverlinks - Stage Communication Systems (Wireless)	21	21						21		
Total Fixtures, Fittings and Furniture	397	120	0	277	0	0	30	367	0	
Computers and Telecommunications										
Public Wi-Fi Project	1,000	1,000				720		280		
Desktop Virtualisation (Desktop Refresh)	550		550					550		
Networking	195	117	78					195		
Aurion BPA	50				50			50		
EventPro Upgrade	33				33			33		
Small Capital ICT Devices	25	25						25		
TRIM Licences	24				24			24		
Uninterrupted Power Supply	15		15					15		
Aurion On-Boarding	10				10			10		
Kidstown Projector	6	6						6		
Total Computers and Telecommunications	1,908	1,148	643	0	117	720	0	1,188	0	
TOTAL PLANT AND EQUIPMENT	4,554	1,567	2,593	277	117	720	30	3,804	0	

			Asset expen	diture types		Summary of Funding Sources					
Capital Works Area	Project Cost	New	Renewal	Upgrade	Expansion	Grants	Contrib.	Council cash	Borrowings		
	\$'000	\$'000	\$'000	\$'000	\$'000	\$'000	\$'000	\$'000	\$'000		
INFRASTRUCTURE	<b>V</b> 000	<b>7</b> 000	Ψ σσσ	<del>- + + + + + + + + + + + + + + + + + + +</del>	Ψ 000	<del>- +</del>	Ψ 000	, , , , , , , , , , , , , , , , , , ,	Ψ 000		
Roads											
Maude Street Upgrade	3,200			3,200				3,200			
Balaclava/Verney/Dookie Intersection Upgrade	3,076			3,076		600		2,476			
Asphalt Renewal	2,751		2,751			751		2,000			
Road Sealing Program	2,182		2,182					2,182			
Gravel Resheeting	2,040		2,040					2,040			
Kerb and Channel Renewal	1,100		1,100					1,100			
MSTP Stabilisation Program	850		850					850			
Victoria Park Lake Intersection*	500			500				500			
Reseal Preparation Works	480		480					480			
Channel Road	456		456			156		300			
Rural Road Seal Program	300			300				300			
Hamilton Street Kerb Replacement	120		120			120		0			
Traffic Management Devices	60	60						60			
Accessible Parking Bay Program	40	40						40			
Vaughan St Parking Changes	30			30				30			
Marlboro Drive	0						81	(81)			
DCP Mooroopna West Growth Corridor	0						42	(42)			
Total Roads	17,185	100	9,979	7,106	0	1,627	123	15,435	0		
Bridges											
Bridge Renewals	942		942					942			
Guardrails - Arcadia - Tamleugh Road	30			30				30			
Total Bridges	972	0	942	30	0	0	0	972	0		
Footpaths and Cycleways											
Shared Path Extension - Route 3 The Flats and Route 5 Australian	1,414				1,414	611		803			
Botanic Gardens*	1,414				1,414	011		803			
Footpath Renewals	285		285					285			
Footpath Missing Links Program	200				200			200			
Midland Highway Recreational Path Shepparton East*	185	185						185			
DCP South Growth Corridor - Shared Path	180	180						180			
Victoria Park Lake - Rowing Club - Shared Path Access	40		40					40			
Shared Path Renewal	31		31					31			

New   Renewal   Uggrade   Expansion   Grants   Contrib. Council cash Borrowing   Sy000   \$'0				Asset expen	diture types		Summary of Funding Sources					
Autor	Capital Works Area	Project Cost	New	Renewal	Upgrade	Expansion	Grants	Contrib.	Council cash	Borrowings		
Pedestrian Facilities Program - DDA		\$'000	\$'000	\$'000	\$'000	\$'000	\$'000	\$'000	\$'000	\$'000		
10   10   10   10   10   10   10   10	Tatura - 10km Walking/Cycling Loop - Stage 2*	26	26						26			
Marlboro Drive   0   46   (46)	Pedestrian Facilities Program - DDA	20		20					20			
CPC Mooroopna West Growth Corridor   0     16   (16)	Safe Route to School Program	10				10			10			
Vindsor Park Estate	Marlboro Drive	0						46	(46)			
State   Footpaths and Cycleways   2,391   391   376   0   1,624   611   86   1,694   0	DCP Mooroopna West Growth Corridor	0						16	(16)			
Continge	Windsor Park Estate	0						24	(24)			
1,213	Total Footpaths and Cycleways	2,391	391	376	0	1,624	611	86	1,694	0		
CCP North Growth Corridor - Drainage   600   600   281   2	Drainage											
281   281	Southdown Precinct YAKKA Basin Upgrade	1,213				1,213		85	1,128			
Strainage Renewals	DCP North Growth Corridor - Drainage	600	600					20	580			
Solid   Drainage Upgrade   Solid   S	Katandra West Basin - Stage 2*	281			281				281			
South Growth Corridor - Wetland Planting   So   So   So   So   So   So   So   S	Drainage Renewals	87		87					87			
Strainage Brick Pit Renewals   30   30   30   30   30   30   30   3	Localised Drainage Upgrade	50			50				50			
Section   County	DCP South Growth Corridor - Wetland Planting	50			50				50			
Count   Coun	Drainage Brick Pit Renewals	30		30					30			
Mariboro Precinct - Drainage and Wetland   0   120   (120)	Southdown Precinct YAKKA Basin Landscaping	25	25					16	9			
Compose   Comp	Southdown Precinct Hawkins Basin Landscaping	7	7						7			
Contain Drainage   2,343   632   117   381   1,213   0   395   1,948   0	Marlboro Precinct - Drainage and Wetland	0						120	(120)			
Secretational, Leisure & Community Facilities	DCP Mooroopna West Growth Corridor	0						154	(154)			
Ports Infrastructure Renewals   640   64	Total Drainage	2,343	632	117	381	1,213	0	395	1,948	0		
Tialla Park Recreation Reserve Change Rooms - Female Friendly actilities*  Trincess Park Master Plan Implementation - 200 LUX Lighting Upgrade*  Aquamoves - 50m Pool Heating*  Touth SPOTS*  Touth SPOTS*  Touth Sports Field Lighting*  Aguamoves - 25m Pool Tile Renewal  Aquamoves - 25m Pool Tile Renewals  Touth Sports Field Lighting*  T	Recreational, Leisure & Community Facilities											
Second   S	Sports Infrastructure Renewals	640		640					640			
Acceptable   Acc	Kialla Park Recreation Reserve Change Rooms - Female Friendly	F.C.1			F.C.1		176		205			
Upgrade*       433       433       433       250       183         Aquamoves - 50m Pool Heating*       425       425       250       3       172         Youth SPOTS*       396       396       250       146         Yibert Reserve Sports Field Lighting*       334       334       21       313         Aquamoves - 25m Pool Tile Renewal       250       250       250       250         Active Living Renewals       214       214       214       214	Facilities*	561			201		1/6		385			
Opgrade*       425       425       250       3       172         Youth SPOTS*       396       396       250       146         Yibert Reserve Sports Field Lighting*       334       334       21       313         Aquamoves - 25m Pool Tile Renewal       250       250       250       250         Active Living Renewals       214       214       214       214	Princess Park Master Plan Implementation - 200 LUX Lighting	422	422				250		102			
Youth SPOTS*         396         396         250         146           Yibert Reserve Sports Field Lighting*         334         334         21         313           Aquamoves - 25m Pool Tile Renewal         250         250         250           Active Living Renewals         214         214         214	Upgrade*	433	433				250		183			
Vibert Reserve Sports Field Lighting*  334 334 334 21 313 Aquamoves - 25m Pool Tile Renewal 250 250 250 250 214 214 214	Aquamoves - 50m Pool Heating*	425			425		250	3	172			
Aquamoves - 25m Pool Tile Renewal 250 250 250 250 Active Living Renewals 214 214 214	Youth SPOTS*	396				396	250		146			
active Living Renewals 214 214 214 214	Vibert Reserve Sports Field Lighting*	334	334				21		313			
Ÿ	Aquamoves - 25m Pool Tile Renewal	250		250					250			
ports Precinct - Recirculation Pump* 168 168 168	Active Living Renewals	214		214					214			
	Sports Precinct - Recirculation Pump*	168	168						168			

			Asset expen	diture types		S	Summary of I	unding Source	S
Capital Works Area	Project Cost	New	Renewal	Upgrade	Expansion	Grants	Contrib.	Council cash	Borrowings
	\$'000	\$'000	\$'000	\$'000	\$'000	\$'000	\$'000	\$'000	\$'000
Vibert Reserve Master Plan Implementation - Stage 3 Extension Works*	140				140			140	
Gym Equipment Cardio and Strength Renewal	105		105					105	
Irrigation Renewals	80		80					80	
Princess Park Irrigation	80			80				80	
BMX & Cycling Facility - Car Parking Area - Spray Seal*	77		77					77	
Aquamoves - External Pool Fence*	76		76					76	
Aquamoves - Accessibility - Pool Pod*	63	63						63	
Our Sporting Future Grant (Major)	60	60						60	
Vibert Reserve Master Plan Implementation - Refurbishment Works	50	50						50	
Athletics' Track Irrigation Upgrade	45	45						45	
Princess Park Master plan Implementation - Goyen Reserve Precinct*	35			35				35	
DCP Mooroopna West Growth Corridor	0						38	(38)	
Total Recreational, Leisure & Community Facilities	4,232	1,153	1,442	1,101	536	947	41	3,244	0
Waste Management								•	
Cosgrove 3 Clay Pit Works	250		250					250	
Total Waste Management	250	0	250	0	0	0	0	250	0
Parks, Open Space and Streetscapes									
McLennan Street Landscaping*	256	256						256	
Mooroopna War Memorial Stage 1*	242				242		40	202	
Parks Renewal	200		200					200	
Playground and Border Renewals	200		200					200	
Playground Shade Structures - Arcadia, Merrigum & Kialla Lakes*	139	139						139	
Kialla Park Oval Reconstruction	110			110				110	
Australian Botanical Gardens	65	65						65	
Wetlands and Native Infrastructure Renewals	60		60					60	
DCP North Growth Corridor - Landscape	50	50						50	
Seven Creeks Half Basketball Court*	20	20						20	
Victoria Park Lake Pedestrian Lighting*	20			20				20	
Total Parks, Open Space and Streetscapes	1,362	530	460	130	242	0	40	1,322	0

			Asset expen	diture types		Summary of Funding Sources				
Capital Works Area	Project Cost	New	Renewal	Upgrade	Expansion	Grants	Contrib.	Council cash	Borrowings	
	\$'000	\$'000	\$'000	\$'000	\$'000	\$'000	\$'000	\$'000	\$'000	
Off Street Car Parks										
Tom Collins Drive - Landscaping, Parking, Revegetation	250			250				250		
Off Street Car Park Renewal	140		140					140		
Total Off Street Car Parks	390	0	140	250	0	0	0	390	0	
Other Infrastructure										
Street Trees	300	100	200					300		
Outdoor Furniture and Signage	110		110					110		
Bus Shelter Program	60	60						60		
Total Other Infrastructure	470	160	310	0	0	0	0	470	0	
TOTAL INFRASTRUCTURE	29,595	2,966	14,016	8,998	3,615	3,185	685	25,725	0	
Project Management Office	1,100	532	309	163	95			1,100	·	
TOTAL NEW CAPITAL WORKS 2019/2020	65,475	31,671	18,408	9,712	5,683	20,155	3,581	41,739	0	

DRAFI

## 4.5.3 Works carried forward from the 2018/2019 year

			Asset expen	diture types		Summary of Funding Sources				
Capital Works Area	Project Cost	New	Renewal	Upgrade	Expansion	Grants	Contrib.	Council cash	Borrowings	
	\$'000	\$'000	\$'000	\$'000	\$'000	\$'000	\$'000	\$'000	\$'000	
PLANT AND EQUIPMENT										
Public Wi-Fi Project	180	180						180		
TOTAL PLANT AND EQUIPMENT	180	180	0	0	0	0	0	180	0	
INFRASTRUCTURE										
Maude Street Upgrade	1,393			1,393				1,393		
Balaclava/Verney/Dookie Intersection	954			954				954		
Maude Street Mall	591			591				591		
North Growth Corridor - Drainage	530	530						530		
Dookie Rail Trail - Stage 2: Dookie to Conway Road	525				525	275		250		
Shepparton Aerodrome Plane Parking Area CASA Compliance	369				369			369		
Cosgrove 3 Site Infrastructure	250		250					250		
Marlboro Precinct - Drainage and Wetland	235	235						235		
Shared Path Extension - Route 3 The Flats and Route 5 Australian Botanical Gardens	216				216			216		
Sports Precinct Storage Compound	160	160						160		
Localised Drainage Upgrade	130			130				130		
MacIntosh St & Fitzjohn St - Design	50		50					50		
Small Town Entry Signage	17	17						17		
TOTAL INFRASTRUCTURE	5,420	942	300	3,068	1,110	275	0	5,145	0	
TOTAL RE-BUDGETED WORKS 2018/2019	5,600	1,122	300	3,068	1,110	275	0	5,325	0	
TOTAL CAPITAL WORKS PROGRAM	71,075	32,793	18,708	12,780	6,794	20,430	3,581	47,064	0	



Indicator	Measure	Notes	Actual	Forecast Actual	Budget	_	ic Resourc rojections		Trend	
		_	2017/18	2018/19	2019/20		2021/22		+/o/-	
Operating position										
Adjusted underlying resu	lt Adjusted underlying surplus (deficit) / Adjusted underlying revenue	1	5.0%	(3.8%)	2.9%	2.7%	3.5%	4.4%	+	
Liquidity										
Working Capital	Current assets / current liabilities	2	270.0%	218.7%	154.0%	112.8%	144.8%	184.5%	-	
Unrestricted cash	Unrestricted cash / current liabilities		164.0%	128.2%	59.2%	25.3%	25.1%	24.8%	-	
Obligations										
Loans and borrowings	Interest bearing loans and borrowings / rate revenue	3	25.0%	22.0%	19.5%	20.8%	18.3%	15.7%	0	
Loans and borrowings	Interest and principal repayments on interest bearing loans and borrowings / rate revenue		3.0%	3.1%	2.9%	2.9%	3.1%	3.0%	o	
Indebtedness	Non-current liabilities / own source revenue		25.0%	22.4%	20.5%	21.2%	19.0%	16.8%	-	
Asset renewal	Asset renewal expenditure / depreciation	4	76.0%	106.4%	66.2%	51.3%	41.1%	61.0%	0	
Stability										
Rates concentration	Rate revenue / adjusted underlying revenue	5	59.0%	63.6%	61.7%	63.2%	63.4%	63.7%	0	
Rates effort	Rate revenue / CIV of rateable properties in the municipality		0.8%	0.8%	0.7%	0.8%	0.8%	0.8%	0	
Efficiency										
Expenditure level	Total expenditure / no. of property assessments		\$3,867	\$4,106	\$4,060	\$4,049	\$4,076	\$4,102	+	
Revenue level	Residential rate revenue / No. of residential property assessments		\$1,919	\$1,919	\$1,938	\$1,957	\$1,976	\$1,996	+	
Workforce turnover	No. of permanent staff resignations & terminations / average no. of permanent staff for the financial year		11.0%	12.7%	7.4%	7.4%	7.4%	7.4%	+	

## Key to Forecast Trend:

- + Forecasts improvement in Council's financial performance/financial position indicator
- o Forecasts that Council's financial performance/financial position indicator will be steady
- Forecasts deterioration in Council's financial performance/financial position indicator

#### Notes to indicators

1 Adjusted underlying result — An indicator of the sustainable operating result required to enable Council to continue to provide core services and meet its objectives. 2018/2019 result has been impacted by the early receipt of 50% of the 2018/2019 Federal Financial Assistant grant funds in June 2018. Excluding the impact of early receipt of Federal Financial Assistance grants funds, the trend for the Adjusted Underlying Result is increasing, highlighting focus by Council on generating annual operating surplus.

**2 Working Capital** - The proportion of current liabilities represented by current assets. Working capital is forecast to decrease over the next four years largely due to Councils capital works program.

3 Debt compared to rates - Trend reflects pay back of existing debt along with proposed new borrowings in 2020/2021.

4 Asset renewal - This percentage indicates the extent of Council's renewals against its depreciation charge (an indication of the decline in value of its existing capital assets). A percentage greater than 100 indicates Council is maintaining its existing assets, while a percentage less than 100 means its assets are deteriorating faster than they are being renewed and future capital expenditure will be required to renew assets.

5 Rates concentration - Reflects extent of reliance on rate revenues to fund all of Council's on-going services. Trend indicates Council remains reliant on rate revenue compared to all other revenue sources.

# 2019/2020 Draft Fees and Charges Schedule

Fees and charges of a statutory and non-statutory nature which will be charged in respect to various goods and services provided during the 2019/2020 year.

Description of Fees and Charges	GST	2	2018/2019		2019/2020	Variance	Variance
	Y/N		Fee		Fee	(\$)	(%)
	1/19		Inc GST		Inc GST	(5)	(%)
Discretionary Fees and Charges (Fees and Charges set by Council)							
AERODROME - Hangar Sites							
Landing Fee (Commercial/Charter) per tonne	Υ	\$	-	\$	11.00	\$11.00	
Landing Fee (General Aviation) per tonne	Υ	\$	-	\$	11.00	\$11.00	
Access Fee Charge (Annual - Local Commercial) per tonne	Υ	\$	-	\$	252.00	\$252.00	
Access Fee Charge (Annual - Local Private/Aero Club) per tonne	Υ	\$	-	\$	190.00	\$190.00	
Parking Charges (Annual - Local Private/Commercial)	Υ	\$	365.00	\$	380.00	\$15.00	4.1%
Overdue Payment Fee	N	\$	-	\$	25.00	\$25.00	
AGED AND DISABILITY SERVICES - Shepparton Senior Citizens Centre Hire							
Community - Full day	Υ	\$	143.40	\$	150.55	\$7.15	5.0%
Community - Half day	Υ	\$	94.25	\$	98.95	\$4.70	5.0%
Older person - Full day	Υ	\$	57.20	\$	60.05	\$2.85	5.0%
Older person - Half day	Υ	\$	39.80	\$	41.80	\$2.00	5.0%
ANIMALS - Animal Shelter/Pound Fees		·				·	
Surrender/Euthanasia Fee	Υ	\$	50.00	\$	50.00	\$0.00	0.0%
Ranger Fee for Trapping Program - per week	Υ	\$	225.00	\$	232.00	\$7.00	3.1%
Rehouse Cat	Υ	\$	100.00	\$	100.00	\$0.00	0.0%
Rehouse Dog 6 months to 7 years	Υ	\$	320.00	\$	330.00	\$10.00	3.1%
Rehouse Dog 7 years +	Υ	\$	100.00	\$	100.00	\$0.00	0.0%
Rehouse Dog under 6 months	Υ	\$	412.00	\$	425.00	\$13.00	3.2%
ANIMALS - Animal Shelter/Pound Fees - Fee Per Day		<u> </u>				,	
Daily Fee - Large animal - per head (horse, cattle)	Υ	\$	40.00	\$	41.00	\$1.00	2.5%
Daily Fee - Medium animal - per head (sheep, goat, pig)	Y	\$	11.00	\$	12.00	\$1.00	9.1%
Daily Fee - Dog or Cat - after first 1 full day	Υ	\$	25.30	\$	26.00	\$0.70	2.8%
ANIMALS - Animal Shelter/Pound Fees - Release Fee						, -	
Release Fee - Cattle (per head)	Υ	\$	85.00	\$	88.00	\$3.00	3.5%
Release Fee - Horse (per head)	Υ	\$	215.00	\$	220.00	\$5.00	2.3%
Release Fee - Registered Dog or Cat - First visit	Υ	\$	-	\$	-	\$0.00	
Release Fee - Registered Dog or Cat - Second or subsequent visit	Υ	\$	_	\$	70.40	\$70.40	
Release Fee - Registered Dog or Cat - Second or subsequent visit -	Y	\$	_	\$	35.20	\$35.20	
Release Fee - Unregistered Animal - Dog or Cat	Υ	\$	90.20	\$	92.70	\$2.50	2.8%
Release Fee - Unregistered Animal - Dog or Cat - Pensioner	Υ	\$	-	\$	46.20	\$46.20	
ANIMALS - Permits							
Birds Livestock (Lifetime of Animal)	Υ	\$	67.00	\$	70.00	\$3.00	4.5%
Droving of livestock - Bond (through municipality)	Υ	\$	815.00	\$	840.00	\$25.00	3.1%
Droving of livestock (through municipality)	Υ	\$	375.00	\$	386.00	\$11.00	2.9%
Extra Animal Permit (Lifetime of Animal)	Υ	\$	67.00	\$	70.00	\$3.00	4.5%
Grazing Permit	N	\$	70.00	\$	70.00	\$0.00	0.0%
ANIMALS - Premise Registrations - Domestic Animal Act 1994				Ť		<del> </del>	
Animal Boarding Establishments	Υ	\$	290.00	\$	300.00	\$10.00	3.4%
Breeding Establishment (per 5 animals over 3 months of age, male or	Y	\$	290.00	\$	300.00	\$10.00	3.4%
Dog Training Establishments	Y	\$	290.00	\$	300.00	\$10.00	3.4%
Pet Shops	Y	\$	290.00	\$	300.00	\$10.00	3.4%
Foster Carer Registration (per person, expires 10 April each year)	<u>.</u> Ү	\$		\$	-	\$0.00	3.170
Animal Shelter (other than Council operated facility)	<u>.</u> Ү	\$	_	\$	300.00	\$300.00	

AQUATIC FACILITIES - Aquamoves Aquatic Entry	Description of Fees and Charges	CCT	2	2018/2019	2	2019/2020	Variance	Variance
AQUATIC FACILITIES - Aquamoves Aquatic Entry  20 Visit Group Swim Pass		GST V/N		Fee		Fee	Variance (خ)	Variance (%)
20 Visit Group Swim Pass		1714		Inc GST		Inc GST	(4)	(70)
20 Mist Sunday Group Swim Pass							<u> </u>	
20 Visit Adult Swim Pass	·							
20 Visit Child Swim Pass	, , ,				_		•	
20 Mist Hydros Adult Swim Pass					_		•	
20 Wist Pension Adult Swim Pass							•	
20 Visit Pensioner Swim/Spa/Sauna Pass	·				_			
20 Wist Pensioner Swim/Spa/Sauna Pass								
20 Vist Shower Pass							•	
20 Visit Swim Club Pass							•	
20 Mist Swim/Spa/Sauna Pass					_		*	
Week Full Centre School of Rural Health	20 Visit Swim/Spa/Sauna Pass	Υ			_		-	
Admission Fee		Υ		61.20	_	63.00	\$1.80	
Adult Swim	6 Week Full Centre School of Rural Health	Υ	\$	91.70	\$	94.50	\$2.80	3.1%
Adult Swim/Spa/Sauna	Admission Fee	Υ	\$	2.00	\$	2.00	\$0.00	0.0%
Child Swim         Y         \$ 4.20         \$ 4.30         \$0.10         2.4%           Swim Club         Y         \$ 6.10         \$ 6.30         \$0.20         3.3%           Community Group Adult Swim         Y         \$ 5.40         \$ 5.60         \$0.20         3.7%           Community Group Child Swim         Y         \$ 3.50         \$ 3.60         \$0.10         2.9%           Community Group Pkylro Pool         Y         \$ 5.50         \$ 5.70         \$ 0.20         2.3%           Community Group Pkylro Pool         Y         \$ 5.50         \$ 5.70         \$ 0.20         2.3%           Corporate - 20% 1 unit DD         Y         \$ 30.60         \$ 31.50         \$ 9.00         \$ 2.02           Corporate - 20% 2 unit DD         Y         \$ 37.20         \$ 38.30         \$ \$1.10         3.0%           Corporate - 20% 3 unit DD         Y         \$ 37.20         \$ 38.30         \$ \$1.10         3.0%           Corporate - 30% 1 unit DD         Y         \$ 32.60         \$ 33.60         \$ \$1.10         3.1%           Corporate - 40% 2 unit DD         Y         \$ 38.20         \$ 39.35         \$ \$1.15         3.0%           Corporate - 40% 2 unit DD         Y         \$ 2.290         \$ 23.60 <t< td=""><td>Adult Swim</td><td>Υ</td><td>\$</td><td>6.40</td><td>\$</td><td>6.60</td><td>\$0.20</td><td>3.1%</td></t<>	Adult Swim	Υ	\$	6.40	\$	6.60	\$0.20	3.1%
Swim Club	Adult Swim/Spa/Sauna	Υ	\$	10.40	\$	10.70	\$0.30	2.9%
Community Group Adult Swim	Child Swim	Υ		4.20		4.30	\$0.10	
Community Group Child Swim					_		•	
Community Group Hydro Pool         Y         \$ 5.50         \$ 5.70         \$ 90.20         3.6%           Community Group/Swim/Spa/Sauna         Y         \$ 8.80         \$ 9.00         \$ 9.20         2.3%           Corporate - 20% 1 unit DD         Y         \$ 30.60         \$ 31.50         \$ 9.90         2.9%           Corporate - 20% 2 unit DD         Y         \$ 37.20         \$ 38.30         \$ 1.10         3.0%           Corporate - 20% 2 unit DD         Y         \$ 43.70         \$ 45.00         \$ 1.30         3.0%           Corporate - 30% 1 unit DD         Y         \$ 26.70         \$ 27.50         \$ 0.80         3.0%           Corporate - 30% 2 unit DD         Y         \$ 32.60         \$ 33.60         \$ 1.00         3.1%           Corporate - 30% 2 unit DD         Y         \$ 38.20         \$ 39.35         \$ 1.15         3.0%           Corporate - 40% 2 unit DD         Y         \$ 22.90         \$ 23.60         \$ 0.70         3.1%           Corporate - 40% 2 unit DD         Y         \$ 27.90         \$ 28.70         \$ 0.80         2.9%           Corporate - 50% 2 unit DD         Y         \$ 32.80         \$ 33.80         \$ 1.00         3.1%           Corporate - 50% 2 unit DD         Y         \$ 19.10 <td>• • •</td> <td></td> <td></td> <td></td> <td>_</td> <td></td> <td>•</td> <td></td>	• • •				_		•	
Community Group/Swim/Spa/Sauna	, ,		_		_		•	
Corporate - 20% 1 unit DD         Y         \$ 30.60         \$ 31.50         \$0.90         2.9%           Corporate - 20% 2 unit DD         Y         \$ 37.20         \$ 38.30         \$1.10         3.0%           Corporate - 20% 3 unit DD         Y         \$ 43.70         \$ 38.30         \$1.10         3.0%           Corporate - 30% 1 unit DD         Y         \$ 26.70         \$ 27.50         \$0.80         3.0%           Corporate - 30% 2 unit DD         Y         \$ 32.60         \$ 33.60         \$1.00         3.1%           Corporate - 30% 3 unit DD         Y         \$ 38.20         \$ 39.35         \$1.15         3.0%           Corporate - 40% 1 unit DD         Y         \$ 22.90         \$ 23.60         \$ 5.70         \$ 2.70           Corporate - 40% 2 unit DD         Y         \$ 27.90         \$ 28.70         \$ 0.80         2.9%           Corporate - 40% 2 unit DD         Y         \$ 27.90         \$ 28.70         \$ 0.80         2.9%           Corporate - 40% 2 unit DD         Y         \$ 12.20         \$ 23.60         \$ 33.80         \$ 51.00         3.0%           Corporate - 50% 2 unit DD         Y         \$ 12.30         \$ 28.70         \$ 0.80         2.9%           Direct Debt Joining Fee         Y					•			
Corporate - 20% 2 unit DD         Y         \$ 37.20         \$ 38,30         \$1.10         3.0%           Corporate - 20% 3 unit DD         Y         \$ 43.70         \$ 45,00         \$1.30         3.0%           Corporate - 20% 3 unit DD         Y         \$ 26,70         \$27,50         \$0.88         3.0%           Corporate - 30% 2 unit DD         Y         \$ 32,60         \$ 33,60         \$1.00         3.1%           Corporate - 30% 3 unit DD         Y         \$ 38.20         \$39,35         \$1.15         3.0%           Corporate - 40% 1 unit DD         Y         \$ 22,90         \$ 23,60         \$0.70         3.1%           Corporate - 40% 2 unit DD         Y         \$ 27,90         \$ 28,70         \$0.80         2.9%           Corporate - 40% 3 unit DD         Y         \$ 32.80         \$ 33.80         \$1.00         3.0%           Corporate - 50% 2 unit DD         Y         \$ 19.10         \$ 19.70         \$0.60         3.1%           Corporate - 50% 2 unit DD         Y         \$ 23.30         \$ 24.00         \$0.70         3.0%           Corporate - 50% 3 unit DD         Y         \$ 27.30         \$ 28.10         \$0.80         2.9%           Direct Debit Joining Fee         Y         \$ 50.00         \$ 5					_			
Corporate - 20% 3 unit DD         Y         \$ 43.70         \$ 45.00         \$1.30         3.0%           Corporate - 30% 1 unit DD         Y         \$ 26.70         \$ 27.50         \$50.80         3.0%           Corporate - 30% 2 unit DD         Y         \$ 32.60         \$ 33.60         \$1.00         3.1%           Corporate - 30% 3 unit DD         Y         \$ 32.60         \$ 39.935         \$1.15         3.0%           Corporate - 40% 1 unit DD         Y         \$ 22.90         \$ 23.60         \$0.70         3.1%           Corporate - 40% 2 unit DD         Y         \$ 27.90         \$ 28.70         \$0.80         2.9%           Corporate - 40% 3 unit DD         Y         \$ 32.80         \$ 33.80         \$1.00         3.0%           Corporate - 40% 3 unit DD         Y         \$ 19.10         \$ 19.70         \$0.60         3.1%           Corporate - 50% 1 unit DD         Y         \$ 19.10         \$ 19.70         \$0.60         3.1%           Corporate - 50% 2 unit DD         Y         \$ 27.30         \$ 24.00         \$0.70         3.0%           Corporate - 50% 3 unit DD         Y         \$ 27.30         \$ 28.10         \$0.00         \$0.00         \$0.00         \$0.00         \$0.00         \$0.00         \$0.00					_			
Corporate - 30% 1 unit DD         Y         \$ 26.70         \$ 27.50         \$0.80         3.0%           Corporate - 30% 2 unit DD         Y         \$ 32.60         \$ 33.60         \$ 51.00         3.1%           Corporate - 30% 3 unit DD         Y         \$ 38.20         \$ 39.35         \$ \$1.15         3.0%           Corporate - 40% 1 unit DD         Y         \$ 22.90         \$ 23.60         \$0.70         3.1%           Corporate - 40% 2 unit DD         Y         \$ 27.90         \$ 28.70         \$0.80         2.9%           Corporate - 40% 3 unit DD         Y         \$ 32.80         \$ 33.80         \$ 51.00         3.0%           Corporate - 40% 3 unit DD         Y         \$ 19.10         \$ 19.70         \$ 0.60         3.1%           Corporate - 50% 1 unit DD         Y         \$ 19.10         \$ 19.70         \$ 0.60         3.1%           Corporate - 50% 2 unit DD         Y         \$ 23.30         \$ 24.00         \$ 0.70         3.0%           Corporate - 50% 3 unit DD         Y         \$ 27.30         \$ 28.10         \$ 0.80         2.9%           Direct Debit Joining Fee         Y         \$ 50.00         \$ 50.00         \$ 0.00         0.0%           General - 1 unit D         Y         \$ 17.00         <		_					•	
Corporate - 30% 2 unit DD         Y         \$ 32.60         \$ 33.60         \$ 1.00         3.1%           Corporate - 30% 3 unit DD         Y         \$ 38.20         \$ 39.35         \$ 51.15         3.0%           Corporate - 40% 1 unit DD         Y         \$ 22.90         \$ 23.60         \$ 0.70         3.1%           Corporate - 40% 2 unit DD         Y         \$ 22.90         \$ 23.60         \$ 0.70         3.1%           Corporate - 40% 3 unit DD         Y         \$ 32.80         \$ 33.80         \$ 1.00         3.0%           Corporate - 50% 1 unit DD         Y         \$ 19.10         \$ 19.70         \$ 50.60         3.1%           Corporate - 50% 2 unit DD         Y         \$ 23.30         \$ 24.00         \$ 0.70         3.0%           Corporate - 50% 3 unit DD         Y         \$ 23.30         \$ 24.00         \$ 0.70         3.0%           Corporate - 50% 3 unit DD         Y         \$ 27.30         \$ 28.10         \$ 0.80         2.9%           Direct Debit Joining Fee         Y         \$ 50.00         \$ 50.00         \$ 0.00         0.0%           General - 1 unit DD         Y         \$ 38.20         \$ 39.40         \$ 1.20         3.1%           General - 1 unit 3 months         Y         \$ 382.0								
Corporate - 30% 3 unit DD         Y         \$ 38.20         \$ 39.35         \$1.15         3.0%           Corporate - 40% 1 unit DD         Y         \$ 22.90         \$ 23.60         \$0.70         3.1%           Corporate - 40% 2 unit DD         Y         \$ 27.90         \$ 28.70         \$0.80         2.9%           Corporate - 40% 3 unit DD         Y         \$ 27.90         \$ 33.80         \$1.00         3.0%           Corporate - 50% 1 unit DD         Y         \$ 19.10         \$ 19.70         \$0.60         3.1%           Corporate - 50% 2 unit DD         Y         \$ 23.30         \$ 24.00         \$0.70         3.0%           Corporate - 50% 3 unit DD         Y         \$ 27.30         \$ 28.10         \$0.80         2.9%           Gorporate - 50% 3 unit DD         Y         \$ 27.30         \$ 28.10         \$0.80         2.9%           Gorporate - 50% 3 unit DD         Y         \$ 27.30         \$ 28.10         \$0.80         2.9%           Gorporate - 50% 3 unit DD         Y         \$ 27.30         \$ 28.10         \$0.80         2.9%           Gorporate - 50% 3 unit DD         Y         \$ 38.20         \$ 3.00         \$0.00         0.0%           Greenal - 2 unit D         Y         \$ 38.20         \$ 39.40<		-						
Corporate - 40% 1 unit DD         Y         \$ 22.90         \$ 23.60         \$0.70         3.1%           Corporate - 40% 2 unit DD         Y         \$ 27.90         \$ 28.70         \$0.80         2.9%           Corporate - 40% 3 unit DD         Y         \$ 32.80         \$ 33.80         \$1.00         3.0%           Corporate - 50% 1 unit DD         Y         \$ 19.10         \$ 19.70         \$ 6.60         3.1%           Corporate - 50% 2 unit DD         Y         \$ 23.30         \$ 24.00         \$0.70         3.0%           Corporate - 50% 3 unit DD         Y         \$ 27.30         \$ 28.10         \$0.80         2.9%           Direct Debit Joining Fee         Y         \$ 50.00         \$ 50.00         \$0.00         0.0%           Group Swim         Y         \$ 17.00         \$ 17.50         \$ 50.00         \$0.00         0.0%           General -1 unit DD         Y         \$ 38.20         \$ 39.40         \$1.20         3.1%           General -1 unit 3 months         Y         \$ 321.15         \$ 30.80         \$9.65         3.0%           General -1 unit 4 months         Y         \$ 596.35         \$ 614.30         \$17.95         3.0%           General -2 units 3 months         Y         \$ 916.80		_			_			
Corporate - 40% 2 unit DD         Y         \$ 27.90         \$ 28.70         \$0.80         2.9%           Corporate - 40% 3 unit DD         Y         \$ 32.80         \$ 33.80         \$1.00         3.0%           Corporate - 50% 1 unit DD         Y         \$ 19.10         \$ 19.70         \$0.60         3.1%           Corporate - 50% 2 unit DD         Y         \$ 23.30         \$ 24.00         \$0.70         3.0%           Corporate - 50% 3 unit DD         Y         \$ 27.30         \$ 28.10         \$0.80         2.9%           Direct Debit Joining Fee         Y         \$ 50.00         \$ 50.00         \$0.00         0.0%           Group Swim         Y         \$ 17.00         \$ 17.50         \$0.50         2.9%           General - 1 unit DD         Y         \$ 38.20         \$ 39.40         \$1.20         3.1%           General - 1 unit 3 months         Y         \$ 321.15         \$ 330.80         \$9.65         3.0%           General - 1 unit 1 months         Y         \$ 916.80         \$ 944.30         \$27.50         3.0%           General - 2 units 3 months         Y         \$ 916.80         \$ 944.30         \$27.50         3.0%           General - 2 units DD         Y         \$ 46.45         \$ 47.90		Υ					•	
Corporate - 50% 1 unit DD         Y         \$ 19.10         \$ 19.70         \$0.60         3.1%           Corporate - 50% 2 unit DD         Y         \$ 23.30         \$ 24.00         \$0.70         3.0%           Corporate - 50% 3 unit DD         Y         \$ 27.30         \$ 28.10         \$0.80         2.9%           Direct Debit Joining Fee         Y         \$ 50.00         \$ 50.00         \$0.00         0.0%           Group Swim         Y         \$ 17.00         \$ 17.50         \$0.50         2.9%           General - 1 unit DD         Y         \$ 38.20         \$ 39.40         \$1.20         3.1%           General - 1 unit 3 months         Y         \$ 321.15         \$ 330.80         \$9.65         3.0%           General - 1 unit 16 months         Y         \$ 596.35         \$ 614.30         \$17.95         3.0%           General - 1 unit 12 months         Y         \$ 9916.80         \$ 944.30         \$27.50         3.0%           General - 2 units 3 months         Y         \$ 389.85         \$ 401.60         \$11.75         3.0%           General - 2 units 6 months         Y         \$ 46.45         \$ 47.90         \$1.45         3.1%           General - 2 units 12 months         Y         \$ 1,140.5         \$		Υ	\$	27.90	\$	28.70	\$0.80	2.9%
Corporate - 50% 2 unit DD         Y         \$ 23.30         \$ 24.00         \$0.70         3.0%           Corporate - 50% 3 unit DD         Y         \$ 27.30         \$ 28.10         \$0.80         2.9%           Direct Debit Joining Fee         Y         \$ 50.00         \$ 50.00         \$0.00         0.0%           Group Swim         Y         \$ 17.00         \$ 17.50         \$0.50         2.9%           General - 1 unit DD         Y         \$ 38.20         \$ 39.40         \$1.20         3.1%           General - 1 unit 3 months         Y         \$ 321.15         \$ 330.80         \$9.65         3.0%           General - 1 unit 6 months         Y         \$ 596.35         \$ 614.30         \$17.95         3.0%           General - 2 units 12 months         Y         \$ 916.80         \$ 944.30         \$27.50         3.0%           General - 2 units 3 months         Y         \$ 389.85         \$ 401.60         \$11.75         3.0%           General - 2 units DD         Y         \$ 46.45         \$ 47.90         \$1.45         3.1%           General - 2 units 12 months         Y         \$ 724.10         \$ 745.80         \$21.70         3.0%           General - 3 units DD         Y         \$ 54.60         \$ 56.30	Corporate - 40% 3 unit DD	Υ	\$	32.80	\$	33.80	\$1.00	3.0%
Corporate - 50% 3 unit DD         Y         \$ 27.30         \$ 28.10         \$0.80         2.9%           Direct Debit Joining Fee         Y         \$ 50.00         \$ 50.00         \$0.00         0.0%           Group Swim         Y         \$ 17.00         \$ 17.50         \$0.50         2.9%           General - 1 unit DD         Y         \$ 38.20         \$ 39.40         \$1.20         3.1%           General - 1 unit 3 months         Y         \$ 321.15         \$ 330.80         \$9.65         3.0%           General - 1 unit 6 months         Y         \$ 596.35         \$ 614.30         \$17.95         3.0%           General - 2 units 6 months         Y         \$ 916.80         \$ 944.30         \$27.50         3.0%           General - 2 units 3 months         Y         \$ 389.85         \$ 401.60         \$11.75         3.0%           General - 2 units 6 months         Y         \$ 46.45         \$ 47.90         \$1.45         3.1%           General - 2 units 6 months         Y         \$ 724.10         \$ 745.80         \$21.70         3.0%           General - 3 units 6 months         Y         \$ 1,114.05         \$ 1,147.50         \$33.45         3.0%           General - 3 units 12 months         Y         \$ 458.75	Corporate - 50% 1 unit DD	Υ	\$	19.10	\$	19.70	\$0.60	3.1%
Direct Debit Joining Fee         Y         \$ 50.00         \$ 50.00         \$ 0.00         0.0%           Group Swim         Y         \$ 17.00         \$ 17.50         \$0.50         2.9%           General - 1 unit DD         Y         \$ 38.20         \$ 39.40         \$1.20         3.1%           General - 1 unit 3 months         Y         \$ 321.15         \$ 330.80         \$9.65         3.0%           General - 1 unit 6 months         Y         \$ 596.35         \$ 614.30         \$17.95         3.0%           General - 1 unit 12 months         Y         \$ 916.80         \$ 944.30         \$27.50         3.0%           General - 2 units 3 months         Y         \$ 389.85         \$ 401.60         \$11.75         3.0%           General - 2 units 3 months         Y         \$ 46.45         \$ 47.90         \$1.45         3.1%           General - 2 units 6 months         Y         \$ 724.10         \$ 745.80         \$21.70         3.0%           General - 2 units 12 months         Y         \$ 1,114.05         \$ 1,147.50         \$33.45         3.0%           General - 3 units 12 months         Y         \$ 458.75         \$ 472.60         \$13.85         3.0%           General - 3 units 6 months         Y         \$ 851.80	Corporate - 50% 2 unit DD	Υ	\$	23.30	\$	24.00	\$0.70	3.0%
Group Swim         Y         \$ 17.00         \$ 17.50         \$0.50         2.9%           General - 1 unit DD         Y         \$ 38.20         \$ 39.40         \$1.20         3.1%           General - 1 unit 3 months         Y         \$ 321.15         \$ 330.80         \$9.65         3.0%           General - 1 unit 6 months         Y         \$ 596.35         \$ 614.30         \$17.95         3.0%           General - 1 unit 12 months         Y         \$ 916.80         \$ 944.30         \$27.50         3.0%           General - 2 units 3 months         Y         \$ 389.85         \$ 401.60         \$11.75         3.0%           General - 2 units DD         Y         \$ 46.45         \$ 47.90         \$1.45         3.1%           General - 2 units 6 months         Y         \$ 724.10         \$ 745.80         \$21.70         3.0%           General - 3 units 12 months         Y         \$ 1,114.05         \$ 1,147.50         \$33.45         3.0%           General - 3 units DD         Y         \$ 458.75         \$ 472.60         \$ 13.25         3.0%           General - 3 units 3 months         Y         \$ 458.75         \$ 472.60         \$ 13.85         3.0%           General - 3 units 6 months         Y         \$ 1,310.65	Corporate - 50% 3 unit DD	Υ		27.30	\$			2.9%
General - 1 unit DD         Y         \$ 38.20         \$ 39.40         \$1.20         3.1%           General - 1 unit 3 months         Y         \$ 321.15         \$ 330.80         \$9.65         3.0%           General - 1 unit 6 months         Y         \$ 596.35         \$ 614.30         \$17.95         3.0%           General - 1 unit 12 months         Y         \$ 916.80         \$ 944.30         \$27.50         3.0%           General - 2 units 3 months         Y         \$ 389.85         \$ 401.60         \$11.75         3.0%           General - 2 units DD         Y         \$ 46.45         \$ 47.90         \$1.45         3.1%           General - 2 units 6 months         Y         \$ 724.10         \$ 745.80         \$21.70         3.0%           General - 3 units 12 months         Y         \$ 1,114.05         \$ 1,147.50         \$33.45         3.0%           General - 3 units DD         Y         \$ 458.75         \$ 472.60         \$13.85         3.0%           General - 3 units 3 months         Y         \$ 851.80         \$ 877.40         \$25.60         3.0%           General - 3 units 12 months         Y         \$ 851.80         \$ 877.40         \$25.60         3.0%           General - 3 units 12 months         Y         \$	Direct Debit Joining Fee	Υ		50.00		50.00		0.0%
General - 1 unit 3 months         Y         \$ 321.15         \$ 330.80         \$9.65         3.0%           General - 1 unit 6 months         Y         \$ 596.35         \$ 614.30         \$17.95         3.0%           General - 1 unit 12 months         Y         \$ 916.80         \$ 944.30         \$27.50         3.0%           General - 2 units 3 months         Y         \$ 389.85         \$ 401.60         \$11.75         3.0%           General - 2 units DD         Y         \$ 46.45         \$ 47.90         \$1.45         3.1%           General - 2 units 6 months         Y         \$ 724.10         \$ 745.80         \$21.70         3.0%           General - 2 units 12 months         Y         \$ 1,114.05         \$ 1,147.50         \$33.45         3.0%           General - 3 units 12 months         Y         \$ 54.60         \$ 56.30         \$1.70         3.1%           General - 3 units 3 months         Y         \$ 458.75         \$ 472.60         \$13.85         3.0%           General - 3 units 12 months         Y         \$ 851.80         \$ 877.40         \$25.60         3.0%           General - 3 units 12 months         Y         \$ 1,310.65         \$ 1,350.00         \$39.35         3.0%           Group booking > 100 people - additional lifegu	·	Υ					•	
General - 1 unit 6 months         Y         \$ 596.35         \$ 614.30         \$17.95         3.0%           General - 1 unit 12 months         Y         \$ 916.80         \$ 944.30         \$27.50         3.0%           General - 2 units 3 months         Y         \$ 389.85         \$ 401.60         \$11.75         3.0%           General - 2 units DD         Y         \$ 46.45         \$ 47.90         \$1.45         3.1%           General - 2 units 6 months         Y         \$ 724.10         \$ 745.80         \$21.70         3.0%           General - 2 units 12 months         Y         \$ 1,114.05         \$ 1,147.50         \$33.45         3.0%           General - 3 units 12 months         Y         \$ 54.60         \$ 56.30         \$1.70         3.1%           General - 3 units 3 months         Y         \$ 458.75         \$ 472.60         \$13.85         3.0%           General - 3 units 6 months         Y         \$ 851.80         \$ 877.40         \$25.60         3.0%           General - 3 units 12 months         Y         \$ 458.75         \$ 472.60         \$13.85         3.0%           General - 3 units 12 months         Y         \$ 851.80         \$ 877.40         \$25.60         3.0%           General - 3 units 12 months         Y </td <td></td> <td></td> <td></td> <td></td> <td></td> <td></td> <td>•</td> <td></td>							•	
General - 1 unit 12 months         Y         \$ 916.80         \$ 944.30         \$27.50         3.0%           General - 2 units 3 months         Y         \$ 389.85         \$ 401.60         \$11.75         3.0%           General - 2 units DD         Y         \$ 46.45         \$ 47.90         \$1.45         3.1%           General - 2 units 6 months         Y         \$ 724.10         \$ 745.80         \$21.70         3.0%           General - 2 units 12 months         Y         \$ 1,114.05         \$ 1,147.50         \$33.45         3.0%           General - 3 units DD         Y         \$ 54.60         \$ 56.30         \$1.70         3.1%           General - 3 units 3 months         Y         \$ 458.75         \$ 472.60         \$13.85         3.0%           General - 3 units 6 months         Y         \$ 851.80         \$ 877.40         \$25.60         3.0%           General - 3 units 12 months         Y         \$ 1,310.65         \$ 1,350.00         \$39.35         3.0%           General - 3 units 12 months         Y         \$ 40.00         \$ 41.20         \$1.20         3.0%           General - 3 units 12 months         Y         \$ 40.00         \$ 41.20         \$1.20         3.0%           General - 3 units 6 months         Y					_		-	
General - 2 units 3 months         Y         \$ 389.85         \$ 401.60         \$11.75         3.0%           General - 2 units DD         Y         \$ 46.45         \$ 47.90         \$1.45         3.1%           General - 2 units 6 months         Y         \$ 724.10         \$ 745.80         \$21.70         3.0%           General - 2 units 12 months         Y         \$ 1,114.05         \$ 1,147.50         \$33.45         3.0%           General - 3 units DD         Y         \$ 54.60         \$ 56.30         \$1.70         3.1%           General - 3 units 3 months         Y         \$ 458.75         \$ 472.60         \$13.85         3.0%           General - 3 units 6 months         Y         \$ 851.80         \$ 877.40         \$25.60         3.0%           General - 3 units 12 months         Y         \$ 1,310.65         \$ 1,350.00         \$39.35         3.0%           Group booking > 100 people - additional lifeguard         Y         \$ 40.00         \$ 41.20         \$1.20         3.0%           Hydrotherapy Pool         Y         \$ 6.50         \$ 6.70         \$0.20         3.1%           Inflatable Hire - per hour         Y         \$ 64.90         \$ 67.00         \$2.10         3.2%           Motel Adult Swim         Y					_		•	
General - 2 units DD         Y         \$ 46.45         \$ 47.90         \$1.45         3.1%           General - 2 units 6 months         Y         \$ 724.10         \$ 745.80         \$21.70         3.0%           General - 2 units 12 months         Y         \$ 1,114.05         \$ 1,147.50         \$33.45         3.0%           General - 3 units DD         Y         \$ 54.60         \$ 56.30         \$1.70         3.1%           General - 3 units 3 months         Y         \$ 458.75         \$ 472.60         \$13.85         3.0%           General - 3 units 6 months         Y         \$ 851.80         \$ 877.40         \$25.60         3.0%           General - 3 units 12 months         Y         \$ 1,310.65         \$ 1,350.00         \$39.35         3.0%           Group booking > 100 people - additional lifeguard         Y         \$ 40.00         \$ 41.20         \$1.20         3.0%           Hydrotherapy Pool         Y         \$ 6.50         \$ 6.70         \$0.20         3.1%           Inflatable Hire - per hour         Y         \$ 87.55         \$ 90.00         \$2.45         2.8%           Lane Hire - per hour         Y         \$ 64.90         \$ 67.00         \$2.10         3.2%           Motel Adult Swim         Y         \$ 3.								
General - 2 units 6 months         Y         \$ 724.10         \$ 745.80         \$21.70         3.0%           General - 2 units 12 months         Y         \$ 1,114.05         \$ 1,147.50         \$33.45         3.0%           General - 3 units DD         Y         \$ 54.60         \$ 56.30         \$1.70         3.1%           General - 3 units 3 months         Y         \$ 458.75         \$ 472.60         \$13.85         3.0%           General - 3 units 6 months         Y         \$ 851.80         \$ 877.40         \$25.60         3.0%           General - 3 units 12 months         Y         \$ 1,310.65         \$ 1,350.00         \$39.35         3.0%           Group booking > 100 people - additional lifeguard         Y         \$ 40.00         \$ 41.20         \$1.20         3.0%           Hydrotherapy Pool         Y         \$ 6.50         \$ 6.70         \$0.20         3.1%           Inflatable Hire - per hour         Y         \$ 87.55         \$ 90.00         \$2.45         2.8%           Lane Hire - per hour         Y         \$ 64.90         \$ 67.00         \$2.10         3.2%           Motel Adult Swim         Y         \$ 3.30         \$ 3.40         \$0.10         3.0%								
General - 2 units 12 months         Y         \$ 1,114.05         \$ 1,147.50         \$33.45         3.0%           General - 3 units DD         Y         \$ 54.60         \$ 56.30         \$1.70         3.1%           General - 3 units 3 months         Y         \$ 458.75         \$ 472.60         \$13.85         3.0%           General - 3 units 6 months         Y         \$ 851.80         \$ 877.40         \$25.60         3.0%           General - 3 units 12 months         Y         \$ 1,310.65         \$ 1,350.00         \$39.35         3.0%           Group booking > 100 people - additional lifeguard         Y         \$ 40.00         \$ 41.20         \$1.20         3.0%           Hydrotherapy Pool         Y         \$ 6.50         \$ 6.70         \$0.20         3.1%           Inflatable Hire - per hour         Y         \$ 87.55         \$ 90.00         \$2.45         2.8%           Lane Hire - per hour         Y         \$ 64.90         \$ 67.00         \$2.10         3.2%           Motel Adult Swim         Y         \$ 3.30         \$ 3.40         \$0.10         3.0%								
General - 3 units DD         Y         \$ 54.60         \$ 56.30         \$1.70         3.1%           General - 3 units 3 months         Y         \$ 458.75         \$ 472.60         \$13.85         3.0%           General - 3 units 6 months         Y         \$ 851.80         \$ 877.40         \$25.60         3.0%           General - 3 units 12 months         Y         \$ 1,310.65         \$ 1,350.00         \$39.35         3.0%           Group booking > 100 people - additional lifeguard         Y         \$ 40.00         \$ 41.20         \$1.20         3.0%           Hydrotherapy Pool         Y         \$ 6.50         \$ 6.70         \$0.20         3.1%           Inflatable Hire - per hour         Y         \$ 87.55         \$ 90.00         \$2.45         2.8%           Lane Hire - per hour         Y         \$ 64.90         \$ 67.00         \$2.10         3.2%           Motel Adult Swim         Y         \$ 5.20         \$ 5.40         \$0.20         3.8%           Motel Child Swim         Y         \$ 3.30         \$ 3.40         \$0.10         3.0%								
General - 3 units 3 months         Y         \$ 458.75         \$ 472.60         \$13.85         3.0%           General - 3 units 6 months         Y         \$ 851.80         \$ 877.40         \$25.60         3.0%           General - 3 units 12 months         Y         \$ 1,310.65         \$ 1,350.00         \$39.35         3.0%           Group booking > 100 people - additional lifeguard         Y         \$ 40.00         \$ 41.20         \$1.20         3.0%           Hydrotherapy Pool         Y         \$ 6.50         \$ 6.70         \$0.20         3.1%           Inflatable Hire - per hour         Y         \$ 87.55         \$ 90.00         \$2.45         2.8%           Lane Hire - per hour         Y         \$ 64.90         \$ 67.00         \$2.10         3.2%           Motel Adult Swim         Y         \$ 5.20         \$ 5.40         \$0.20         3.8%           Motel Child Swim         Y         \$ 3.30         \$ 3.40         \$0.10         3.0%								
General - 3 units 6 months         Y         \$ 851.80         \$ 877.40         \$25.60         3.0%           General - 3 units 12 months         Y         \$ 1,310.65         \$ 1,350.00         \$39.35         3.0%           Group booking > 100 people - additional lifeguard         Y         \$ 40.00         \$ 41.20         \$1.20         3.0%           Hydrotherapy Pool         Y         \$ 6.50         \$ 6.70         \$0.20         3.1%           Inflatable Hire - per hour         Y         \$ 87.55         \$ 90.00         \$2.45         2.8%           Lane Hire - per hour         Y         \$ 64.90         \$ 67.00         \$2.10         3.2%           Motel Adult Swim         Y         \$ 5.20         \$ 5.40         \$0.20         3.8%           Motel Child Swim         Y         \$ 3.30         \$ 3.40         \$0.10         3.0%								
General - 3 units 12 months         Y         \$ 1,310.65         \$ 1,350.00         \$39.35         3.0%           Group booking > 100 people - additional lifeguard         Y         \$ 40.00         \$ 41.20         \$1.20         3.0%           Hydrotherapy Pool         Y         \$ 6.50         \$ 6.70         \$0.20         3.1%           Inflatable Hire - per hour         Y         \$ 87.55         \$ 90.00         \$2.45         2.8%           Lane Hire - per hour         Y         \$ 64.90         \$ 67.00         \$2.10         3.2%           Motel Adult Swim         Y         \$ 5.20         \$ 5.40         \$0.20         3.8%           Motel Child Swim         Y         \$ 3.30         \$ 3.40         \$0.10         3.0%					<del>-</del>			
Group booking > 100 people - additional lifeguard         Y         \$ 40.00         \$ 41.20         \$1.20         3.0%           Hydrotherapy Pool         Y         \$ 6.50         \$ 6.70         \$0.20         3.1%           Inflatable Hire - per hour         Y         \$ 87.55         \$ 90.00         \$2.45         2.8%           Lane Hire - per hour         Y         \$ 64.90         \$ 67.00         \$2.10         3.2%           Motel Adult Swim         Y         \$ 5.20         \$ 5.40         \$0.20         3.8%           Motel Child Swim         Y         \$ 3.30         \$ 3.40         \$0.10         3.0%								
Hydrotherapy Pool         Y         \$         6.50         \$         6.70         \$0.20         3.1%           Inflatable Hire - per hour         Y         \$         87.55         \$         90.00         \$2.45         2.8%           Lane Hire - per hour         Y         \$         64.90         \$         67.00         \$2.10         3.2%           Motel Adult Swim         Y         \$         5.20         \$         5.40         \$0.20         3.8%           Motel Child Swim         Y         \$         3.30         \$         3.40         \$0.10         3.0%					_			
Lane Hire - per hour         Y         \$         64.90         \$         67.00         \$2.10         3.2%           Motel Adult Swim         Y         \$         5.20         \$         5.40         \$0.20         3.8%           Motel Child Swim         Y         \$         3.30         \$         3.40         \$0.10         3.0%					\$			
Motel Adult Swim         Y         \$         5.20         \$         5.40         \$0.20         3.8%           Motel Child Swim         Y         \$         3.30         \$         3.40         \$0.10         3.0%					_			
Motel Child Swim Y \$ 3.30 \$ 3.40 \$0.10 3.0%	·	Υ			\$	67.00		3.2%
	Motel Adult Swim	Υ	\$	5.20	\$	5.40	\$0.20	3.8%
Motel Family Swim Y \$ 13.50 \$ 13.90 \$0.40 3.0%	Motel Child Swim	Υ	\$	3.30	\$	3.40	\$0.10	3.0%
	Motel Family Swim	Υ	\$	13.50	\$	13.90	\$0.40	3.0%

Motel Hydro pool	Description of Fees and Charges	CCT	2	2018/2019	2	2019/2020	Mantagas	Maniana
Motel Hydro pool		GST		Fee		Fee	Variance	Variance
Motel Swim/Spa/Sunar   Y		T/IN		Inc GST		Inc GST	(\$)	(%)
Motel Swift/Spa/Sauna Upgrade	Motel Hydro pool	Υ	_	5.25	\$	5.40	\$0.15	2.9%
Off Peak - L unit DD         Y         \$ 19,10         \$ 19,70         \$0,60         3.1%           Off Feak - L unit G months         Y         \$ 196,00         \$ 307,10         \$9,10         3.1%           Off Feak - L unit G months         Y         \$ 298,00         \$ 307,10         \$9,10         3.1%           Off Feak - L unit 12 months         Y         \$ 298,00         \$ 307,10         \$9,10         3.1%           Off Feak - L unit 12 months         Y         \$ 195,00         \$ 200,80         \$58,00         3.0%           Off Peak - L unit 3 months         Y         \$ 195,00         \$ 200,80         \$58,00         3.0%           Off Peak - L unit 5 months         Y         \$ 557,00         \$ 573,70         \$167,00         3.0%           Off Peak - L units 12 months         Y         \$ 557,00         \$ 573,70         \$167,00         3.0%           Off Peak - S units 12 months         Y         \$ 557,00         \$ 573,00         \$58,00         3.0%           Off Peak - S units 12 months         Y         \$ 229,40         \$ 236,30         \$59,00         3.0%           Off Peak - S units 12 months         Y         \$ 229,40         \$ 236,30         \$50,00         3.0%           Off Peak - S units 12 months	Motel Swim/Spa/Sauna	Υ		8.35	\$	8.60	\$0.25	3.0%
Fig.   Fig.   16,060   16,540   54,80   3,0%   16,060   16,540   54,80   3,0%   16,060   3,071   59,30   3,1%   15,060   3,15%   3,071   59,30   3,15%   3,071   59,30   3,15%   3,071   59,30   3,15%   3,071   59,30   3,071   3,15%   3,071   3,15%   3,075   3,0	Motel Swim/Spa/Sauna Upgrade	Υ		3.20	\$	3.30	\$0.10	3.1%
Off Feek - 1 unit 6 months         Y         \$ 299.00         \$ 307.10         \$9.10         3.1%           Off Feek - 2 units 2 months         Y         \$ 458.40         \$ 472.20         \$ 138.80         3.0%           Off Feek - 2 units 3 months         Y         \$ 195.00         \$ 209.80         \$5.80         3.0%           Off Feek - 2 units 6 months         Y         \$ 195.00         \$ 209.80         \$5.80         3.0%           Off Feek - 2 units 6 months         Y         \$ 195.00         \$ 573.70         \$ 16.70         3.0%           Off Feek - 2 units 12 months         Y         \$ 575.00         \$ 573.70         \$ 16.70         3.0%           Off Feek - 3 units 12 months         Y         \$ 527.00         \$ 73.70         \$ 16.70         3.0%           Off Feek - 3 units 6 months         Y         \$ 229.40         \$ 236.30         \$ 569.0         3.0%           Off Feek - 3 units 6 months         Y         \$ 425.90         \$ 438.70         \$ 128.0         3.0%           Off Feek - 3 units 6 months         Y         \$ 425.90         \$ 438.70         \$ 128.0         3.0%           Off Feek - 3 units 12 months         Y         \$ 655.20         \$ 675.00         \$ 198.0         3.0%           Off Feek - 3 units 12 mon	Off Peak - 1 unit DD	Υ	\$	19.10	\$	19.70	\$0.60	3.1%
Off Peak - 1 unit 12 months         Y         \$ 458.40         \$ 472.20         \$13.80         3.0%           Off Peak - 2 units DD         Y         \$ 23.20         \$23.00         \$0.70         3.0%           Off Peak - 2 units of months         Y         \$ 195.00         \$ 200.80         \$5.70         3.0%           Off Peak - 2 units of months         Y         \$ 362.00         \$ 372.90         \$10.90         3.0%           Off Peak - 2 units 12 months         Y         \$ 557.00         \$ 577.30         \$ 10.90         3.0%           Off Peak - 3 units 12 months         Y         \$ 273.00         \$ 281.01         \$0.80         2.2%           Off Peak - 3 units 6 months         Y         \$ 425.90         \$ 438.70         \$12.80         3.0%           Off Peak - 3 units 6 months         Y         \$ 455.90         \$ 438.70         \$12.80         3.0%           Off Peak - 3 units 6 months         Y         \$ 655.20         \$ 675.00         \$19.80         3.0%           Off Peak - 3 units 6 months         Y         \$ 655.20         \$ 675.00         \$19.80         3.0%           Off Peak - 2 units 7 months         Y         \$ 425.90         \$ 438.70         \$12.00         \$10.10         \$10.00         \$10.00         \$10.00 </td <td>Off Peak - 1 unit 3 months</td> <td>Υ</td> <td>\$</td> <td>160.60</td> <td>\$</td> <td>165.40</td> <td>\$4.80</td> <td>3.0%</td>	Off Peak - 1 unit 3 months	Υ	\$	160.60	\$	165.40	\$4.80	3.0%
Off Peak - 2 units DD         Y         \$ 135.20         \$ 23.00         \$ 50.70         3.0%           Off Peak - 2 units 3 months         Y         \$ 195.00         \$ 200.80         \$58.00         3.0%           Off Peak - 2 units 12 months         Y         \$ 362.00         \$ 377.90         \$ 10.90         3.0%           Off Peak - 2 units 12 months         Y         \$ 557.00         \$ 573.70         \$ 16.70         3.0%           Off Peak - 2 units 12 months         Y         \$ 273.00         \$ 281.01         \$ 30.80         2.9%           Off Peak - 3 units 5 months         Y         \$ 229.40         \$ 236.30         \$ 56.90         3.0%           Off Peak - 3 units 6 months         Y         \$ 425.90         \$ 438.70         \$ 51.00         \$ 30.0%           Off Peak - 3 units 12 months         Y         \$ 655.20         \$ 675.00         \$ 91.90         3.0%           Outdoor Pool Membership 1/2 price Child Swim         Y         \$ 2.10         \$ 2.20         \$ 50.10         4.8%           Outdoor Pool Membership 1/2 price Adult Swim         Y         \$ 3.00         \$ 3.30         \$ 50.00         2.4%           Outdoor Pool Membership 1/2 price Wydro Pool Swim         Y         \$ 8.50         \$ 8.70         \$ 50.00         2.24	Off Peak - 1 unit 6 months	Υ		298.00	\$	307.10	\$9.10	3.1%
Off Peak - 2 units 3 months         Y         \$         \$19500         \$         200.80         \$5.80         3.0%           Off Peak - 2 units 12 months         Y         \$         \$362.00         \$372.90         \$10.90         3.0%           Off Peak - 2 units 12 months         Y         \$577.00         \$757.70         \$16.70         3.0%           Off Peak - 3 units 5 Donths         Y         \$773.00         \$281.00         \$50.80         2.9%           Off Peak - 3 units 6 months         Y         \$475.90         \$488.70         \$12.80         3.0%           Off Peak - 3 units 6 months         Y         \$455.90         \$488.70         \$12.80         3.0%           Off Peak - 3 units 6 months         Y         \$455.20         \$675.00         \$19.80         2.0%           Outdoor Pool Membership 1/2 price Child Swim         Y         \$655.20         \$675.00         \$19.80         2.0%           Outdoor Pool Membership 1/2 price Group Swim         Y         \$3.20         \$3.30         \$0.10         3.1%           Outdoor Pool Membership 1/2 price Group Swim         Y         \$3.50         \$6.70         \$0.20         2.4%           Outdoor Pool Membership 1/2 price Swim/Spa/Ssuna         Y         \$1.20         \$5.00         \$0.20	Off Peak - 1 unit 12 months	Υ			\$	472.20		3.0%
Off Feak - 2 units 1 months         Y         \$ 362.00         \$ 372.90         \$10.90         3.0%           Off Peak - 2 units 12 months         Y         \$ 557.00         \$ 573.70         \$15.70         3.0%           Off Peak - 3 units DD         Y         \$ 273.00         \$ 28.10         \$0.80         2.9%           Off Peak - 3 units 3 months         Y         \$ 2294.00         \$ 236.30         \$6.90         3.0%           Off Peak - 3 units 6 months         Y         \$ 245.90         \$ 438.70         \$12.80         3.0%           Off Peak - 3 units 12 months         Y         \$ 655.20         \$ 675.00         \$19.80         3.0%           Outdoor Pool Membership 1/2 price Ghild Swim         Y         \$ 10.90         \$ 2.20         \$ 0.01         4.8%           Outdoor Pool Membership 1/2 price Group Swim         Y         \$ 3.20         \$ 3.30         \$0.10         3.4%           Outdoor Pool Membership 1/2 price Group Swim         Y         \$ 3.30         \$ 3.01         3.0%           Outdoor Pool Membership 1/2 price Group Swim         Y         \$ 3.50         \$ 8.70         \$ 50.20         2.4%           Outdoor Pool Membership 1/2 price Group Swim         Y         \$ 3.20         \$ 5.40         \$ 50.20         2.4%	Off Peak - 2 units DD	Υ		23.20	\$	23.90	\$0.70	3.0%
Off Peak - 2 units 12 months         Y         \$ 557.00         \$ 73.70         \$16.70         3.0%           Off Peak - 3 units 5 months         Y         \$ 273.00         \$ 281.00         \$0.80         2.9%           Off Peak - 3 units 5 months         Y         \$ 229.40         \$ 236.30         \$6.90         3.0%           Off Peak - 3 units 6 months         Y         \$ 425.90         \$ 438.70         \$12.80         3.0%           Off Peak - 3 units 6 months         Y         \$ 655.20         \$675.00         \$19.80         3.0%           Outdoor Pool Membership 1/2 price child Swim         Y         \$ 2.10         \$ 2.20         \$0.10         4.8%           Outdoor Pool Membership 1/2 price Group Swim         Y         \$ 8.50         \$ 8.70         \$0.20         2.4%           Outdoor Pool Membership 1/2 price Group Swim         Y         \$ 8.50         \$ 8.70         \$0.20         2.3%           Outdoor Pool Membership 1/2 price Swim/Spa/Sauna         Y         \$ 1.32         \$ 3.40         \$0.10         3.0%           Over 60s - 1 unit 0 D         Y         \$ 2.29 \$         \$ 23.60         \$0.65         2.8%           Over 60s - 1 unit 1 2 months         Y         \$ 192.70         \$ 198.50         \$ 58.80         3.0%	Off Peak - 2 units 3 months	Υ		195.00	\$	200.80	\$5.80	3.0%
Off Peak - 3 units DD         Y         \$ 27.30         \$ 28.10         \$0.80         2.9%           Off Peak - 3 units 3 months         Y         \$ 229.40         \$ 236.30         \$0.80         2.9%           Off Peak - 3 units 1 months         Y         \$ 425.90         \$ 488.70         \$12.80         3.0%           Off Peak - 3 units 1 months         Y         \$ 655.20         \$675.00         \$19.80         3.0%           Outdoor Pool Membership 1/2 price dedul Swim         Y         \$ 3.20         \$ 3.30         \$0.10         4.8%           Outdoor Pool Membership 1/2 price doug Swim         Y         \$ 8.50         \$ 8.70         \$0.20         2.4%           Outdoor Pool Membership 1/2 price Bydro Pool Swim         Y         \$ 3.30         \$ 3.40         \$0.10         3.8%           Outdoor Pool Membership 1/2 price Swim/Spa/Sauna         Y         \$ 2.29         \$ 2.36         \$ 5.40         \$0.20         2.4%           Outer 60s - 1 unit 3 months         Y         \$ 192.70         \$ 198.50         \$5.80         3.0%           Over 60s - 2 unit 3 months         Y         \$ 192.70         \$ 198.50         \$5.80         3.0%           Over 60s - 2 unit 5 months         Y         \$ 233.90         \$ 240.50         \$ 20.80         3.0% <td>Off Peak - 2 units 6 months</td> <td>Υ</td> <td></td> <td>362.00</td> <td>\$</td> <td>372.90</td> <td>\$10.90</td> <td>3.0%</td>	Off Peak - 2 units 6 months	Υ		362.00	\$	372.90	\$10.90	3.0%
Off Peak - 3 units 3 months	Off Peak - 2 units 12 months	Υ		557.00	\$	573.70	\$16.70	
Off peak - 3 units 1 0 months	Off Peak - 3 units DD	Υ		27.30	\$		•	
Outdoor Pool Membership 1/2 price Child Swim		Υ					•	
Dutdoor Pool Membership 1/2 price Child Swim		Υ					· ·	3.0%
Outdoor Pool Membership 1/2 price Adult Swim         Y         \$ 3.20         \$ 3.30         \$ 0.10         3.1%           Outdoor Pool Membership 1/2 price Group Swim         Y         \$ 8.50         \$ 8.70         \$ 0.20         2.4%           Outdoor Pool Membership 1/2 price Group Swim         Y         \$ 3.30         \$ 3.40         \$ 0.10         3.0%           Outdoor Pool Membership 1/2 price Swim/Spa/Sauna         Y         \$ 5.20         \$ 5.40         \$ 0.20         3.8%           Over 60s -1 unit DD         Y         \$ 22.95         \$ 23.60         \$ 0.65         2.8%           Over 60s -1 unit B months         Y         \$ 357.80         \$ 368.50         \$ 5.60         \$ 0.65         2.8%           Over 60s -1 unit 12 months         Y         \$ 357.80         \$ 368.50         \$ 56.60         \$ 31.65         3.0%           Over 60s -2 units 12 months         Y         \$ 357.80         \$ 368.50         \$ 56.60         \$ 30.0           Over 60s -2 units 3 months         Y         \$ 27.90         \$ 28.70         \$ 0.80         2.9%           Over 60s -2 units 3 months         Y         \$ 233.90         \$ 240.90         \$ 7.00         3.0%           Over 60s -2 units 2 months         Y         \$ 233.90         \$ 240.90         \$ 2.0<	•						•	
Outdoor Pool Membership 1/2 price Group Swim	1 / 1	Υ			•		•	
Outdoor Pool Membership 1/2 price Hydro Pool Swim         Y         \$ 3.30         \$ 3.40         \$ 5.10         3.0%           Outdoor Pool Membership 1/2 price Swim/Spa/Sauna         Y         \$ 5.20         \$ 5.40         \$ 50.20         3.8%           Over 60s - 1 unit DD         Y         \$ 22.95         \$ 23.60         \$ 50.65         2.8%           Over 60s - 1 unit 3 months         Y         \$ 192.70         \$ 198.50         \$ 58.00         3.0%           Over 60s - 1 unit 16 months         Y         \$ 357.80         \$ 368.50         \$ \$10.70         3.0%           Over 60s - 2 units 0 months         Y         \$ 550.10         \$ \$ 666.60         \$ 16.50         3.0%           Over 60s - 2 units 10 months         Y         \$ 27.90         \$ 28.70         \$ 50.80         2.9%           Over 60s - 2 units 3 months         Y         \$ 233.90         \$ 240.90         \$ 7.00         3.0%           Over 60s - 2 units 6 months         Y         \$ 233.90         \$ 240.90         \$ 7.00         3.0%           Over 60s - 2 units 3 months         Y         \$ 434.45         \$ 447.50         \$ \$ 13.05         3.0%           Over 60s - 3 units 6 months         Y         \$ 668.35         \$ 688.40         \$ 20.05         3.0%		Υ		3.20	\$			3.1%
Outdoor Pool Membership 1/2 price Swim/Spa/Sauna					•		•	
Over 60s - 1 unit DD         Y         \$ 22.95         \$ 23.60         \$ 50.65         2.8%           Over 60s - 1 unit 3 months         Y         192.70         \$ 198.50         \$5.80         3.0%           Over 60s - 1 unit 6 months         Y         \$ 192.70         \$ 198.50         \$5.80         3.0%           Over 60s - 2 units 1 months         Y         \$ 550.10         \$ 566.60         \$ \$16.50         3.0%           Over 60s - 2 units 2 months         Y         \$ 27.90         \$ 28.70         \$ 0.80         2.9%           Over 60s - 2 units 3 months         Y         \$ 27.90         \$ 28.70         \$ 0.80         2.9%           Over 60s - 2 units 3 months         Y         \$ 434.45         \$ 447.50         \$ 13.05         3.0%           Over 60s - 2 units 12 months         Y         \$ 668.35         \$ 688.40         \$ 20.05         3.0%           Over 60s - 3 units 3 months         Y         \$ 275.00         \$ 283.20         \$ 8.20         3.0%           Over 60s - 3 units 3 months         Y         \$ 275.00         \$ 283.20         \$ 8.20         3.0%           Over 60s - 3 units 12 months         Y         \$ 786.40         \$ 810.00         \$ 23.00         \$ 20.05         \$ 2.9%           Over 60s - 3 uni		Υ					· · · · · · · · · · · · · · · · · · ·	
Over 60s - 1 unit 3 months         Y         \$ 192.70         \$ 198.50         \$5.80         3.0%           Over 60s - 1 unit 6 months         Y         \$ 357.80         \$ 368.50         \$10.70         3.0%           Over 60s - 1 unit 12 months         Y         \$ 555.10         \$ 566.60         \$16.50         3.0%           Over 60s - 2 units DD         Y         \$ 27.90         \$ 28.70         \$0.80         2.9%           Over 60s - 2 units 3 months         Y         \$ 233.90         \$ 240.90         \$7.00         3.0%           Over 60s - 2 units 3 months         Y         \$ 434.45         \$447.50         \$13.05         3.0%           Over 60s - 3 units 12 months         Y         \$ 434.45         \$ 434.53         \$13.05         3.0%           Over 60s - 3 units 3 months         Y         \$ 434.45         \$ 33.70         \$0.95         2.9%           Over 60s - 3 units 3 months         Y         \$ 275.00         \$ 283.20         \$8.20         3.0%           Over 60s - 3 units 6 months         Y         \$ 275.00         \$ 283.20         \$8.20         3.0%           Over 60s - 3 units 2 months         Y         \$ 786.40         \$ 10.00         \$23.60         3.0%           Over 60s - 3 units 2 months         Y <td></td> <td>Υ</td> <td></td> <td></td> <td>•</td> <td></td> <td>•</td> <td></td>		Υ			•		•	
Over 60s - 1 unit 6 months         Y         \$ 357.80         \$ 368.50         \$10.70         3.0%           Over 60s - 2 unit 12 months         Y         \$ 550.10         \$ 566.60         \$16.50         3.0%           Over 60s - 2 units DD         Y         \$ 27.90         \$ 28.70         \$0.80         2.9%           Over 60s - 2 units 3 months         Y         \$ 233.90         \$ 240.90         \$7.00         3.0%           Over 60s - 2 units 6 months         Y         \$ 434.45         \$ 447.50         \$13.05         3.0%           Over 60s - 2 units 12 months         Y         \$ 688.35         \$ 688.40         \$20.05         3.0%           Over 60s - 3 units 3 months         Y         \$ 275.00         \$ 233.70         \$0.95         2.9%           Over 60s - 3 units 3 months         Y         \$ 275.00         \$ 283.20         \$8.20         3.0%           Over 60s - 3 units 6 months         Y         \$ 511.01         \$ 526.40         \$15.30         3.0%           Over 60s - 3 units 12 months         Y         \$ 786.40         \$ 810.00         \$23.60         3.0%           Over 60s - 3 units 6 months         Y         \$ 58.00         \$ 8.20         3.0%           Over 60s - 3 units 6 months         Y         \$ 275.	Over 60s - 1 unit DD	Υ				23.60	•	2.8%
Over 60s - 1 unit 12 months         Y         \$ 550.10         \$ 566.60         \$ 516.50         3.0%           Over 60s - 2 units DD         Y         \$ 277.90         \$ 28.70         \$0.80         2.9%           Over 60s - 2 units 3 months         Y         \$ 233.90         \$ 240.90         \$ 7.00         3.0%           Over 60s - 2 units 6 months         Y         \$ 434.45         \$ 447.50         \$ 130.5         3.0%           Over 60s - 2 units 12 months         Y         \$ 668.35         \$ 688.40         \$ 220.05         3.0%           Over 60s - 3 units 3 months         Y         \$ 275.00         \$ 283.20         \$ 82.05         3.0%           Over 60s - 3 units 3 months         Y         \$ 275.00         \$ 283.20         \$ 82.05         3.0%           Over 60s - 3 units 3 months         Y         \$ 275.00         \$ 283.20         \$ 82.05         3.0%           Over 60s - 3 units 10 months         Y         \$ 275.00         \$ 283.20         \$ 82.00         3.0%           Over 60s - 3 units 12 months         Y         \$ 265.00         \$ 283.20         \$ 3.0%           Pensioner Months         Y         \$ 786.40         \$ 810.00         \$ 23.60         3.0%           Pensioner Swim/Spa/Sauna         Y <td< td=""><td>Over 60s - 1 unit 3 months</td><td>Υ</td><td></td><td>192.70</td><td>-</td><td>198.50</td><td>•</td><td>3.0%</td></td<>	Over 60s - 1 unit 3 months	Υ		192.70	-	198.50	•	3.0%
Over 60s - 2 units DD         Y         \$ 27.90         \$ 28,70         \$0.80         2.9%           Over 60s - 2 units 3 months         Y         \$ 233.90         \$ 240.90         \$7.00         3.0%           Over 60s - 2 units 6 months         Y         \$ 434.45         \$ 415.05         \$13.05         3.0%           Over 60s - 2 units 12 months         Y         \$ 668.35         \$ 688.40         \$20.05         3.0%           Over 60s - 3 units 10D         Y         \$ 32.75         \$ 33.70         \$0.95         2.9%           Over 60s - 3 units 3 months         Y         \$ 275.00         \$ 283.20         \$8.20         3.0%           Over 60s - 3 units 6 months         Y         \$ 511.10         \$ 526.40         \$15.30         3.0%           Over 60s - 3 units 12 months         Y         \$ 786.40         \$ 810.00         \$23.60         3.0%           Over 60s - 3 units 12 months         Y         \$ 786.40         \$ 810.00         \$23.60         3.0%           Pensioner Swim/Spa/Sauna Upgrade         Y         \$ 2.65         \$ 2.70         \$0.05         1.9%           Pensioner Adult Swim         Y         \$ 4.00         \$ 4.10         \$0.10         2.5%           Pensioner Hydro Pool         Y         \$ 4					•			
Over 60s - 2 units 3 months         Y         \$ 233.90         \$ 240.90         \$7.00         3.0%           Over 60s - 2 units 16 months         Y         \$ 434.45         \$ 447.50         \$13.05         3.0%           Over 60s - 2 units 12 months         Y         \$ 668.35         \$ 688.40         \$20.05         3.0%           Over 60s - 3 units 10 months         Y         \$ 32.75         \$ 33.70         \$0.95         2.9%           Over 60s - 3 units 3 months         Y         \$ 275.00         \$ 283.20         \$8.20         3.0%           Over 60s - 3 units 3 months         Y         \$ 511.10         \$ 526.40         \$15.30         3.0%           Over 60s - 3 units 6 months         Y         \$ 786.40         \$ 810.00         \$23.60         3.0%           Over 60s - 3 units 12 months         Y         \$ 786.40         \$ 810.00         \$23.60         3.0%           Over 60s - 3 units 3 months         Y         \$ 275.00         \$ 283.20         \$8.20         3.0%           Over 60s - 3 units 6         \$ 100.00         \$ 23.60         3.0%         \$ 265         \$ 2.70         \$ 50.05         1.9%           Pensioner Swim/Spa/Sauna Upgrade         Y         \$ 2.65         \$ 2.70         \$ 50.05         1.9%	Over 60s - 1 unit 12 months	Υ		550.10	_	566.60	\$16.50	
Over 60s - 2 units 6 months         Y         \$ 434.45         \$ 447.50         \$13.05         3.0%           Over 60s - 2 units 12 months         Y         \$ 668.35         \$ 688.40         \$20.05         3.0%           Over 60s - 3 units DD         Y         \$ 32.75         \$ 33.70         \$0.95         2.9%           Over 60s - 3 units 3 months         Y         \$ 275.00         \$ 283.20         \$8.20         3.0%           Over 60s - 3 units 6 months         Y         \$ 511.10         \$ 526.40         \$15.30         3.0%           Over 60s - 3 units 12 months         Y         \$ 786.40         \$ 810.00         \$23.60         3.0%           Over 60s - 3 units 2 months         Y         \$ 786.40         \$ 810.00         \$23.60         3.0%           Over 60s - 3 units 2 months         Y         \$ 2.65         \$ 2.70         \$0.05         1.9%           Pensioner Months         Y         \$ 2.65         \$ 2.70         \$0.05         1.9%           Pensioner Months         Y         \$ 2.65         \$ 2.70         \$0.05         1.9%           Pensioner Hydro Pool         Y         \$ 4.00         \$ 4.10         \$0.10         2.4%           Pensioner Hydro Pool         Y         \$ 4.00         \$ 4.120<	Over 60s - 2 units DD	Y		27.90	\$	28.70	•	
Over 60s - 2 units 12 months         Y         668.35         \$ 688.40         \$20.05         3.0%           Over 60s - 3 units DD         Y         \$ 32.75         \$ 33,70         \$0.95         2.9%           Over 60s - 3 units 3 months         Y         \$ 275.00         \$ 283,20         \$8.20         3.0%           Over 60s - 3 units 6 months         Y         \$ 511.10         \$ 526.40         \$15.30         3.0%           Over 60s - 3 units 12 months         Y         \$ 786.40         \$ 810.00         \$23.60         3.0%           Pensioner Swim Spa/Sauna Upgrade         Y         \$ 2.65         \$ 2.70         \$0.05         1.9%           Pensioner Adult Swim         Y         \$ 2.65         \$ 2.70         \$0.05         1.9%           Pensioner Hydro Pool         Y         \$ 4.00         \$ 4.10         \$0.10         2.5%           Pensioner/Swim/Spa/Sauna         Y         \$ 6.80         \$ 7.00         \$0.20         2.9%           Pensioner/Swim/Spa/Sauna         Y         \$ 4.00         \$ 41.20         \$0.10         2.4%           Pensioner/Swim/Spa/Sauna         Y         \$ 6.80         \$ 7.00         \$0.20         2.9%           Pensioner/Swim/Spa/Sauna         Y         \$ 40.00         \$ 4		_			_		•	
Over 60s - 3 units DD         Y         \$ 32.75         \$ 33.70         \$ 50.95         2.9%           Over 60s - 3 units 3 months         Y         \$ 275.00         \$ 283.20         \$8.20         3.0%           Over 60s - 3 units 12 months         Y         \$ 511.10         \$ 526.40         \$15.30         3.0%           Over 60s - 3 units 12 months         Y         \$ 786.40         \$ 810.00         \$23.60         3.0%           Pensioner Child Swim         Y         \$ 2.65         \$ 2.70         \$0.05         1.9%           Pensioner Swim/Spa/Sauna Upgrade         Y         \$ 2.65         \$ 2.70         \$0.05         1.9%           Pensioner Hydro Pool         Y         \$ 4.00         \$ 4.10         \$0.10         2.5%           Pensioner/Swim/Spa/Sauna         Y         \$ 4.00         \$ 4.10         \$0.10         2.4%           Pensioner/Swim/Spa/Sauna         Y         \$ 4.00         \$ 4.12         \$0.10         2.2%           Pensioner/Swim/Spa/Sauna         Y         \$ 4.00         \$ 41.20         \$0.10         2.2%           Pool Lifeguard - per hour         Y         \$ 40.00         \$ 41.20         \$1.20         3.0%           Promotional Membership - Up         Y         \$ 10.00         \$			_ '		_			
Over 60s - 3 units 3 months         Y         \$ 275.00         \$ 283.20         \$8.20         3.0%           Over 60s - 3 units 6 months         Y         \$ 511.10         \$ 526.40         \$15.30         3.0%           Over 60s - 3 units 12 months         Y         \$ 786.40         \$ 810.00         \$23.60         3.0%           Pensioner Child Swim         Y         \$ 2.65         \$ 2.70         \$0.05         1.9%           Pensioner Swim/Spa/Sauna Upgrade         Y         \$ 2.65         \$ 2.70         \$0.05         1.9%           Pensioner Hydro Pool         Y         \$ 4.00         \$ 4.10         \$0.10         2.5%           Pensioner/Swim/Spa/Sauna         Y         \$ 6.80         \$ 7.00         \$0.20         2.9%           Pool Lifeguard - per hour         Y         \$ 40.00         \$ 41.20         \$0.10         2.4%           Pool Lifeguard - per hour         Y         \$ 40.00         \$ 41.20         \$1.20         3.0%           Promotional Joining Fee         Y         \$ 10.00         \$ 10.00         \$0.00         0.0%           Promotional Membership - Up Front         Y         \$ 30.00         \$ 30.90         \$0.90         3.0%           Promotional Membership - Up Front         Y         \$ 69.70<		_			_		-	
Over 60s - 3 units 6 months         Y         \$ 511.10         \$ 526.40         \$15.30         3.0%           Over 60s - 3 units 12 months         Y         \$ 786.40         \$ 810.00         \$23.60         3.0%           Pensioner Child Swim         Y         \$ 2.65         \$ 2.70         \$0.05         1.9%           Pensioner Swim/Spa/Sauna Upgrade         Y         \$ 2.65         \$ 2.70         \$0.05         1.9%           Pensioner Adult Swim         Y         \$ 4.00         \$ 4.10         \$0.10         2.5%           Pensioner Hydro Pool         Y         \$ 4.10         \$ 4.20         \$0.10         2.4%           Pensioner/Swim/Spa/Sauna         Y         \$ 6.80         \$ 7.00         \$0.20         2.9%           Pool Lifeguard - per hour         Y         \$ 40.00         \$ 41.20         \$1.20         3.0%           Promotional Joining Fee         Y         \$ 10.00         \$ 10.00         \$0.00         0.0%           Promotional Membership - Up Front         Y         \$ 30.00         \$ 30.90         \$0.90         3.0%           Promotional Membership - Up Front         Y         \$ 100.00         \$ 103.00         \$ 30.00         \$ 3.0%           Promotional Membership - Up Front         Y         \$ 60.								_
Over 60s - 3 units 12 months         Y         \$ 786.40         \$ 810.00         \$23.60         3.0%           Pensioner Child Swim         Y         \$ 2.65         \$ 2.70         \$0.05         1.9%           Pensioner Swim/Spa/Sauna Upgrade         Y         \$ 2.65         \$ 2.70         \$0.05         1.9%           Pensioner Adult Swim         Y         \$ 4.00         \$ 4.10         \$0.10         2.5%           Pensioner Hydro Pool         Y         \$ 4.10         \$ 4.20         \$0.10         2.4%           Pensioner/Swim/Spa/Sauna         Y         \$ 6.80         \$ 7.00         \$0.20         2.9%           Pool Lifeguard - per hour         Y         \$ 40.00         \$ 41.20         \$0.10         2.4%           Promotional Joining Fee         Y         \$ 10.00         \$ 10.00         \$0.00         0.0%           Promotional Membership - Up Front         Y         \$ 30.00         \$ 30.90         \$0.90         3.0%           Promotional Membership - Up Front         Y         \$ 100.00         \$ 10.00         \$ 30.00         3.0%           Promotional Membership - Up Front         Y         \$ 69.70         \$ 71.80         \$ 2.10         3.0%           Promotional Membership - Up Front         Y         \$ 60					•			
Pensioner Child Swim         Y         \$ 2.65         \$ 2.70         \$0.05         1.9%           Pensioner Swim/Spa/Sauna Upgrade         Y         \$ 2.65         \$ 2.70         \$0.05         1.9%           Pensioner Adult Swim         Y         \$ 4.00         \$ 4.10         \$0.10         2.5%           Pensioner Hydro Pool         Y         \$ 4.10         \$ 4.20         \$0.10         2.4%           Pensioner/Swim/Spa/Sauna         Y         \$ 6.80         \$ 7.00         \$0.20         2.9%           Pool Lifeguard - per hour         Y         \$ 40.00         \$ 41.20         \$1.20         3.0%           Promotional Joining Fee         Y         \$ 10.00         \$ 10.00         \$0.00         0.0%           Promotional Membership - Up Front         Y         \$ 30.00         \$ 30.90         \$0.90         3.0%           Promotional Membership - Up Front         Y         \$ 100.00         \$ 103.00         \$ 30.00         \$ 3.0%           Promotional Membership - Up Front         Y         \$ 50.00         \$ 51.50         \$ 3.0%           Promotional Membership - Up Front         Y         \$ 69.70         \$ 71.80         \$ 2.10         3.0%           Promotional Membership - Up Front         Y         \$ 69.70							•	
Pensioner Swim/Spa/Sauna Upgrade         Y         \$ 2.65         \$ 2.70         \$0.05         1.9%           Pensioner Adult Swim         Y         \$ 4.00         \$ 4.10         \$0.10         2.5%           Pensioner Hydro Pool         Y         \$ 4.10         \$ 0.10         2.4%           Pensioner/Swim/Spa/Sauna         Y         \$ 6.80         \$ 7.00         \$0.20         2.9%           Pool Lifeguard - per hour         Y         \$ 40.00         \$ 41.20         \$1.20         3.0%           Promotional Joining Fee         Y         \$ 10.00         \$ 10.00         \$0.00         0.0%           Promotional Membership - DD         Y         \$ 30.00         \$ 30.90         \$0.90         3.0%           Promotional Membership - Up Front         Y         \$ 100.00         \$ 10.30         \$ 30.90           Promotional Membership - Up Front         Y         \$ 100.00         \$ 10.30         \$ 3.0%           Promotional Membership - Up Front         Y         \$ 69.70         \$ 71.80         \$ 21.10         3.0%           Promotional Membership - Up Front         Y         \$ 30.00         \$ 30.90         \$ 50.90         3.0%           Promotional Membership - Up Front         Y         \$ 60.00         \$ 61.80         \$ 1.3					-			
Pensioner Adult Swim         Y         \$ 4.00         \$ 4.10         \$0.10         2.5%           Pensioner Hydro Pool         Y         \$ 4.10         \$ 4.20         \$0.10         2.4%           Pensioner/Swim/Spa/Sauna         Y         \$ 6.80         \$ 7.00         \$0.20         2.9%           Pool Lifeguard - per hour         Y         \$ 40.00         \$ 41.20         \$1.20         3.0%           Promotional Joining Fee         Y         \$ 10.00         \$ 10.00         \$0.00         0.0%           Promotional Membership - DD         Y         \$ 30.00         \$ 30.90         \$0.90         3.0%           Promotional Membership - Up Front         Y         \$ 50.00         \$ 51.50         \$1.50         3.0%           Promotional Membership - Up Front         Y         \$ 69.70         \$ 71.80         \$2.10         3.0%           Promotional Membership - Up Front         Y         \$ 30.00         \$ 30.90         \$0.90         3.0%           Promotional Membership - Up Front         Y         \$ 40.00         \$ 41.20         \$1.20         3.0%           Promotional Membership - Up Front         Y         \$ 40.00         \$ 41.20         \$1.20         3.0%           Rumbalara - 20 Full Centre         Y         \$					-		•	
Pensioner Hydro Pool         Y         \$ 4.10         \$ 4.20         \$0.10         2.4%           Pensioner/Swim/Spa/Sauna         Y         \$ 6.80         \$ 7.00         \$0.20         2.9%           Pool Lifeguard - per hour         Y         \$ 40.00         \$ 41.20         \$1.20         3.0%           Promotional Joining Fee         Y         \$ 10.00         \$ 10.00         \$0.00         0.0%           Promotional Membership - DD         Y         \$ 30.00         \$ 30.90         \$0.90         3.0%           Promotional Membership - Up Front         Y         \$ 100.00         \$ 15.50         \$1.50         3.0%           Promotional Membership - Up Front         Y         \$ 100.00         \$ 103.00         \$3.00         3.0%           Promotional Membership - Up Front         Y         \$ 69.70         \$ 71.80         \$2.10         3.0%           Promotional Membership - Up Front         Y         \$ 69.70         \$ 71.80         \$2.10         3.0%           Promotional Membership - Up Front         Y         \$ 40.00         \$ 41.20         \$1.20         3.0%           Promotional Membership - Up Front         Y         \$ 40.00         \$ 41.20         \$1.20         3.0%           Rumbalara - 20 Full Centre         Y<					_		•	
Pensioner/Swim/Spa/Sauna         Y         \$         6.80         \$         7.00         \$0.20         2.9%           Pool Lifeguard - per hour         Y         \$         40.00         \$         41.20         \$1.20         3.0%           Promotional Joining Fee         Y         \$         10.00         \$         0.00         0.0%           Promotional Membership - DD         Y         \$         30.00         \$         30.90         \$0.90         3.0%           Promotional Membership - Up Front         Y         \$         50.00         \$         51.50         \$1.50         3.0%           Promotional Membership - Up Front         Y         \$         69.70         \$         71.80         \$2.10         3.0%           Promotional Membership - Up Front         Y         \$         30.00         \$         30.90         \$0.90         3.0%           Promotional Membership - Up Front         Y         \$         40.00         \$         41.20         \$1.20         3.0%           Promotional Membership - Up Front         Y         \$         40.00         \$         41.20         \$1.20         3.0%           Rumbalara - 20 Full Centre         Y         \$         293.15         \$					_			
Pool Lifeguard - per hour         Y         \$ 40.00         \$ 41.20         \$1.20         3.0%           Promotional Joining Fee         Y         \$ 10.00         \$ 10.00         \$0.00         0.0%           Promotional Membership - DD         Y         \$ 30.00         \$ 30.90         \$0.90         3.0%           Promotional Membership - Up Front         Y         \$ 50.00         \$ 51.50         \$1.50         3.0%           Promotional Membership - Up Front         Y         \$ 100.00         \$ 103.00         \$3.00         3.0%           Promotional Membership - Up Front         Y         \$ 69.70         \$ 71.80         \$2.10         3.0%           Promotional Membership - Up Front         Y         \$ 40.00         \$ 41.20         \$1.20         3.0%           Promotional Membership - Up Front         Y         \$ 40.00         \$ 41.20         \$1.20         3.0%           Promotional Membership - Up Front         Y         \$ 60.00         \$ 61.80         \$1.80         3.0%           Rumbalara - 20 Full Centre         Y         \$ 293.15         \$ 302.00         \$8.85         3.0%           Rumbalara - 20 Swim/Spa/Sauna         Y         \$ 179.20         \$ 184.60         \$5.40         3.0%           Schools Recreation Swim	,				•			
Promotional Joining Fee         Y         \$ 10.00         \$ 10.00         \$0.00         0.0%           Promotional Membership - DD         Y         \$ 30.00         \$ 30.90         \$0.90         3.0%           Promotional Membership - Up Front         Y         \$ 50.00         \$ 51.50         \$1.50         3.0%           Promotional Membership - Up Front         Y         \$ 100.00         \$ 103.00         \$3.00         3.0%           Promotional Membership - Up Front         Y         \$ 69.70         \$ 71.80         \$2.10         3.0%           Promotional Membership - Up Front         Y         \$ 30.00         \$ 30.90         \$0.90         3.0%           Promotional Membership - Up Front         Y         \$ 40.00         \$ 41.20         \$1.20         3.0%           Promotional Membership - Up Front         Y         \$ 60.00         \$ 61.80         \$1.80         3.0%           Rumbalara - 20 Full Centre         Y         \$ 293.15         \$ 302.00         \$8.85         3.0%           Rumbalara - 20 Swim/Spa/Sauna         Y         \$ 179.20         \$ 184.60         \$5.40         3.0%           Schools Recreation Swim         Y         \$ 412.90         \$ 425.30         \$12.40         3.0%           Shower         Y </td <td></td> <td></td> <td>_</td> <td></td> <td>_</td> <td></td> <td></td> <td></td>			_		_			
Promotional Membership - DD         Y         \$ 30.00         \$ 30.90         \$0.90         3.0%           Promotional Membership - Up Front         Y         \$ 50.00         \$ 51.50         \$1.50         3.0%           Promotional Membership - Up Front         Y         \$ 100.00         \$ 103.00         \$3.00         3.0%           Promotional Membership - Up Front         Y         \$ 69.70         \$ 71.80         \$2.10         3.0%           Promotional Membership - Up Front         Y         \$ 40.00         \$ 41.20         \$1.20         3.0%           Promotional Membership - Up Front         Y         \$ 60.00         \$ 61.80         \$1.80         3.0%           Rumbalara - 20 Full Centre         Y         \$ 293.15         \$ 302.00         \$8.85         3.0%           Rumbalara - 20 Swim/Spa/Sauna         Y         \$ 179.20         \$ 184.60         \$5.40         3.0%           Rumbalara - 3 units 3 months         Y         \$ 412.90         \$ 425.30         \$12.40         3.0%           Schools Recreation Swim         Y         \$ 412.90         \$ 425.30         \$12.40         3.0%           Shower         Y         \$ 412.90         \$ 425.30         \$12.40         3.0%           Student - 1 unit 3 months								
Promotional Membership - Up Front         Y         \$ 50.00         \$ 51.50         \$1.50         3.0%           Promotional Membership - Up Front         Y         \$ 100.00         \$ 103.00         \$3.00         3.0%           Promotional Membership - Up Front         Y         \$ 69.70         \$ 71.80         \$2.10         3.0%           Promotional Membership - Up Front         Y         \$ 30.00         \$ 30.90         \$0.90         3.0%           Promotional Membership - Up Front         Y         \$ 40.00         \$ 41.20         \$1.20         3.0%           Promotional Membership - Up Front         Y         \$ 60.00         \$ 61.80         \$1.80         3.0%           Promotional Membership - Up Front         Y         \$ 60.00         \$ 61.80         \$1.20         3.0%           Promotional Membership - Up Front         Y         \$ 60.00         \$ 61.80         \$1.20         3.0%           Promotional Membership - Up Front         Y         \$ 60.00         \$ 61.80         \$1.20         3.0%           Promotional Membership - Up Front         Y         \$ 293.15         \$ 302.00         \$8.85         3.0%           Rumbalara - 2 Units 3 months         Y         \$ 179.20         \$ 184.60         \$5.40         3.0% <t< td=""><td></td><td></td><td></td><td></td><td>_</td><td></td><td></td><td></td></t<>					_			
Promotional Membership - Up Front         Y         \$ 100.00         \$ 103.00         \$3.00         3.0%           Promotional Membership - Up Front         Y         \$ 69.70         \$ 71.80         \$2.10         3.0%           Promotional Membership - Up Front         Y         \$ 30.00         \$ 30.90         \$0.90         3.0%           Promotional Membership - Up Front         Y         \$ 40.00         \$ 41.20         \$1.20         3.0%           Promotional Membership - Up Front         Y         \$ 60.00         \$ 61.80         \$1.80         3.0%           Rumbalara - 20 Full Centre         Y         \$ 293.15         \$ 302.00         \$8.85         3.0%           Rumbalara - 20 Swim/Spa/Sauna         Y         \$ 179.20         \$ 184.60         \$5.40         3.0%           Rumbalara - 3 units 3 months         Y         \$ 412.90         \$ 425.30         \$12.40         3.0%           Schools Recreation Swim         Y         \$ 3.50         \$ 3.60         \$0.10         2.9%           Shower         Y         \$ 4.10         \$ 4.20         \$0.10         2.4%           Student - 1 unit 3 months         Y         \$ 128.00         \$ 131.85         \$3.85         3.0%           Student - 3 units 3 months         Y	·				_		·	
Promotional Membership - Up Front         Y         \$ 69.70         \$ 71.80         \$2.10         3.0%           Promotional Membership - Up Front         Y         \$ 30.00         \$ 30.90         \$0.90         3.0%           Promotional Membership - Up Front         Y         \$ 40.00         \$ 41.20         \$1.20         3.0%           Promotional Membership - Up Front         Y         \$ 60.00         \$ 61.80         \$1.80         3.0%           Rumbalara - 20 Full Centre         Y         \$ 293.15         \$ 302.00         \$8.85         3.0%           Rumbalara - 20 Swim/Spa/Sauna         Y         \$ 179.20         \$ 184.60         \$5.40         3.0%           Rumbalara - 3 units 3 months         Y         \$ 412.90         \$ 425.30         \$12.40         3.0%           Schools Recreation Swim         Y         \$ 3.50         \$ 3.60         \$0.10         2.9%           Shower         Y         \$ 4.10         \$ 4.20         \$0.10         2.4%           Student - 1 unit 3 months         Y         \$ 128.00         \$ 131.85         \$3.85         3.0%           Student - 2 units 3 months         Y         \$ 155.90         \$ 160.60         \$4.70         3.0%           Summer Family Pool Membership         Y					_		•	
Promotional Membership - Up Front         Y         \$ 30.00         \$ 30.90         \$0.90         3.0%           Promotional Membership - Up Front         Y         \$ 40.00         \$ 41.20         \$1.20         3.0%           Promotional Membership - Up Front         Y         \$ 60.00         \$ 61.80         \$1.80         3.0%           Rumbalara - 20 Full Centre         Y         \$ 293.15         \$ 302.00         \$8.85         3.0%           Rumbalara - 20 Swim/Spa/Sauna         Y         \$ 179.20         \$ 184.60         \$5.40         3.0%           Rumbalara - 3 units 3 months         Y         \$ 412.90         \$ 425.30         \$12.40         3.0%           Schools Recreation Swim         Y         \$ 3.50         \$ 3.60         \$0.10         2.9%           Shower         Y         \$ 4.10         \$ 4.20         \$0.10         2.4%           Student - 1 unit 3 months         Y         \$ 128.00         \$ 131.85         \$3.85         3.0%           Student - 2 units 3 months         Y         \$ 155.90         \$ 160.60         \$4.70         3.0%           Student - 3 units 3 months         Y         \$ 183.50         \$ 189.00         \$5.50         3.0%           Summer Family Pool Membership         Y <td< td=""><td>·</td><td></td><td></td><td></td><td>_</td><td></td><td></td><td></td></td<>	·				_			
Promotional Membership - Up Front         Y         \$ 40.00         \$ 41.20         \$1.20         3.0%           Promotional Membership - Up Front         Y         \$ 60.00         \$ 61.80         \$1.80         3.0%           Rumbalara - 20 Full Centre         Y         \$ 293.15         \$ 302.00         \$8.85         3.0%           Rumbalara - 20 Swim/Spa/Sauna         Y         \$ 179.20         \$ 184.60         \$5.40         3.0%           Rumbalara - 3 units 3 months         Y         \$ 412.90         \$ 425.30         \$12.40         3.0%           Schools Recreation Swim         Y         \$ 3.50         \$ 3.60         \$0.10         2.9%           Shower         Y         \$ 4.10         \$ 4.20         \$0.10         2.4%           Student - 1 unit 3 months         Y         \$ 128.00         \$ 131.85         \$3.85         3.0%           Student - 2 units 3 months         Y         \$ 155.90         \$ 160.60         \$4.70         3.0%           Student - 3 units 3 months         Y         \$ 183.50         \$ 189.00         \$5.50         3.0%           Summer Family Pool Membership         Y         \$ 250.00         \$ 250.00         \$ 0.00         0.0%	·				_			
Promotional Membership - Up Front         Y         \$ 60.00         \$ 61.80         \$1.80         3.0%           Rumbalara - 20 Full Centre         Y         \$ 293.15         \$ 302.00         \$8.85         3.0%           Rumbalara - 20 Swim/Spa/Sauna         Y         \$ 179.20         \$ 184.60         \$5.40         3.0%           Rumbalara - 3 units 3 months         Y         \$ 412.90         \$ 425.30         \$12.40         3.0%           Schools Recreation Swim         Y         \$ 3.50         \$ 3.60         \$0.10         2.9%           Shower         Y         \$ 4.10         \$ 4.20         \$0.10         2.4%           Student - 1 unit 3 months         Y         \$ 128.00         \$ 131.85         \$3.85         3.0%           Student - 2 units 3 months         Y         \$ 155.90         \$ 160.60         \$4.70         3.0%           Student - 3 units 3 months         Y         \$ 183.50         \$ 189.00         \$5.50         3.0%           Summer Family Pool Membership         Y         \$ 250.00         \$ 250.00         \$0.00         0.0%	·							
Rumbalara - 20 Full Centre         Y         \$ 293.15         \$ 302.00         \$8.85         3.0%           Rumbalara - 20 Swim/Spa/Sauna         Y         \$ 179.20         \$ 184.60         \$5.40         3.0%           Rumbalara - 3 units 3 months         Y         \$ 412.90         \$ 425.30         \$12.40         3.0%           Schools Recreation Swim         Y         \$ 3.50         \$ 3.60         \$0.10         2.9%           Shower         Y         \$ 4.10         \$ 4.20         \$0.10         2.4%           Student - 1 unit 3 months         Y         \$ 128.00         \$ 131.85         \$3.85         3.0%           Student - 2 units 3 months         Y         \$ 155.90         \$ 160.60         \$4.70         3.0%           Student - 3 units 3 months         Y         \$ 183.50         \$ 189.00         \$5.50         3.0%           Summer Family Pool Membership         Y         \$ 250.00         \$ 250.00         \$0.00         0.0%								
Rumbalara - 20 Swim/Spa/Sauna         Y         \$ 179.20         \$ 184.60         \$5.40         3.0%           Rumbalara - 3 units 3 months         Y         \$ 412.90         \$ 425.30         \$12.40         3.0%           Schools Recreation Swim         Y         \$ 3.50         \$ 3.60         \$0.10         2.9%           Shower         Y         \$ 4.10         \$ 4.20         \$0.10         2.4%           Student - 1 unit 3 months         Y         \$ 128.00         \$ 131.85         \$3.85         3.0%           Student - 2 units 3 months         Y         \$ 155.90         \$ 160.60         \$4.70         3.0%           Student-3 units 3 months         Y         \$ 183.50         \$ 189.00         \$5.50         3.0%           Summer Family Pool Membership         Y         \$ 250.00         \$ 250.00         \$ 0.0%	·				_			
Rumbalara - 3 units 3 months         Y         \$ 412.90         \$ 425.30         \$12.40         3.0%           Schools Recreation Swim         Y         \$ 3.50         \$ 3.60         \$0.10         2.9%           Shower         Y         \$ 4.10         \$ 4.20         \$0.10         2.4%           Student - 1 unit 3 months         Y         \$ 128.00         \$ 131.85         \$3.85         3.0%           Student - 2 units 3 months         Y         \$ 155.90         \$ 160.60         \$4.70         3.0%           Student - 3 units 3 months         Y         \$ 183.50         \$ 189.00         \$5.50         3.0%           Summer Family Pool Membership         Y         \$ 250.00         \$ 250.00         \$0.00         0.0%					-			
Schools Recreation Swim         Y         \$ 3.50         \$ 3.60         \$0.10         2.9%           Shower         Y         \$ 4.10         \$ 4.20         \$0.10         2.4%           Student - 1 unit 3 months         Y         \$ 128.00         \$ 131.85         \$3.85         3.0%           Student - 2 units 3 months         Y         \$ 155.90         \$ 160.60         \$4.70         3.0%           Student-3 units 3 months         Y         \$ 183.50         \$ 189.00         \$5.50         3.0%           Summer Family Pool Membership         Y         \$ 250.00         \$ 250.00         \$0.00         0.0%			_					
Shower         Y         \$ 4.10         \$ 4.20         \$0.10         2.4%           Student - 1 unit 3 months         Y         \$ 128.00         \$ 131.85         \$3.85         3.0%           Student - 2 units 3 months         Y         \$ 155.90         \$ 160.60         \$4.70         3.0%           Student-3 units 3 months         Y         \$ 183.50         \$ 189.00         \$5.50         3.0%           Summer Family Pool Membership         Y         \$ 250.00         \$ 250.00         \$0.00         0.0%					_			
Student - 1 unit 3 months         Y         \$ 128.00         \$ 131.85         \$3.85         3.0%           Student - 2 units 3 months         Y         \$ 155.90         \$ 160.60         \$4.70         3.0%           Student - 3 units 3 months         Y         \$ 183.50         \$ 189.00         \$5.50         3.0%           Summer Family Pool Membership         Y         \$ 250.00         \$ 250.00         \$0.00         0.0%					•			
Student - 2 units 3 months         Y         \$ 155.90         \$ 160.60         \$4.70         3.0%           Student- 3 units 3 months         Y         \$ 183.50         \$ 189.00         \$5.50         3.0%           Summer Family Pool Membership         Y         \$ 250.00         \$ 250.00         \$0.00         0.0%								
Student- 3 units 3 months         Y         \$ 183.50         \$ 189.00         \$5.50         3.0%           Summer Family Pool Membership         Y         \$ 250.00         \$ 250.00         \$0.00         0.0%					_			
Summer Family Pool Membership         Y         \$ 250.00         \$ 250.00         \$0.00         0.0%		Υ		155.90	\$	160.60		3.0%
					-			
Sunday Group Swim         Y         \$ 12.30         \$ 12.60         \$0.30         2.4%	·				<u> </u>			
	Sunday Group Swim	Υ	\$	12.30	\$	12.60	\$0.30	2.4%

Description of Fees and Charges		2	2018/2019	7	2019/2020		
	GST		Fee		Fee	Variance	Variance
	Y/N		Inc GST		Inc GST	(\$)	(%)
Swim Club - 1 unit DD	Υ	\$	19.90	\$	20.50	\$0.60	3.0%
Swim Club - 1 unit 12 months	Υ	\$	405.50	\$	417.70	\$12.20	3.0%
Swim Club - 2 unit DD	Υ	\$	28.35	\$	29.20	\$0.85	3.0%
Swim Club - 2 unit 12 months	Υ	\$	680.90	\$	701.30	\$20.40	3.0%
Swim Club - 3 unit DD	Υ	\$	32.95	\$	34.00	\$1.05	3.2%
Swim Club - 3 unit 12 months	Υ	\$	790.95	\$	814.70	\$23.75	3.0%
Swim/Spa/Sauna Upgrade	Υ	\$	4.10	\$	4.20	\$0.10	2.4%
AQUATIC FACILITIES - Aquamoves Elite	.,,		225.52		207.50	410.00	2.10/
20 Visit full Centre	Y	\$	385.50	\$	397.50	\$12.00	3.1%
20 Visit Gym 20 Visit Pensioner full Centre	Y	\$	268.50	\$	276.00	\$7.50	2.8%
20 visit Pensioner full Centre 20 visit Pensioner Gym	Y	\$ \$	249.00 174.00	\$ \$	256.50 180.00	\$7.50 \$6.00	3.0%
4 week Full Centre School of Rural Health	Y	<del>ب</del> \$	61.20	<del>ب</del> \$	63.00	\$1.80	2.9%
6 week Full Centre School of Rural Health	Y	\$	91.65	\$	94.50	\$2.85	3.1%
Community Group Full Centre	Y	\$	21.85	\$	22.50	\$0.65	3.0%
Corporate - 20% 1 unit DD	Y	\$	30.60	\$	31.50	\$0.90	2.9%
Corporate - 20% 2 unit DD	Y	\$	37.20	\$	38.30	\$1.10	3.0%
Corporate - 20% 3 unit DD	Ү	\$	43.70	\$	45.00	\$1.30	3.0%
Corporate - 30% 1 unit DD	Y	\$	26.70	\$	27.50	\$0.80	3.0%
Corporate - 30% 2 unit DD	Υ	\$	32.60	\$	33.60	\$1.00	3.1%
Corporate - 30% 3 unit DD	Υ	\$	38.20	\$	39.35	\$1.15	3.0%
Corporate - 40% 1 unit DD	Υ	\$	22.90	\$	23.60	\$0.70	3.1%
Corporate - 40% 2 unit DD	Υ	\$	27.90	\$	28.70	\$0.80	2.9%
Corporate - 40% 3 unit DD	Υ	\$	32.80	\$	33.80	\$1.00	3.0%
Corporate - 50% 1 unit DD	Υ	\$	19.10	\$	19.70	\$0.60	3.1%
Corporate - 50% 2 unit DD	Υ	\$	23.30	\$	24.00	\$0.70	3.0%
Corporate - 50% 3 unit DD	Υ	\$	27.30	\$	28.10	\$0.80	2.9%
Corporate Joining Fee	Υ	\$	10.00	\$	10.00	\$0.00	0.0%
Direct Debit Joining Fee	Υ	\$	50.00	\$	50.00	\$0.00	0.0%
Fitness Assessment	Υ	\$	53.30	\$	55.00	\$1.70	3.2%
Full Centre Pass	Υ	\$	25.75	\$	26.50	\$0.75	2.9%
General - 1 unit DD	Υ	\$	38.20	\$	39.40	\$1.20	3.1%
General - 1 unit 3 months	Υ	\$	321.15	\$	330.80	\$9.65	3.0%
General - 1 unit 6 months	Υ	\$	596.35	\$	614.30	\$17.95	3.0%
General - 1 unit 12 months	Υ	\$	916.80	\$	944.30	\$27.50	3.0%
General - 2 units DD	Υ	\$	46.45	\$	47.90	\$1.45	3.1%
General - 2 units 3 months	Y	\$	389.85	\$	401.60	\$11.75	3.0%
General - 2 units 6 months	<u>Y</u>	\$	724.10	\$	745.80	\$21.70	3.0%
General - 2 units 12 months	Y	\$	1,114.05	\$	1,147.50	\$33.45	3.0%
General - 3 units DD	Y	\$	54.60	\$	56.30	\$1.70	3.1%
General - 3 units 3 months General - 3 units 6 months	Y	\$ \$	458.75 851.80	\$	472.60 877.40	\$13.85 \$25.60	3.0%
General - 3 units 12 months	<u>ү</u> Ү	\$ \$	1,310.65	\$ \$	1,350.00	\$25.60	3.0%
Gym Pass	Y	<del>ب</del> \$	17.90	<del>ب</del> \$	18.40	\$0.50	2.8%
Gym Pass (community rate)	<u>'</u>	\$	15.20	\$	15.60	\$0.40	2.6%
Lost Card	Y	\$	10.00	\$	10.00	\$0.40	0.0%
Measure and Weigh	Y	\$	26.50	\$	27.30	\$0.80	3.0%
Membership Upgrade Fee	Y	\$	8.00	\$	8.00	\$0.00	0.0%
Motel Full Centre	Y	\$	20.60	\$	21.20	\$0.60	2.9%
Motel Gym Pass	Y	\$	14.40	\$	14.90	\$0.50	3.5%
Off Peak - 1 unit DD	Y	\$	19.10	\$	19.70	\$0.60	3.1%
Off Peak - 1 unit 3 months	Y	\$	160.60	\$	165.40	\$4.80	3.0%
Off Peak - 1 unit 6 months	Υ	\$	298.00	\$	307.10	\$9.10	3.1%
Off Peak - 1 unit 12 months	Υ	\$	458.40	\$	472.20	\$13.80	3.0%
Off Peak - 2 units DD	Υ	\$	23.20	\$	23.90	\$0.70	3.0%
Off Peak - 2 units 3 months	Υ	\$	195.00	\$	200.80	\$5.80	3.0%

Description of Fees and Charges		2	2018/2019	2	019/2020		
	GST		Fee		Fee	Variance	Variance
	Y/N		Inc GST		Inc GST	(\$)	(%)
Off Peak - 2 units 6 months	Υ	\$	362.00	\$	372.90	\$10.90	3.0%
Off Peak - 2 units 12 months	Υ	\$	557.00	\$	573.70	\$16.70	3.0%
Off Peak - 3 units DD	Υ	\$	27.30	\$	28.10	\$0.80	2.9%
Off Peak - 3 units 3 months	Υ	\$	229.40	\$	236.30	\$6.90	3.0%
Off Peak - 3 units 6 months	Υ	\$	425.90	\$	438.70	\$12.80	3.0%
Off Peak - 3 units 12 months	Υ	\$	655.20	\$	675.00	\$19.80	3.0%
Over 60s - 1 unit DD	Y	\$	22.95	\$	23.60	\$0.65	2.8%
Over 60s - 1 unit 3 months	Y	\$	192.70	\$	198.50	\$5.80	3.0%
Over 60s - 1 unit 6 months	Y	\$ \$	357.80	\$	368.50	\$10.70	3.0%
Over 60s - 1 unit 12 months Over 60s - 2 units DD	Y	\$ \$	550.15 27.90	\$ \$	566.60 28.70	\$16.45 \$0.80	3.0% 2.9%
Over 60s - 2 units 3 months	Y	۶ \$	233.90	۶ \$	240.90	\$7.00	3.0%
Over 60s - 2 units 6 months	<u> ү</u>	\$	434.45	\$	447.50	\$13.05	3.0%
Over 60s - 2 units 12 months	Y	\$	668.35	\$	688.40	\$20.05	3.0%
Over 60s - 3 units DD	Y	\$	32.75	\$	33.70	\$0.95	2.9%
Over 60s - 3 units 3 months	Y	\$	275.00	\$	283.20	\$8.20	3.0%
Over 60s - 3 units 6 months	Y	\$	511.10	\$	526.40	\$15.30	3.0%
Over 60s - 3 units 12 months	<u>.</u> Ү	\$	786.40	\$	810.00	\$23.60	3.0%
Pensioner Full Centre	<u>.</u> Ү	\$	16.60	\$	17.10	\$0.50	3.0%
Pensioner Gym	Y	\$	11.65	\$	12.00	\$0.35	3.0%
Promotional joining fee	Y	\$	10.00	\$	10.30	\$0.30	3.0%
Promotional Membership - DD	Υ	\$	30.00	\$	30.90	\$0.90	3.0%
Rumbalara - 20 Full Centre	Υ	\$	293.15	\$	302.00	\$8.85	3.0%
Rumbalara - 3 units 3 months	Υ	\$	412.90	\$	425.30	\$12.40	3.0%
Student - 1 unit 3 months	Υ	\$	128.00	\$	131.85	\$3.85	3.0%
Student - 2 units 3 months	Υ	\$	155.90	\$	160.60	\$4.70	3.0%
Student - 3 units 3 months	Υ	\$	183.50	\$	189.00	\$5.50	3.0%
Swim Club - 2 unit DD	Y	\$	28.35	\$	29.20	\$0.85	3.0%
Swim Club - 2 unit 12 month	Υ	\$	680.85	\$	701.30	\$20.45	3.0%
Swim Club - 3 unit DD	Υ	\$	32.95	\$	34.00	\$1.05	3.2%
Swim Club - 3 unit 12 month	Y	\$	790.95	\$	814.65	\$23.70	3.0%
Transfer Fee	N	\$	41.00	\$	42.25	\$1.25	3.0%
AQUATIC FACILITIES - Aquamoves Group Fitness							
20 Visit full Centre	Υ	\$	385.50	\$	397.50	\$12.00	3.1%
20 Visit Group Fitness Pass	Υ	\$	237.90	\$	245.05	\$7.15	3.0%
20 Visit Pension full Centre	Υ	\$	249.00	\$	256.45	\$7.45	3.0%
4 week Full Centre School of Rural Health	Υ	\$	61.20	\$	63.00	\$1.80	2.9%
6 week Full Centre School of Rural Health	Υ	\$	91.65	\$	94.50	\$2.85	3.1%
Community Group Fitness Pass	Y	\$	13.50	\$	13.90	\$0.40	3.0%
Community Group Full Centre	Y	\$	21.85	\$	22.50	\$0.65	3.0%
Corporate - 20% 1 unit DD	Y	\$	30.60	\$	31.50	\$0.90	2.9%
Corporate - 20% 2 unit DD	Y	\$	37.20	\$	38.30	\$1.10	3.0%
Corporate - 20% 3 unit DD	Y	\$ \$	43.70	\$	45.00	\$1.30	3.0%
Corporate - 30% 1 unit DD	Y		26.70	\$	27.50	\$0.80	3.0%
Corporate - 30% 2 unit DD	Y Y	\$ \$	32.60	\$ \$	33.60	\$1.00	3.1%
Corporate - 30% 3 unit DD  Corporate - 40% 1 unit DD	Y	<u> </u>	38.20	-	39.35 23.60	\$1.15 \$0.70	3.0%
Corporate - 40% 2 unit DD	Y	۶ \$	22.90 27.90	\$	28.70	\$0.70	2.9%
Corporate - 40% 3 unit DD	Y	\$ \$	32.80	\$ \$	33.80	\$0.80	3.0%
Corporate - 40% 3 unit DD  Corporate - 50% 1 unit DD	Y	۶ \$	19.10	۶ \$	19.70	\$0.60	3.1%
Corporate - 50% 2 unit DD	Y	۶ \$	23.30	۶ \$	24.00	\$0.70	3.0%
Corporate - 50% 3 unit DD	Y	<del>ب</del> \$	27.30	\$	28.10	\$0.70	2.9%
Corporate Joining Fee	Y	\$	10.00	\$	10.00	\$0.00	0.0%
Direct Debit Joining Fee	Y	\$	50.00	\$	50.00	\$0.00	0.0%
Full Centre Pass	Y	\$	25.75	\$	26.50	\$0.75	2.9%
General - 1 unit DD	Y	\$	38.20	\$	39.40	\$1.20	3.1%
	•	7	55.20	7	25.10	71.20	3.1/0

Description of Fees and Charges	007	2	2018/2019	2	2019/2020		
	GST		Fee		Fee	Variance	Variance
	Y/N		Inc GST		Inc GST	(\$)	(%)
General - 1 unit 3 months	Υ	\$	321.15	\$	330.80	\$9.65	3.0%
General - 1 unit 6 months	Υ	\$	596.35	\$	614.30	\$17.95	3.0%
General - 1 unit 12 months	Υ	\$	916.80	\$	944.30	\$27.50	3.0%
General - 2 units DD	Υ	\$	46.45	\$	47.90	\$1.45	3.1%
General - 2 units 3 months	Υ	\$	389.85	\$	401.60	\$11.75	3.0%
General - 2 units 6 months	Y	\$	724.10	\$	745.80	\$21.70	3.0%
General - 2 units 12 months	Y	\$	1,114.05	\$	1,147.50	\$33.45	3.0%
General - 3 units DD	Y	\$ \$	54.60	\$ \$	56.30	\$1.70	3.1%
General - 3 units 3 months  General - 3 units 6 months	Y	\$ \$	458.75 851.80	<u>ې</u> \$	472.60 877.40	\$13.85 \$25.60	3.0%
General - 3 units 12 months	Y	<del>ب</del> \$	1,310.65	\$	1,350.00	\$39.35	3.0%
Group Fitness Pass	Y	\$	16.30	\$	16.75	\$0.45	2.8%
Lost Card	Y	\$	10.00	\$	10.30	\$0.30	3.0%
Membership Upgrade Fee	Y	\$	8.00	\$	8.00	\$0.00	0.0%
Motel Full Centre	Υ	\$	20.60	\$	21.20	\$0.60	2.9%
Motel Group Fitness Pass	Υ	\$	12.65	\$	13.05	\$0.40	3.2%
Off Peak - 1 unit DD	Υ	\$	19.10	\$	19.70	\$0.60	3.1%
Off Peak - 1 unit 3 months	Υ	\$	160.60	\$	165.40	\$4.80	3.0%
Off Peak - 1 unit 6 months	Υ	\$	298.00	\$	307.10	\$9.10	3.1%
Off Peak - 1 unit 12 months	Υ	\$	458.40	\$	472.20	\$13.80	3.0%
Off Peak - 2 units DD	Υ	\$	23.20	\$	23.90	\$0.70	3.0%
Off Peak - 2 units 3 months	Υ	\$	195.00	\$	200.80	\$5.80	3.0%
Off Peak - 2 units 6 months	Υ	\$	362.00	\$	372.90	\$10.90	3.0%
Off Peak - 2 units 12 months	Υ	\$	557.00	\$	573.70	\$16.70	3.0%
Off Peak - 3 units DD	Y	\$	27.30	\$	28.10	\$0.80	2.9%
Off Peak - 3 units 3 months	Y	\$	229.40	\$	236.30	\$6.90	3.0%
Off Peak - 3 units 6 months Off peak - 3 units 12 months	Y	\$ \$	425.90 655.20	\$ \$	438.70 675.00	\$12.80 \$19.80	3.0%
Over 60s - 1 unit DD	Y	<del>ب</del> \$	22.95	\$	23.60	\$0.65	2.8%
Over 60s - 1 unit 3 months	Y	\$	238.95	\$	246.15	\$7.20	3.0%
Over 60s - 1 unit 6 months	Y	\$	357.80	\$	368.50	\$10.70	3.0%
Over 60s - 1 unit 12 months	Υ	\$	682.05	\$	566.60	(\$115.45)	(16.9%)
Over 60s - 2 units DD	Υ	\$	27.90	\$	28.70	\$0.80	2.9%
Over 60s - 2 units 3 months	Υ	\$	233.90	\$	240.90	\$7.00	3.0%
Over 60s - 2 units 6 months	Υ	\$	538.75	\$	554.90	\$16.15	3.0%
Over 60s - 2 units 12 months	Υ	\$	668.35	\$	688.40	\$20.05	3.0%
Over 60s - 3 units DD	Υ	\$	32.75	\$	33.70	\$0.95	2.9%
Over 60s - 3 units 3 months	Υ	\$	275.00	\$	283.20	\$8.20	3.0%
Over 60s - 3 units 6 months	Υ	\$	511.10	\$	526.40	\$15.30	3.0%
Over 60s - 3 units 12 months	Υ	\$	786.40	\$	810.00	\$23.60	3.0%
Over 60s Group Fitness Pass	Υ	\$	10.00	\$	10.30	\$0.30	3.0%
Pensioner Full Centre	Υ	\$	16.60	\$	17.10	\$0.50	3.0%
Pensioner Group Fitness Pass	Y	\$	10.00	\$	10.30	\$0.30	3.0%
Promotional joining fee	Y	\$	10.00	\$	10.30	\$0.30	3.0%
Promotional Membership - DD	Y	\$	30.00	\$	30.90	\$0.90	3.0%
Promotional Membership - Up Front	Y	\$	30.00	\$	30.90	\$0.90	3.0%
Promotional Membership - Up Front	Y	\$ \$	40.00	\$	41.20	\$1.20	3.0%
Promotional Membership - Up Front Promotional Membership - Up Front	Y	\$ \$	50.00	\$	51.50	\$1.50	3.0%
Promotional Membership - Up Front  Promotional Membership - Up Front	Y	\$ \$	70.00	\$ \$	61.80 72.10	\$1.80 \$2.10	3.0%
Promotional Membership - Up Front	Y	۶ \$	100.00	<del>ب</del> \$	103.00	\$3.00	3.0%
Rumbalara - 20 Full Centre	Y	\$	293.15	\$	302.00	\$8.85	3.0%
Rumbalara - 3 units 3 months	Y	\$	412.90	\$	425.30	\$12.40	3.0%
Student - 1 unit 3 months	Y	\$	128.00	\$	131.85	\$3.85	3.0%
Student - 2 units 3 months	Y	\$	155.90	\$	160.60	\$4.70	3.0%
Student - 3 units 3 months	Y	\$	183.50	\$	189.00	\$5.50	3.0%
						•	

Description of Fees and Charges	-00-	2	018/2019	2	019/2020		
	GST		Fee		Fee	Variance	Variance
	Y/N		Inc GST		Inc GST	(\$)	(%)
Swim Club - 2 unit DD	Υ	\$	28.35	\$	29.20	\$0.85	3.0%
Swim Club - 2 unit 12 months	Υ	\$	680.85	\$	701.25	\$20.40	3.0%
Swim Club - 3 unit DD	Υ	\$	32.95	\$	34.00	\$1.05	3.2%
Swim Club - 3 unit 12 months	Υ	\$	790.95	\$	814.70	\$23.75	3.0%
Transfer Fee	N	\$	41.00	\$	42.00	\$1.00	2.4%
AQUATIC FACILITIES - Aquamoves LTS (per lesson)							
Adult Fitness	N	\$	22.50	\$	23.00	\$0.50	2.2%
Beginner Adult or Intermediate	N	\$	18.50	\$	19.00	\$0.50	2.7%
Teenage Fitness	N	\$	20.00	\$	20.50	\$0.50	2.5%
Teenage Fitness	N	\$	31.50	\$	32.50	\$1.00	3.2%
Express Lessons	N	\$	15.50	\$	16.00	\$0.50	3.2%
Bronze	N	\$	17.50	\$	18.00	\$0.50	2.9%
Bronze	N	\$	27.50	\$	28.50	\$1.00	3.6%
Swim School	N	\$	15.50	\$	16.00	\$0.50	3.2%
Learn to Swim - DD	N	\$	24.00	\$	24.50	\$0.50	2.1%
Learn to Swim Private Lessons 1:1	N	\$	36.00	\$	37.00	\$1.00	2.8%
Learn to Swim Private Lessons 1:1 DD	N	\$	57.00	\$	58.50	\$1.50	2.6%
Learn to Swim Private Lessons 1:2	N	\$	46.50	\$	48.00	\$1.50	3.2%
Learn to Swim Private Lessons 1:2 DD	N	\$	73.50	\$	75.50	\$2.00	2.7%
PWD 1:1	N	\$	25.50	\$	26.50	\$1.00	3.9%
PWD 1:1 DD	N	\$	40.00	\$	41.00	\$1.00	2.5%
Squad 1 hour	N	\$	17.50	\$	18.00	\$0.50	2.9%
Squad DD	N	\$	27.50	\$	28.50	\$1.00	3.6%
Transition Squad 0.5 hour	N	\$	15.30	\$	16.00	\$0.70	4.6%
Transition Squad DD	N	\$	24.00	\$	24.50	\$0.50	2.1%
AQUATIC FACILITIES - Aquamoves Program							
Active Kids Membership- Term	Υ	\$	150.00	\$	155.00	\$5.00	3.3%
Active Kids Membership - DD	Y	\$	25.00	\$	26.00	\$1.00	4.0%
Bootcamp - 8 Week - Member	Υ	\$	125.00	\$	130.00	\$5.00	4.0%
Bootcamp - 8 week - Non Member	Υ	\$	310.00	\$	320.00	\$10.00	3.2%
Bootcamp - 6 week - Member	Υ	\$	95.00	\$	100.00	\$5.00	5.3%
Bootcamp - 6 week - Non member	Υ	\$	275.00	\$	285.00	\$10.00	3.6%
Bootcamp - 4 week Extension - Member	Υ	\$	55.00	\$	55.00	\$0.00	0.0%
Bootcamp - 4 Week Extension - Non Member	Υ	\$	95.00	\$	100.00	\$5.00	5.3%
Community Child Group Fitness	Υ	\$	8.10	\$	8.50	\$0.40	4.9%
Extreme Measures - 6 week Program - Member	Υ	\$	105.00	\$	110.00	\$5.00	4.8%
Extreme Measures - 6 Week Program - Non Member	Υ	\$	185.00	\$	190.00	\$5.00	2.7%
Extreme Measures - 4 week Extension - Member	Υ	\$	75.00	\$	75.00	\$0.00	0.0%
Extreme Measures - 4 week Extension - Non Member	Υ	\$	125.00	\$	130.00	\$5.00	4.0%
Happy Steps	Υ	\$	8.10	\$	8.40	\$0.30	3.7%
Huff n Puff Program	Υ	\$	8.10	\$	8.40	\$0.30	3.7%
Personal Training Weekly Facility Hire	Υ	\$	216.30	\$	200.00	(\$16.30)	(7.5%)
Purchase of Councils Public Liability Insurance	Υ	\$	30.00	\$	31.00	\$1.00	3.3%
Room Hire - Community Group - per hour	Υ	\$	35.50	\$	36.50	\$1.00	2.8%
Room Hire - per hour	Υ	\$	47.50	\$	49.00	\$1.50	3.2%
Room Hire - per day	Υ	\$	227.50	\$	234.50	\$7.00	3.1%
Allied Health Suites - 4 Hours	Υ	\$	51.50	\$	55.00	\$3.50	6.8%
Allied Health Suites - Full day	Y	\$	103.00	\$	105.00	\$2.00	1.9%
	•	7		т		72.00	

ADJUATIC FACILITIES - Aquamoves Schools Wet Area	Description of Fees and Charges			2018/2019		2019/2020		
ADUATIC FACILITIES - Aquamoves Schools Wet Area	Description of Feed and Charges		•					
ADMINISTRACULTIES - Aquamoves Schools Wet Area		Y/N					(\$)	(%)
Som Pool Hire - half day	AQUATIC FACILITIES - Aquamoves Schools Wet Area							
Aquatic Education Child	50m Pool Hire - per day	Υ	\$	1,359.60	\$	1,400.00	\$40.40	3.0%
Group booking = 100 people - additional lifeguard	50m Pool Hire - half day	Υ	\$	450.00	\$	465.00	\$15.00	3.3%
Inflatable Hire - per hour	Aquatic Education Child	N	\$	4.00	\$	4.00	\$0.00	0.0%
Iane Hire - per hour		Υ			\$	41.00		3.0%
Swim Instructor Hire 0.5 hour	<u>'</u>				_		•	
Swim Instructor Hire 1 hour	•							
Purchase of Councils Public Liability Insurance   Y   \$ 30.00   \$ 31.00   \$ 3.30   \$ 3.80					_			
Purchase of Councils Public Liability Insurance		N	Ş	48.00	\$	49.50	\$1.50	3.1%
Room Hire - Community Group - per hour				20.00	Ć	24.00	Ć1.00	2.20/
Room Hire - per hour	·						-	
Room Hire - per day			_				•	
School Group Fitness Pass							'	
School Gym Pass								
Schools Group Fitness - bulk booking	<u> </u>				•		•	
Adult Casual	· · · · · · · · · · · · · · · · · · ·				•			
Adult Casual			Ÿ	0.50	Ÿ	0.70	ψ0.20	3.170
Child Casual		Υ	\$	5.20	\$	5.40	\$0.20	3.8%
Family Casual					_		•	
Family Casual		Υ			_		•	
Schools Programs - per child					-			
5 Visit Multi Child Swim Pass - Special Events         Y         \$ 14.80         \$ 15.30         \$0.50         3.4%           5 Visit Multi Family Child Swim Pass - Special Events         Y         \$ 56.00         \$ 57.70         \$1.70         3.0%           15 Visit Multi Child Swim Pass         Y         \$ 55.00         \$ 54.00         \$20.03         3.8%           15 Visit Multi Child Swim Pass         Y         \$ 37.00         \$ 38.00         \$1.00         2.7%           15 Visit Multi Child Swim Pass         Y         \$ 44.50         \$ 45.50         \$1.00         2.2%           15 Visit Multi Child Swim Pass         Y         \$ 140.00         \$ 145.00         \$5.00         3.6%           Membership - Adult         Y         \$ 90.00         \$ 93.00         \$3.00         3.3%           Membership - Child         Y         \$ 75.00         \$ 77.00         \$2.00         2.7%           Membership - Child         Y         \$ 83.00         \$ 85.00         \$2.00         2.7%           Membership - Family         Y         \$ 182.00         \$ 187.00         \$5.00         2.7%           Rural Outdoor Pool Swim School         Y         \$ 8.30         \$ 9.00         \$0.00         \$0.00         \$0.00         \$1.00         \$0.00 <td></td> <td>Υ</td> <td>\$</td> <td>2.00</td> <td>\$</td> <td>2.10</td> <td>\$0.10</td> <td>5.0%</td>		Υ	\$	2.00	\$	2.10	\$0.10	5.0%
5 Visit Multi Family Child Swim Pass - Special Events         Y         \$ 56.00         \$ 57.70         \$1.70         3.0%           15 Visit Multi Adult Swim Pass         Y         \$ 52.00         \$ 54.00         \$2.00         3.8%           15 Visit Multi Child Swim Pass         Y         \$ 37.00         \$ 38.00         \$1.00         2.7%           15 Visit Multi Orer 60s Swim Pass         Y         \$ 440.00         \$ 145.00         \$5.00         3.6%           Membership - Adult         Y         \$ 90.00         \$ 93.00         \$3.00         3.3%           Membership - Child         Y         \$ 90.00         \$ 93.00         \$3.00         3.3%           Membership - Child         Y         \$ 75.00         \$ 77.00         \$2.00         2.7%           Membership - Family         Y         \$ 83.00         \$ 85.00         \$2.00         2.7%           Membership - Family         Y         \$ 182.00         \$ 187.00         \$5.00         2.7%           Meral Outdoor Pool Swim School         Y         \$ 8.30         \$ 9.00         \$0.70         8.4%           BICYLE RACK BILLBOARD - Advertising         W         Y         \$ 495.00         \$ 510.00         \$15.00         3.0%           1 Year Advertising Permit	5 Visit Multi Adult Swim Pass - Special Events	Υ	\$	20.80	\$	21.60	\$0.80	3.8%
15 Visit Multi Child Swim Pass	5 Visit Multi Child Swim Pass - Special Events	Υ	\$	14.80	\$	15.30	\$0.50	3.4%
15 Visit Multi Child Swim Pass	5 Visit Multi Family Child Swim Pass - Special Events	Υ	\$	56.00	\$	57.70	\$1.70	3.0%
15 Visit Multi Over 60s Swim Pass	15 Visit Multi Adult Swim Pass	Υ	\$	52.00	\$	54.00	\$2.00	3.8%
15 Visit Multi Family Child Swim Pass	15 Visit Multi Child Swim Pass	Y	\$	37.00	\$	38.00		2.7%
Membership - Adult         Y         \$ 90.00         \$ 93.00         \$3.00         3.3%           Membership - Child         Y         \$ 75.00         \$ 77.00         \$2.00         2.7%           Membership - Over 60s         Y         \$ 83.00         \$ 85.00         \$2.00         2.4%           Membership - Family         Y         \$ 182.00         \$ 187.00         \$5.00         2.7%           Rural Outdoor Pool Swim School         Y         \$ 8.30         \$ 9.00         \$0.70         8.4%           BICYCLE RACK BILLBOARD - Advertising         Installation and 3 Year Advertising Permit         Y         \$ 495.00         \$ 510.00         \$15.00         3.0%           1 Year Advertising Permit         Y         \$ 90.00         \$ 100.00         \$10.00         11.1%           BUILDING         BUILDING         W         \$ 90.00         \$ 100.00         \$13.20         3.0%           Dependant Relative Unit - Removal/Re-erection         Y         \$ 440.00         \$ 453.20         \$13.20         3.0%           Restump/Underpinning Permits         Y         \$ 440.00         \$ 453.20         \$13.20         3.0%           Builbing - Linspection         Y         \$ 410.00         \$ 453.20         \$13.20         3.0%				44.50				2.2%
Membership - Child         Y         \$ 75.00         \$ 77.00         \$2.00         2.7%           Membership - Over 60s         Y         \$ 83.00         \$ 85.00         \$2.00         2.4%           Membership - Family         Y         \$ 182.00         \$ 187.00         \$5.00         2.7%           Rural Outdoor Pool Swim School         Y         \$ 8.30         \$ 9.00         \$0.70         8.4%           BICYCLE RACK BILLBOARD - Advertising         BISCYCLE RACK BILLBOARD - Advertising Permit         Y         \$ 495.00         \$ 510.00         \$15.00         3.0%           1 Year Advertising Permit         Y         \$ 90.00         \$ 100.00         \$10.00         \$11.1%           BUILDING         BUILDING         W         \$ 90.00         \$ 100.00         \$10.00         \$11.1%           Dependant Relative Unit - Removal/Re-erection         Y         \$ 440.00         \$ 453.20         \$13.20         3.0%           Dependant Relative Unit - Removal/Re-erection         Y         \$ 440.00         \$ 453.20         \$13.20         3.0%           Dependant Relative Unit - Removal/Re-erection         Y         \$ 440.00         \$ 453.20         \$13.20         3.0%           Dependant Relative Unit - Removal/Re-erection         Y         \$ 411.95         \$ 424				140.00	_			
Membership - Over 60s         Y         \$ 83.00         \$ 85.00         \$2.00         2.4%           Membership - Family         Y         \$ 182.00         \$ 187.00         \$5.00         2.7%           Rural Outdoor Pool Swim School         Y         \$ 8.30         \$ 9.00         \$0.70         8.4%           BICYCLE RACK BILLBOARD - Advertising           Installation and 3 Year Advertising Permit         Y         \$ 495.00         \$ 510.00         \$15.00         3.0%           1 Year Advertising Permit         Y         \$ 90.00         \$ 100.00         \$10.00								
Membership - Family         Y         \$ 182.00         \$ 187.00         \$5.00         2.7%           Rural Outdoor Pool Swim School         Y         \$ 8.30         \$ 9.00         \$0.70         8.4%           BICYCLE RACK BILLBOARD - Advertising         Installation and 3 Year Advertising Permit         Y         \$ 495.00         \$ 510.00         \$15.00         3.0%           1 Year Advertising Permit         Y         \$ 495.00         \$ 100.00         \$10.00         11.1%           BUILDING         Use and a second of the second o								2.7%
Rural Outdoor Pool Swim School   Y \$ 8.30 \$ 9.00 \$0.70 8.4%	·						*	
Installation and 3 Year Advertising Permit	• • •						•	
Installation and 3 Year Advertising Permit		Υ	\$	8.30	\$	9.00	\$0.70	8.4%
1 Year Advertising Permit       Y       \$ 90.00       \$ 100.00       \$10.00       \$11.1%         BUILDING         Demolition/Removal Permits       Y       \$ 440.00       \$ 453.20       \$13.20       3.0%         Dependant Relative Unit - Removal/Re-erection       Y       \$ 440.00       \$ 453.20       \$13.20       3.0%         Restump/Underpinning Permits       Y       \$ 440.00       \$ 453.20       \$13.20       3.0%         BUILDING - All other Classes + Applicable Levies       The strain spection       Y       \$ 411.95       \$ 424.35       \$12.40       3.0%         Change of Use - 1 inspections       Y       \$ 11.95       \$ 424.35       \$12.40       3.0%         Change of Use - 2 inspections       Y       \$ 515.20       \$ 530.65       \$15.45       3.0%         Fee for all extra inspections other than those specified       Y       \$ 120.10       \$ 0.00       0.0%         Fee for inspections associated with building works       Y       \$ 132.10       \$ 136.05       \$3.95       3.0%         Inspections for other Municipalities       Y       \$ 198.40       \$ 204.40       \$6.00       3.0%         Miscellaneous - 3 inspections       Y       \$ 835.85       \$ 860.90       \$25.05       3.0% <tr< td=""><td></td><td>.,</td><td><u> </u></td><td>405.00</td><td>_</td><td>540.00</td><td>Ć45.00</td><td>2.00/</td></tr<>		.,	<u> </u>	405.00	_	540.00	Ć45.00	2.00/
BUILDING           Demolition/Removal Permits         Y \$ 440.00 \$ 453.20 \$13.20 3.0%           Dependant Relative Unit - Removal/Re-erection         Y \$ 440.00 \$ 453.20 \$13.20 3.0%           Restump/Underpinning Permits         Y \$ 440.00 \$ 453.20 \$13.20 3.0%           BUILDING - All other Classes + Applicable Levies         V \$ 411.95 \$ 424.35 \$12.40 3.0%           Change of Use - 1 inspection         Y \$ 515.20 \$ 530.65 \$15.45 3.0%           Fee for all extra inspections other than those specified         Y \$ 120.10 \$ 120.10 \$0.00 0.0%           Fee for inspections associated with building works         Y \$ 132.10 \$ 136.05 \$3.95 3.0%           Inspections for other Municipalities         Y \$ 198.40 \$ 204.40 \$6.00 3.0%           Minimum fee to \$60,000         Y \$ 835.85 \$ 860.90 \$25.05 3.0%           Miscellaneous - 3 inspections         Y \$ 647.35 \$ 666.75 \$19.40 3.0%           Miscellaneous - 4 inspections         Y \$ 704.95 \$ 726.05 \$21.10 3.0%           BUILDING - Class 1 Dwelling (Additions) + Applicable Levies         Y \$ 790.10 \$ 813.80 \$23.70 3.0%           Greater than \$100,001         Y \$ 968.60 \$ 997.65 \$29.05 3.0%           Minimum fee up to \$50,000         Y \$ 720.60 \$ 742.25 \$21.65 3.0%								
Demolition/Removal Permits         Y         \$ 440.00         \$ 453.20         \$13.20         3.0%           Dependant Relative Unit - Removal/Re-erection         Y         \$ 440.00         \$ 453.20         \$13.20         3.0%           Restump/Underpinning Permits         Y         \$ 440.00         \$ 453.20         \$13.20         3.0%           BUILDING - All other Classes + Applicable Levies         Use - 1 inspection         Y         \$ 411.95         \$ 424.35         \$12.40         3.0%           Change of Use - 2 inspections         Y         \$ 515.20         \$ 530.65         \$ \$15.45         3.0%           Fee for all extra inspections other than those specified         Y         \$ 120.10         \$ 10.00         0.0%           Fee for inspections associated with building works         Y         \$ 132.10         \$ 136.05         \$ 3.95         3.0%           Inspections for other Municipalities         Y         \$ 198.40         \$ 204.40         \$ 6.00         3.0%           Minimum fee to \$60,000         Y         \$ 835.85         \$ 860.90         \$ 25.05         3.0%           Miscellaneous - 3 inspections         Y         \$ 647.35         \$ 666.75         \$ 19.40         3.0%           BUILDING - Class 1 Dwelling (Additions) + Applicable Levies         Y	•	Y	\$	90.00	\$	100.00	\$10.00	11.1%
Dependant Relative Unit - Removal/Re-erection         Y         \$ 440.00         \$ 453.20         \$13.20         3.0%           Restump/Underpinning Permits         Y         \$ 440.00         \$ 453.20         \$13.20         3.0%           BUILDING - All other Classes + Applicable Levies         Under Classes + Applicable Levies         Y         \$ 411.95         \$ 424.35         \$12.40         3.0%           Change of Use - 2 inspections         Y         \$ 515.20         \$ 530.65         \$15.45         3.0%           Change of Use - 2 inspections         Y         \$ 120.10         \$ 120.10         \$ 0.00         0.0%           Fee for all extra inspections other than those specified         Y         \$ 120.10         \$ 0.00         0.0%           Fee for inspections associated with building works         Y         \$ 132.10         \$ 136.05         \$ 3.95         3.0%           Inspections for other Municipalities         Y         \$ 198.40         \$ 204.40         \$ 6.00         3.0%           Minimum fee to \$60,000         Y         \$ 835.85         \$ 860.90         \$ 25.05         3.0%           Miscellaneous - 3 inspections         Y         \$ 704.95         \$ 726.05         <		V	ċ	440.00	ċ	4E2 20	\$12.20	2.0%
Restump/Underpinning Permits         Y         \$ 440.00         \$ 453.20         \$13.20         3.0%           BUILDING - All other Classes + Applicable Levies           Change of Use - 1 inspection         Y         \$ 411.95         \$ 424.35         \$12.40         3.0%           Change of Use - 2 inspections         Y         \$ 515.20         \$ 530.65         \$15.45         3.0%           Fee for all extra inspections other than those specified         Y         \$ 120.10         \$ 0.00         0.0%           Fee for inspections associated with building works         Y         \$ 132.10         \$ 136.05         \$3.95         3.0%           Inspections for other Municipalities         Y         \$ 198.40         \$ 204.40         \$6.00         3.0%           Minimum fee to \$60,000         Y         \$ 835.85         \$ 860.90         \$25.05         3.0%           Miscellaneous - 3 inspections         Y         \$ 647.35         \$ 666.75         \$19.40         3.0%           Miscellaneous - 4 inspections         Y         \$ 704.95         \$ 726.05         \$21.10         3.0%           BUILDING - Class 1 Dwelling (Additions) + Applicable Levies         Y         \$ 790.10         \$ 813.80         \$23.70         3.0%           Greater than \$100,001         Y					_			
BUILDING - All other Classes + Applicable Levies           Change of Use - 1 inspection         Y \$ 411.95 \$ 424.35 \$ 12.40 3.0%           Change of Use - 2 inspections         Y \$ 515.20 \$ 530.65 \$ 15.45 3.0%           Fee for all extra inspections other than those specified         Y \$ 120.10 \$ 120.10 \$ 0.00 0.0%           Fee for inspections associated with building works         Y \$ 132.10 \$ 136.05 \$ 3.95 3.0%           Inspections for other Municipalities         Y \$ 198.40 \$ 204.40 \$ 6.00 3.0%           Minimum fee to \$60,000         Y \$ 835.85 \$ 860.90 \$ 25.05 3.0%           Miscellaneous - 3 inspections         Y \$ 647.35 \$ 666.75 \$ 19.40 3.0%           Miscellaneous - 4 inspections         Y \$ 704.95 \$ 726.05 \$ 21.10 3.0%           BUILDING - Class 1 Dwelling (Additions) + Applicable Levies         Y \$ 790.10 \$ 813.80 \$ 23.70 3.0%           Greater than \$100,000         Y \$ 968.60 \$ 997.65 \$ 29.05 3.0%           Minimum fee up to \$50,000         Y \$ 720.60 \$ 742.25 \$ 21.65 3.0%	·				_		•	
Change of Use - 1 inspection         Y         \$ 411.95         \$ 424.35         \$12.40         3.0%           Change of Use - 2 inspections         Y         \$ 515.20         \$ 530.65         \$15.45         3.0%           Fee for all extra inspections other than those specified         Y         \$ 120.10         \$ 0.00         0.0%           Fee for inspections associated with building works         Y         \$ 132.10         \$ 136.05         \$3.95         3.0%           Inspections for other Municipalities         Y         \$ 198.40         \$ 204.40         \$6.00         3.0%           Minimum fee to \$60,000         Y         \$ 835.85         \$ 860.90         \$25.05         3.0%           Miscellaneous - 3 inspections         Y         \$ 647.35         \$ 666.75         \$19.40         3.0%           Miscellaneous - 4 inspections         Y         \$ 704.95         \$ 726.05         \$21.10         3.0%           BUILDING - Class 1 Dwelling (Additions) + Applicable Levies         Y         \$ 790.10         \$ 813.80         \$23.70         3.0%           Greater than \$100,001         Y         \$ 968.60         \$ 997.65         \$29.05         3.0%           Minimum fee up to \$50,000         Y         \$ 720.60         \$ 742.25         \$21.65         3.0%	1. 1 0	'	ڔ	440.00	ڔ	455.20	Ç13.20	3.0%
Change of Use - 2 inspections         Y         \$ 515.20         \$ 530.65         \$15.45         3.0%           Fee for all extra inspections other than those specified         Y         \$ 120.10         \$ 0.00         0.0%           Fee for inspections associated with building works         Y         \$ 132.10         \$ 136.05         \$3.95         3.0%           Inspections for other Municipalities         Y         \$ 198.40         \$ 204.40         \$6.00         3.0%           Minimum fee to \$60,000         Y         \$ 835.85         \$ 860.90         \$25.05         3.0%           Miscellaneous - 3 inspections         Y         \$ 647.35         \$ 666.75         \$19.40         3.0%           Miscellaneous - 4 inspections         Y         \$ 704.95         \$ 726.05         \$21.10         3.0%           BUILDING - Class 1 Dwelling (Additions) + Applicable Levies         Y         \$ 790.10         \$ 813.80         \$23.70         3.0%           Greater than \$100,001         Y         \$ 968.60         \$ 997.65         \$29.05         3.0%           Minimum fee up to \$50,000         Y         \$ 720.60         \$ 742.25         \$21.65         3.0%		Υ	\$	411 95	Ś	424 35	\$12.40	3.0%
Fee for all extra inspections other than those specified         Y         \$ 120.10         \$ 0.00         0.0%           Fee for inspections associated with building works         Y         \$ 132.10         \$ 136.05         \$3.95         3.0%           Inspections for other Municipalities         Y         \$ 198.40         \$ 204.40         \$6.00         3.0%           Minimum fee to \$60,000         Y         \$ 835.85         \$ 860.90         \$25.05         3.0%           Miscellaneous - 3 inspections         Y         \$ 647.35         \$ 666.75         \$19.40         3.0%           Miscellaneous - 4 inspections         Y         \$ 704.95         \$ 726.05         \$21.10         3.0%           BUILDING - Class 1 Dwelling (Additions) + Applicable Levies         Y         \$ 790.10         \$ 813.80         \$23.70         3.0%           Greater than \$100,001         Y         \$ 968.60         \$ 997.65         \$29.05         3.0%           Minimum fee up to \$50,000         Y         \$ 720.60         \$ 742.25         \$21.65         3.0%								
Fee for inspections associated with building works         Y         \$ 132.10         \$ 136.05         \$3.95         3.0%           Inspections for other Municipalities         Y         \$ 198.40         \$ 204.40         \$6.00         3.0%           Minimum fee to \$60,000         Y         \$ 835.85         \$ 860.90         \$25.05         3.0%           Miscellaneous - 3 inspections         Y         \$ 647.35         \$ 666.75         \$19.40         3.0%           Miscellaneous - 4 inspections         Y         \$ 704.95         \$ 726.05         \$21.10         3.0%           BUILDING - Class 1 Dwelling (Additions) + Applicable Levies         \$50,001 to \$100,000         Y         \$ 790.10         \$ 813.80         \$23.70         3.0%           Greater than \$100,001         Y         \$ 968.60         \$ 997.65         \$29.05         3.0%           Minimum fee up to \$50,000         Y         \$ 720.60         \$ 742.25         \$21.65         3.0%								
Inspections for other Municipalities         Y         \$ 198.40         \$ 204.40         \$6.00         3.0%           Minimum fee to \$60,000         Y         \$ 835.85         \$ 860.90         \$25.05         3.0%           Miscellaneous - 3 inspections         Y         \$ 647.35         \$ 666.75         \$19.40         3.0%           Miscellaneous - 4 inspections         Y         \$ 704.95         \$ 726.05         \$21.10         3.0%           BUILDING - Class 1 Dwelling (Additions) + Applicable Levies         \$50,001 to \$100,000         Y         \$ 790.10         \$ 813.80         \$23.70         3.0%           Greater than \$100,001         Y         \$ 968.60         \$ 997.65         \$29.05         3.0%           Minimum fee up to \$50,000         Y         \$ 720.60         \$ 742.25         \$21.65         3.0%					_			
Minimum fee to \$60,000         Y         \$ 835.85         \$ 860.90         \$25.05         3.0%           Miscellaneous - 3 inspections         Y         \$ 647.35         \$ 666.75         \$19.40         3.0%           Miscellaneous - 4 inspections         Y         \$ 704.95         \$ 726.05         \$21.10         3.0%           BUILDING - Class 1 Dwelling (Additions) + Applicable Levies         Y         \$ 790.10         \$ 813.80         \$23.70         3.0%           Greater than \$100,001         Y         \$ 968.60         \$ 997.65         \$29.05         3.0%           Minimum fee up to \$50,000         Y         \$ 720.60         \$ 742.25         \$21.65         3.0%								
Miscellaneous - 3 inspections         Y         \$ 647.35         \$ 666.75         \$19.40         3.0%           Miscellaneous - 4 inspections         Y         \$ 704.95         \$ 726.05         \$21.10         3.0%           BUILDING - Class 1 Dwelling (Additions) + Applicable Levies         Y         \$ 790.10         \$ 813.80         \$23.70         3.0%           Greater than \$100,001         Y         \$ 968.60         \$ 997.65         \$29.05         3.0%           Minimum fee up to \$50,000         Y         \$ 720.60         \$ 742.25         \$21.65         3.0%					_			
Miscellaneous - 4 inspections         Y         \$ 704.95         \$ 726.05         \$21.10         3.0%           BUILDING - Class 1 Dwelling (Additions) + Applicable Levies           \$50,001 to \$100,000         Y         \$ 790.10         \$ 813.80         \$23.70         3.0%           Greater than \$100,001         Y         \$ 968.60         \$ 997.65         \$29.05         3.0%           Minimum fee up to \$50,000         Y         \$ 720.60         \$ 742.25         \$21.65         3.0%					_			
BUILDING - Class 1 Dwelling (Additions) + Applicable Levies         \$50,001 to \$100,000       Y \$ 790.10 \$ 813.80 \$23.70 3.0%         Greater than \$100,001       Y \$ 968.60 \$ 997.65 \$29.05 3.0%         Minimum fee up to \$50,000       Y \$ 720.60 \$ 742.25 \$21.65 3.0%								
\$50,001 to \$100,000       Y       \$ 790.10       \$ 813.80       \$23.70       3.0%         Greater than \$100,001       Y       \$ 968.60       \$ 997.65       \$29.05       3.0%         Minimum fee up to \$50,000       Y       \$ 720.60       \$ 742.25       \$21.65       3.0%							· · · · · · · · · · · · · · · · · · ·	
Greater than \$100,001       Y       \$ 968.60       \$ 997.65       \$29.05       3.0%         Minimum fee up to \$50,000       Y       \$ 720.60       \$ 742.25       \$21.65       3.0%		Υ	\$	790.10	\$	813.80	\$23.70	3.0%
Minimum fee up to \$50,000 Y \$ 720.60 \$ 742.25 \$21.65 3.0%	Greater than \$100,001	Υ				997.65	\$29.05	3.0%
Minor Internal Alterations + Applicable Levies - minimum fee Y \$ 466.80 \$ 480.80 \$14.00 3.0%	Minimum fee up to \$50,000	Υ	\$	720.60	\$	742.25	\$21.65	3.0%
	Minor Internal Alterations + Applicable Levies - minimum fee	Υ	\$	466.80	\$	480.80	\$14.00	3.0%

Description of Fees and Charges		7	2018/2019	;	2019/2020		
	GST		Fee		Fee	Variance	Variance
	Y/N		Inc GST		Inc GST	(\$)	(%)
BUILDING - Class 1 Dwelling (New) + Applicable Levies							
\$100,001 to \$125,000	Υ	\$	1,141.30	\$	1,175.50	\$34.20	3.0%
\$125,001 to \$150,000	Υ	\$	1,370.05	\$	1,411.15	\$41.10	3.0%
\$150,001 to \$200,000	Υ	\$	1,553.25	\$	1,599.85	\$46.60	3.0%
\$200,001 to \$250,000	Υ	\$	1,687.45	\$	1,738.05	\$50.60	3.0%
\$250,001 to \$325,000	Υ	\$	1,826.35	\$	1,881.10	\$54.75	3.0%
\$325,001 to \$500,000	Υ	\$	2,099.40	\$	2,162.40	\$63.00	3.0%
\$500,001 +	Υ	\$	2,450.70	\$	2,524.25	\$73.55	3.0%
Building - Class 1 Dwellings - New + Applicable Levies - Multi-Unit	V	Ċ	1 107 25	۲	1 222 25	¢3F 00	2.00/
Development - 2 Dwellings/Units	Υ	\$	1,197.35	\$	1,233.25	\$35.90	3.0%
Minimum fee up to \$100,000	Υ	\$	996.80	\$	1,026.75	\$29.95	3.0%
Re-erection of Dwelling - into municipality	Υ	\$	480.35	\$	494.80	\$14.45	3.0%
BUILDING - Class 10a Out Buildings + Applicable Levies							
Under \$5,000	Υ	\$	354.30	\$	364.95	\$10.65	3.0%
\$5,001 to \$10,000	Υ	\$	434.10	\$	447.15	\$13.05	3.0%
\$10,001 to \$40,000	Υ	\$	584.65	\$	602.25	\$17.60	3.0%
Over \$40,001	Υ	\$	761.40	\$	784.25	\$22.85	3.0%
BUILDING - Front Fences on Corner Allotments						·	
Under \$5,000	Υ	\$	314.65	\$	324.10	\$9.45	3.0%
Over \$5,001	Υ	\$	400.25	\$	412.25	\$12.00	3.0%
BUILDING - Misc. Service Fees						·	
Amendment / Variation to a Building Permit	Υ	\$	110.00	\$	113.30	\$3.30	3.0%
Assess the suitability of a relocated dwelling for transportation	Υ	\$	300.25	\$	309.25	\$9.00	3.0%
Building - Title Searches (as requested by Clients)	Υ	\$	61.60	\$	69.85	\$8.25	13.4%
Building - Title Searches (as requested by Clients) - Plan/Covenant Only	Υ	\$	22.00	\$	25.85	\$3.85	17.5%
Copy of Building Permits/Occupancy Permits/CFI (photocopying and file						·	
retrieval)	Υ	\$	61.60	\$	66.00	\$4.40	7.1%
Crossing Fee	Y	\$	110.00	\$	124.30	\$14.30	13.0%
Extension of Time for Building Permit	Υ	\$	217.80	\$	224.35	\$6.55	3.0%
Inspections on Lapsed Permits	Υ	\$	120.10	\$	123.75	\$3.65	3.0%
Liquor Licence Report (patron calculations)	Y	\$	198.40	\$	204.40	\$6.00	3.0%
Partial Compliance (Regulation 608)	Υ	\$	180.15	\$	185.55	\$5.40	3.0%
Performance Assessment/Combined Allotment/Change of Use	Υ	\$	168.15	\$	173.20	\$5.05	3.0%
Place of Public Entertainment (POPE)	Y	\$	249.25	\$	256.75	\$7.50	3.0%
Prescribed Temporary Structure	Y	\$	198.30	\$	204.20	\$5.90	3.0%
Project Housing Specification Booklets	<u>.</u> Ү	\$	16.50	\$	17.05	\$0.55	3.3%
Retrieval of Commercial Plans (photocopying and file retrieval)	Y	\$	105.60	\$	108.90	\$3.30	3.1%
Structure for Building Regulation Compliance Report from Council -	'	٧_	103.00	7	100.50	75.50	3.170
Inspection to provide evidence for a Building Regulation compliance report	Υ	\$	185.40	\$	190.95	\$5.55	3.0%
Structure for Building Regulation Compliance Report from Council -							
Administration costs to produce a Building Regulation report	Υ	\$	226.60	\$	233.40	\$6.80	3.0%
Structure for Building Regulation Compliance Report from Council - Further							
inspections to confirm any rectification works required and conducted	Υ	\$	185.40	ċ	190.95	\$5.55	3.0%
under a Building Order	ı	Ş	163.40	\$	130.33	\$3.33	3.070
Structure for Building Regulation Compliance Report from Council -							
	Υ	\$	51.50	\$	53.00	\$1.50	2.9%
Administrative cost to issue a letter stating illegal work can remain	V	Ċ	92.60	۲	96.00	¢2.20	2.00/
Retrieval of House Plans (photocopying and file retrieval)	Υ	\$	83.60	\$	86.90	\$3.30	3.9%
BUILDING - Swimming Pools	٧/	۲	220.05	Ċ	220.20	ćo cr	2.00/
Under \$5,000 (minimum fee)	Y	\$	320.65	\$	330.30	\$9.65	3.0%
\$5,001 to \$20,000	Y	\$	572.90	\$	590.10	\$17.20	3.0%
Over \$20,000	Υ	\$	682.40	\$	702.85	\$20.45	3.0%

Description of Fees and Charges		;	2018/2019	7	2019/2020		
	GST		Fee		Fee	Variance	Variance
	Y/N		Inc GST		Inc GST	(\$)	(%)
BUSINESS CENTRE - Office Rental Per month - Anchor Rate							
Shed 1 - Anchor Rate	Υ	\$	633.00	\$	652.00	\$19.00	3.0%
Shed 2 - Anchor Rate	Υ	\$	633.00	\$	652.00	\$19.00	3.0%
Shed 3 - Anchor Rate	Y	\$	633.00	\$	652.00	\$19.00	3.0%
Shed 4 - Anchor Rate	Y	\$	633.00	\$	652.00	\$19.00	3.0%
Shed 5 - Anchor Rate Shed 6 - Anchor Rate	Y	\$ \$	1,015.00	\$	1,045.00 1,045.00	\$30.00 \$30.00	3.0%
Suite 1 - Anchor Rate	Y	۶ \$	1,015.00 791.00	۶ \$	815.00	\$24.00	3.0%
Suite 2 - Anchor Rate	Y	\$	827.00	\$	852.00	\$25.00	3.0%
Suite 5 - Anchor Rate	Y	\$	538.00	\$	554.00	\$16.00	3.0%
Suite 6 - Anchor Rate	Y	\$	755.00	\$	778.00	\$23.00	3.0%
Suite 7 - Anchor Rate	Υ	\$	647.00	\$	666.00	\$19.00	2.9%
Suite 8 - Anchor Rate	Υ	\$	755.00	\$	778.00	\$23.00	3.0%
Suite 9 - Anchor Rate	Υ	\$	647.00	\$	666.00	\$19.00	2.9%
Suite 10 - Anchor Rate	Υ	\$	647.00	\$	666.00	\$19.00	2.9%
Suite 11 - Anchor Rate	Υ	\$	360.00	\$	371.00	\$11.00	3.1%
Suite 12 - Anchor Rate	Υ	\$	360.00	\$	371.00	\$11.00	3.1%
Suite 13 - Anchor Rate	Υ	\$	574.00	\$	591.00	\$17.00	3.0%
Suite 14 - Anchor Rate	Υ	\$	611.00	\$	629.00	\$18.00	2.9%
Suite 15 - Anchor Rate	Υ	\$	611.00	\$	629.00	\$18.00	2.9%
Suite 16 - Anchor Rate	Υ	\$	864.00	\$	890.00	\$26.00	3.0%
Suite 22 - Anchor Rate	Y	\$	1,365.00	\$	815.00	(\$550.00)	(40.3%)
Suite 23 - Anchor Rate	Υ	\$	-	\$	591.00	\$591.00	
BUSINESS CENTRE - Office Rental Per month - Incubator Rate	V	ć	E92.00	۲,	E92.00	\$0.00	0.00/
Shed 1 - Incubator Rate Shed 2 - Incubator Rate	Y	\$ \$	583.00 583.00	\$	583.00 583.00	\$0.00 \$0.00	0.0%
Shed 3 - Incubator Rate	Y	\$	583.00	\$	583.00	\$0.00	0.0%
Shed 4 - Incubator Rate	Y	\$	583.00	\$	583.00	\$0.00	0.0%
Shed 5 - Incubator Rate	Υ	\$	935.00	\$	935.00	\$0.00	0.0%
Shed 6 - Incubator Rate	Υ	\$	935.00	\$	935.00	\$0.00	0.0%
Suite 1 - Incubator Rate	Υ	\$	733.00	\$	733.00	\$0.00	0.0%
Suite 2 - Incubator Rate	Υ	\$	766.00	\$	766.00	\$0.00	0.0%
Suite 5 - Incubator Rate	Υ	\$	499.00	\$	499.00	\$0.00	0.0%
Suite 6 - Incubator Rate	Υ	\$	700.00	\$	700.00	\$0.00	0.0%
Suite 7 - Incubator Rate	Υ	\$	600.00	\$	600.00	\$0.00	0.0%
Suite 8 - Incubator Rate	Υ	\$	700.00	\$	700.00	\$0.00	0.0%
Suite 9 - Incubator Rate	Υ	\$	600.00	\$	600.00	\$0.00	0.0%
Suite 10 - Incubator Rate	Υ	\$	600.00	\$	600.00	\$0.00	0.0%
Suite 11 - Incubator Rate	Y	\$	333.00	\$	333.00	\$0.00	0.0%
Suite 12 - Incubator Rate	Y	\$	333.00	\$	333.00	\$0.00	0.0%
Suite 13 - Incubator Rate	Y	\$	532.00	\$	532.00	\$0.00	0.0%
Suite 14 - Incubator Rate Suite 15 - Incubator Rate	Y	\$ \$	567.00	\$	567.00	\$0.00 \$0.00	0.0%
Suite 15 - Incubator Rate  Suite 16 - Incubator Rate	Y	۶ \$	567.00 799.00	۶ \$	567.00 799.00	\$0.00	0.0%
Suite 22 - Incubator Rate	Y	\$	1,266.00	\$	733.00	(\$533.00)	(42.1%)
Suite 23 - Incubator Rate	Y	\$	-	\$	532.00	\$532.00	(42.170)
BUSINESS CENTRE - Venue Hire		Ť		Υ	332.00	ψ33 <u>2</u> .00	
Board Room - Full Day	Υ	\$	151.00	\$	156.00	\$5.00	3.3%
Board Room - Half Day	Υ	\$	91.00	\$	94.00	\$3.00	3.3%
Board Room - Full Day (incubator tenant rate)	Υ	\$	75.00	\$	77.00	\$2.00	2.7%
Board Room - Half Day (incubator tenant rate)	Υ	\$	45.00	\$	46.00	\$1.00	2.2%
Catering - Tea and Coffee (per head)	N	\$	3.60	\$	3.70	\$0.10	2.8%
Conference Phone Hire	Υ	\$	17.00	\$	17.50	\$0.50	2.9%
Currawong Room - Half Day	Υ	\$	91.00	\$	94.00	\$3.00	3.3%
Currawong Room - Full Day	Υ	\$	150.00	\$	156.00	\$6.00	4.0%
Currawong Room - Full Day (incubator tenant rate)	Υ	\$	75.00	\$	77.00	\$2.00	2.7%

Description of Fees and Charges	GST	2	2018/2019	2	019/2020	Variance	Variance
	Y/N		Fee Inc GST		Fee Inc GST	(\$)	(%)
Currawong Room - Half Day (incubator tenant rate)	Y	\$	45.00	\$	46.00	\$1.00	2.2%
Kingfisher Room - Full Day	Υ	\$	114.00	\$	117.00	\$3.00	2.6%
Kingfisher Room - Half Day	Υ	\$	64.00	\$	66.00	\$2.00	3.1%
Meeting Room - Full Day	Υ	\$	114.00	\$	117.00	\$3.00	2.6%
Meeting Room - Half Day	Υ	\$	64.00	\$	66.00	\$2.00	3.1%
Office Space	Υ	\$	64.00	\$	66.00	\$2.00	3.1%
Projector Hire	Υ	\$	55.00	\$	55.00	\$0.00	0.0%
Training Room - Full Day	Υ	\$	213.00	\$	219.00	\$6.00	2.8%
Training Room - Half Day	Υ	\$	152.00	\$	157.00	\$5.00	3.3%
Training Room - Full Day (incubator tenant rate)	Υ	\$	106.00	\$	109.00	\$3.00	2.8%
Training Room - Half Day (incubator tenant rate)	Υ	\$	76.00	\$	78.00	\$2.00	2.6%
Virtual Tenancy (no phone service)	Υ	\$	151.00	\$	155.00	\$4.00	2.6%
Virtual Tenancy (with phone service)	Υ	\$	198.00	\$	204.00	\$6.00	3.0%
NBN (per month)	<u>.</u> Ү	\$	46.00	\$	47.00	\$1.00	2.2%
Photocopying/Scanning	<u>.</u> Ү		ost + GST		Cost + GST	φ <u>1.00</u>	2,270
BUSINESS CENTRE - Regional Sponsored Migration Scheme	'		.030 - 031		2030 - 031		
Processing of Regional Sponsored Migration Visa	Y	\$	_	\$	715.00	\$715.00	
CHILDREN AND YOUTH SERVICES		<u>, , , , , , , , , , , , , , , , , , , </u>		٧	713.00	Ş7 13.00	
CHEDREN AND TOO IN SERVICES		Δο	s per lease	Δο	s per lease		
ACE College	Υ		greement		greement	-	-
			s per lease		s per lease		
GV Calisthenics	Υ		greement		greement	-	-
Nerdmaina	N	\$	10.00	\$	10.00	\$0.00	0.0%
Carnevil	N	\$	10.00	\$	10.00	\$0.00	0.0%
CHILDREN AND YOUTH SERVICES - (\$100 bond required upon collection o		<u>,</u>	10.00	7	10.00	\$0.00	0.070
Riverside - half day	N	\$	38.00	\$	40.00	\$2.00	5.3%
Riverside - full day	N	\$	76.00	\$	79.00	\$3.00	3.9%
CHILDREN AND YOUTH SERVICES - Best Start Levies	14	<u>,</u>	70.00	۲	73.00	\$5.00	3.370
Encouraging Language Development in Early Childhood Settings	N	\$	200.00	\$	195.00	(\$5.00)	(2.5%)
Integrated Practice training	N	\$	270.00	\$	270.00	\$0.00	0.0%
CHILDREN AND YOUTH SERVICES - Family Day Care	14	Ş	270.00	Ş	270.00	\$0.00	0.0%
Educator Levy	N	\$	19.50	\$	20.00	\$0.50	2.6%
Parent levy	N	\$	21.50	\$	22.00	\$0.50	2.3%
CHILDREN AND YOUTH SERVICES - Kindergarten	IN	ې	21.30	Ş	22.00	Ş0.30	2.5/0
Pre-Kinder Term Fees (1 July 2019 to 31 December 2019)	N	\$	160.00	\$	170.00	\$10.00	6.3%
Pre-Kinder Term Fees (1 January 2020 to 30 June 2020)	N	\$	170.00	\$	180.00	\$10.00	5.9%
Kindergarten Fees (1 July 2019 to 31 December 2019)		\$				\$10.00	
· · · · · · · · · · · · · · · · · · ·	N N	۶ \$	365.00	\$	375.00 394.00	•	2.7%
Kindergarten Fees (1 January 2020 to 30 June 2020)		Ş	375.00	Ş	394.00	\$19.00	5.1%
CHILDREN AND YOUTH SERVICES - Long Day Care Centres - Effective 1 July	N N	\$	107.00	Ċ	112.00	\$5.00	4.7%
Daily (full day)  CHILDREN AND YOUTH SERVICES - Occasional Care - Effective 1 July 2018	IN	Ş	107.00	\$	112.00	\$5.00	4.7%
·	N.	<u>_</u>	107.00	<u>,</u>	112.00	¢r. 00	4.70/
Nancy Vibert Occasional Care - 1 Child (per day)	N N	\$	107.00	\$	112.00	\$5.00	4.7%
Occasional Care (CCS) (Per Hour)	N	\$	10.50	\$	11.00	\$0.50	4.8%
Rural Occasional Care - 5 hour session	N	\$	35.00	\$	38.00	\$3.00	8.6%
Aquamoves Occasional Care - Member - 1 Child (per hour)	N N	\$	7.00	\$	7.00	\$0.00	0.0%
Aquamoves Occasional Care - Non Member - 1 Child (per hour)	N N	\$	8.00	\$	8.00	\$0.00	0.0%
Aquamoves Occasional Care - Genuine Occasional Care 1 Child (per hour)	N	\$	10.50	\$	11.00	\$0.50	4.8%

Description of Fees and Charges	GST Y/N	2	2018/2019 Fee	2	2019/2020 Fee	Variance	Variance
	T/IN		Inc GST		Inc GST	(\$)	(%)
CORPORATE SERVICES - Provision of Information							
Copy of current or one previous year rates notice - Mail out of invoice (pick	Υ	\$	16.00	\$	16.50	\$0.50	3.1%
up/email/electronic copy of current notice is free of charge)	•		10.00	<u> </u>	10.50	Ψ0.50	J.170
Copy of any other rate notice (per rating year - available for seven (7) years	Υ	\$	43.00	\$	44.00	\$1.00	2.3%
prior to the previous rating year)							
Dishonoured Payment Administration Fee (per search per rates	N	\$	15.00	\$	15.00	\$0.00	0.0%
Debt Collection legal fees passed on to ratepayers	Υ	i	Cost nclusive of	iı	Cost nclusive of	-	
Land Information Certificate - Guaranteed 24 Hr. turnaround (per rates assessment includes standard application fee)	Υ	\$	88.00	\$	89.00	\$1.00	1.1%
Property Information Archive Search (per search per rates assessment)	Υ	\$	75.50	\$	76.00	\$0.50	0.7%
Property Sales Register (per two calendar months)	Y	\$	86.50	\$	87.00	\$0.50	0.6%
HEALTH - Registered Premises	'	٧	80.50	۲	87.00	70.50	0.070
Food Company Certificates	Υ	\$	42.90	Ś	41.00	(\$1.90)	(4.4%)
Food Sampling	Y	_	Cost + GST		cost + GST	(\$1.50)	(4.470)
Follow Up Food Sampling Non-Compliance	Y		Cost + GST		ost + GST		
Food Premises Class 1 - annual registration base fee. Class 1 food premises a						otentially haza	rdous
food that is served to venerable groups, such as hospitals, child care centres							
nursing homes and hostels.							
Annual Registration - Class 1	N	\$	640.00	\$	660.00	\$20.00	3.1%
Fee per employee > 5 - Class 1	N	\$	24.00	\$	25.00	\$1.00	4.2%
Maximum Fee - Class 1	N	\$	4,580.00		4,720.00	\$140.00	3.1%
Food Premises Class 2 - annual registration base fee. Class 1 food premises a	are tho	ose v		•	•	•	
potentially hazardous foods which need correct temperatures control during							
food outlets, pubs, caterers, delicatessens, supermarkets with delicatessens	_						
Annual Registration - Class 2	N	\$	640.00	\$	660.00	\$20.00	3.1%
Fee per employee > 5 - Class 2	N	\$	24.00	\$	25.00	\$1.00	4.2%
Maximum Fee - Class 2	N	\$	4,580.00	\$	4,720.00	\$140.00	3.1%
Food and Accommodation (B&Bs and accommodation establishments with breakfast only) - Class 2	N	\$	345.00	\$	360.00	\$15.00	4.3%
Food Vehicle - Class 2	N	\$	320.00	\$	330.00	\$10.00	3.1%
Food Premises Not for Profit Body/Community Group - Class 2	N	\$		\$	330.00	\$10.00	3.1%
Food Premises Class 3 - annual registration base fee. Class 3 food premises a				_			
unpackaged low risk foods or the sale of pre-packaged potentially hazardou							_
food only, wholesalers distributing pre-packaged foods, fruit and vegetable						_	,,
Annual Registration - Class 3	N	\$	235.00	\$	245.00	\$10.00	4.3%
Fee per employee >5 - Class 3	N	\$	23.00	\$	24.00	\$1.00	4.3%
Food and Accommodation (B&Bs and accommodation establishments with breakfast only) - Class 3	N	\$	345.00	\$	360.00	\$15.00	4.3%
Food Vehicle - Class 3	N	\$	235.00	\$	245.00	\$10.00	4.3%
Food Premises Not for Profit Body/Community Group - Class 3	N	\$	125.00	\$	130.00	\$5.00	4.0%
HEALTH - Transfers	11	ڔ	123.00	ڔ	130.00	\$5.00	4.076
Transfer Inspection Fee - Food premises Class 1 and 2	N	\$	325.00	\$	340.00	\$15.00	4.4%
Transfer Inspection Fee - Food premises FSP exempt	N	\$	114.00	\$	120.00	\$6.00	5.0%
Transfer Inspection Fee - Health premises	N	\$	114.00	\$	120.00	\$6.00	5.0%
Transfer of Registration Certificate (Food and Health)	N	\$	54.00	\$	56.00	\$2.00	3.6%
Transfer Inspection Fee - Caravan Park	N	\$	440.00	\$	340.00	(\$100.00)	(29.4%)
Health - Transfer of registration Certificate - CP	N	-	Fee Units		Fee Units	(\$100.00)	(23.470)
HEALTH - Food Act	14		ree onits		ree onits		
Non-compliance inspections	N	\$	234.00	\$	245.00	\$11.00	4.7%
HEALTH - Health Act	11	٧	254.00	٧	243.00	\$11.00	4.770
Health Premises, Beauty Parlour, Tattooist	N	\$	125.00	\$	130.00	\$5.00	4.0%
Prescribed Accommodation only - (more than 5 people accommodated)	N	\$	235.00	\$	245.00	\$10.00	4.3%
Hairdresser - One-off registration	N	\$	155.00	<del>ب</del> \$	200.00	\$45.00	29.0%
HEALTH - Head Lice Lotion	14	٧	155.00	٧	200.00	Ç- <del>1</del> 3.00	25.070
School Visits	Υ		Cost + GST		Cost + GST	-	-
	•		2000 - 001				

Description of Fees and Charges	GST		2018/2019	2	2019/2020	Variance	Variance
	Y/N		Fee		Fee	(\$)	(%)
	1/14		Inc GST		Inc GST	(\$)	(70)
HEALTH - Immunisation costs to visit businesses							
Base fee - businesses up to 10 people	Υ	\$	115.00	\$	120.00	\$5.00	4.3%
Vaccinations - Flu	Υ		Cost + GST		Cost	-	
Vaccinations - Hep A course	Υ		Cost + GST		Cost	-	
Vaccinations - Hep A dose	Υ		Cost + GST		Cost	-	
Vaccinations - Hep B course	Υ		Cost + GST		Cost	-	
Vaccinations - Hep B dose	Υ		Cost + GST		Cost	-	
Vaccinations - Hep A and Hep B course (3)	Υ		Cost + GST		Cost	-	
Vaccinations - Hep A and Hep B dose	Υ		Cost + GST		Cost	-	
Vaccinations - Boostrix	Y		Cost + GST		Cost	-	
Immunisation Record Retrievals (for children 18 years and over)	Υ	\$	30.00	\$	31.00	\$1.00	3.3%
HEALTH - Syringe Containers (Businesses Only)						<u>.</u>	
Syringe container	Υ	\$	9.50	\$	9.90	\$0.40	4.2%
Syringe container purchase 1 litre	Υ		Cost + GST		Cost + GST	-	
Syringe container purchase 2 litre	Υ		Cost + GST		Cost + GST	-	
Syringe container disposal 1 litre	Υ		Cost + GST		Cost + GST	-	
Syringe container disposal 2 litre	Υ		Cost + GST	(	Cost + GST	-	
HEALTH - Septic Tank Permits							
Installation	N	\$	438.00	\$	453.00	\$15.00	3.4%
Septic Tank Alteration - Minor	N	\$	146.00	\$	151.00	\$5.00	3.4%
Septic Tank Alteration - Major	N	\$	292.00	\$	302.00	\$10.00	3.4%
Septic Tank Infringement - Corporate	N		5 Penalty		5 Penalty	_	_
- Corporate	.,		Units		Units		
Septic Tank Infringement - Individual	N		10 Penalty		10 Penalty	_	_
			Units		Units		
Septic Tank Plan Retrieval fee	Υ	\$	30.00	\$	31.00	\$1.00	3.3%
KIDSTOWN				_		<u> </u>	
Area Booking (per hour)	Y	\$	11.30	\$	11.60	\$0.30	2.7%
Casual Entry	Υ		Gold Coin		Gold Coin	_	_
			Donation		Donation		
Casual Ride	Υ	\$	3.50		3.50	\$0.00	0.0%
All Day Train Pass	Υ	\$	10.00	\$	10.00	\$0.00	0.0%
Casual Ride (special)	Υ	\$	2.30	\$	2.30	\$0.00	0.0%
Ride Multi Ride Pass (15)	Υ	\$	38.50	\$	38.50	\$0.00	0.0%
Train - After Hours (first hour)	Υ	\$	165.00	\$	170.10	\$5.10	3.1%
Train - After Hours (additional hours)	Υ	\$	54.55	\$	56.30	\$1.75	3.2%
Event Booking - per event	Υ	\$	58.50	\$	58.50	\$0.00	0.0%
Clown - Face Painting/Balloons (first hour)	Υ	\$	165.00	\$	170.10	\$5.10	3.1%
Clown - Face Painting/Balloons (additional hours)	Υ	\$	54.60	\$	56.30	\$1.70	3.1%
Inflatable Arch (per day)	Υ	\$	165.00	\$	170.00	\$5.00	3.0%
School Booking (per student)	Υ	\$	1.50	\$	1.55	\$0.05	3.3%
School group - Work placement program (per hour/per student - max 6)	Υ	\$	81.40	\$	84.00	\$2.60	3.2%
School group - Work placement program (additional Students per hour)	Υ	\$	8.65	\$	9.00	\$0.35	4.0%
School group - Work placement program (Semester - 1.5hs session)	Υ	\$	1,957.00	\$	2,017.50	\$60.50	3.1%
School group - Work placement program (Semester - 2 hour session)	Υ	\$	2,605.90	\$	2,690.00	\$84.10	3.2%
Educational Programs	Υ	\$	11.35	\$	11.70	\$0.35	3.1%
Schools Talk (per hour)	Υ	\$	54.00	\$	56.30	\$2.30	4.3%
Events - Site Hire - Stales (per day) (Not for Profit)	Υ	\$	56.50	\$	56.50	\$0.00	0.0%
Events - Site Hire - Stales (per day)	Υ	\$	113.00	\$	113.00	\$0.00	0.0%
Events - Small Event Area	<u>.</u> Ү	\$	30.90	\$	31.90	\$1.00	3.2%
Jan Maude Lawns - Small Event (max 4 hours)	Y	\$	61.85	\$	63.80	\$1.95	3.2%
Jan Maude Lawns - Small Event (additional hours)	<u>.</u> Ү	\$	16.50	\$	17.00	\$0.50	3.0%
Jan Maude Lawns - Medium Event/Fundraisers (max 4 hours)	Y	\$	165.00	\$	170.00	\$5.00	3.0%
Jan Maude Lawns - Medium Event/Fundraisers (additional hours)	Y	<del>ب</del> \$	21.65	\$	22.30	\$0.65	3.0%
Jan Maude Lawns - Large Event (max 4 hours)	<u>'</u>	\$	542.00	\$	558.30	\$16.30	3.0%
Jan Maude Lawns - Large Event (max 4 nours)  Jan Maude Lawns - Large Event (additional hours)	Y	۶ \$	43.30	\$	44.70	\$10.30	3.2%
Jan Madac Lawiis Laige Lyent (additional flours)		ڔ	43.30	٧	<del>-11.</del> /U	71.40	J.Z/0

Description of Fees and Charges	2018/2019		2018/2019 2019/2020		2019/2020		Manianas	
	GST Y/N		Fee		Fee	Variance (\$)	Variance (%)	
	1/10		Inc GST		Inc GST	(5)	(70)	
Wagon Domain - Small Event (per day)	Υ	\$	61.90	\$	63.80	\$1.90	3.1%	
Wagon Domain - Small Event (per hour)	Υ	\$	16.50	\$	17.00	\$0.50	3.0%	
Wagon Domain - Medium Event/Fundraiser (max 4 hours)	Υ	\$	154.50	\$	159.30	\$4.80	3.1%	
Wagon Domain - Medium Event/Fundraiser (additional hours)	Υ	\$	20.60	\$	21.20	\$0.60	2.9%	
Wagon Domain - Large Events (max 4 hours)	Υ	\$	432.70	\$	446.10	\$13.40	3.1%	
Wagon Domain - Large Events (additional hours)	Y	\$	38.15	\$	39.30	\$1.15	3.0%	
Food Hub. Large Event (per day)	Y Y	\$	763.00	\$	786.50	\$23.50	3.1%	
Food Hub - Large Event (max 4 hours)	Υ	\$	541.00	\$	558.00	\$17.00	3.1%	
Peppercorn gardens / Wagon domain/Junction shelter-packaged areas - Major Event/Wedding (max 4 hours)	Υ	\$	705.60	\$	727.50	\$21.90	3.1%	
Peppercorn gardens / Wagon domain/Junction shelter-packaged areas -								
Major Event/Wedding (additional hours)	Υ	\$	108.20	\$	111.50	\$3.30	3.0%	
Peppercorn gardens / Wagon domain/Junction shelter-packaged areas-								
Major Event/Wedding (per day)	Υ	\$	1,032.00	\$	1,063.60	\$31.60	3.1%	
Peppercorn gardens / Wagon domain -packaged areas - Large Event (max	.,		400.00	_		410.50	2.12/	
4 hours)	Υ	\$	433.00	\$	446.50	\$13.50	3.1%	
Peppercorn gardens / Wagon domain -packaged areas - Large Event	V	Ļ	00.00	۲	101.00	¢2.00	2 10/	
(additional hours)	Υ	\$	98.00	\$	101.00	\$3.00	3.1%	
Peppercorn gardens / Wagon domain -packaged areas Large Event (per	Υ	\$	865.30	\$	892.20	\$26.90	3.1%	
day)		ب 	805.50		032.20		3.170	
Munch or Crunch Rooms (Per Hour)	Υ	\$	-	\$	50.00	\$50.00		
Munch or Crunch Rooms (4 hour Hire)	Υ	\$	-	\$	175.00	\$175.00		
Munch or Crunch Rooms (Per Day)	Υ	\$	-	\$	250.00	\$250.00		
Munch and Crunch Rooms - Twin room hire (Per Hour)	Υ	\$	-	\$	60.00	\$60.00		
Munch and Crunch Rooms - Twin room hire (4 hour Hire)	Υ	\$	-	\$	210.00	\$210.00		
Munch and Crunch Rooms - Twin room hire (Per Day)	Υ	\$		\$	300.00	\$300.00		
Munch or Crunch Rooms (Per Hour) - Registered Community group	Υ	\$	-	\$	40.00	\$40.00		
Munch or Crunch Rooms (4 Hours Hire) - Registered Community group	Y	\$	-	\$	140.00	\$140.00		
Munch or Crunch Rooms (Day Rate) - Registered Community group	Υ	\$	-	\$	200.00	\$200.00		
Munch and Crunch Rooms - Twin room hire (Per Hour) - Registered	Υ	\$	-	\$	48.00	\$48.00		
Community group						•		
Munch and Crunch Rooms - Twin room hire (4 Hours Hire) - Registered	Υ	\$	-	\$	168.00	\$168.00		
Community group  Munch and Crunch Rooms - Twin room hire (Per Day) - Registered								
Community group	Υ	\$	-	\$	240.00	\$240.00		
LOCAL LAWS - Permits								
Permits - Footpath Advertising (per year)	N	\$	96.00	\$	100.00	\$4.00	4.2%	
Permits - Goods on display - Street advertising (per year)	N	\$	96.00	\$	100.00	\$4.00	4.2%	
Permits - Outdoor Dining Unlicensed	N	\$	320.00	\$	330.00	\$10.00	3.1%	
Permits - Outdoor Dining Licenced	N	\$	620.00	\$	640.00	\$20.00	3.2%	
Permits - Consumption of Liquor	N	\$	67.00	\$	100.00	\$33.00	49.3%	
Permits - Fireworks	N	\$	-	\$	100.00	\$100.00	13.370	
Permits - Event - Commercial	N	\$	67.00	\$	100.00	\$33.00	49.3%	
Permits - Parking in the Mall - Temporary	N	\$	17.00	\$	18.00	\$1.00	5.9%	
Permits - Parking in the Mall - Delivery 12 months (Single)	N	\$	180.00	\$	185.00	\$5.00	2.8%	
Permits - Parking in the Mall - Delivery 12 months (Multiple)	N	\$	360.00	\$	370.00	\$10.00	2.8%	
Permits - Temporary Camping	N	\$	525.00	\$	540.00	\$15.00	2.9%	
Schedule 13 Permit to Burn	N	\$	67.00	\$	70.00	\$3.00	4.5%	
Permits - Busking	N	\$	67.00	\$	70.00	\$3.00	4.5%	
Event and Permit Insurance	N	\$	30.00	\$	31.00	\$1.00	3.3%	
Itinerant Trader Application Fee	N	\$	67.00	\$	100.00	\$33.00	49.3%	
Itinerant Trader Full Year	N	\$	670.00	\$	690.00	\$20.00	3.0%	
Itinerant Trader Power Charge Per Day	N	\$	7.00	\$	7.00	\$0.00	0.0%	
Itinerant Trader Seasonal Permit (6 months)	N	\$	450.00	\$	463.00	\$13.00	2.9%	
Itinerant Trader Single Day	N	\$	67.00	\$	70.00	\$3.00	4.5%	
Itinerant Trader Weekend Trade (Fri-Sun Only)	N	\$	560.00	\$	577.00	\$17.00	3.0%	

Description of Fees and Charges		7	2018/2019	2019/2020		
	GST Y/N		Fee	Fee	Variance (\$)	Variance (%)
	1/IN		Inc GST	Inc GST	(4)	(70)
Local Laws Fines	N	\$	200.00	\$ 200.00	\$0.00	0.0%
Environmental Protection Act Fine	Υ	\$	359.70	\$ 359.70	\$0.00	0.0%
LOCAL LAWS - Impounded items						
Impounded Items	N	\$	95.00	\$ 98.00	\$3.00	3.2%
Impounded vehicles - release	N	\$	340.00	\$ 350.00	\$10.00	2.9%
Impounded vehicles - towing	Υ	\$	148.50	\$ 153.00	\$4.50	3.0%
Sale of impounded vehicles	Υ	\$	50.00	\$ 51.00	\$1.00	2.0%
NEIGHBOURHOODS						
Street Rider - User Charges	N		Gold Coin Donation	Gold Coin Donation	-	-
PARKING - Meter Bag Permits - Builder (per bay)						
Per Day	Υ	\$	27.00	\$ 27.00	\$0.00	0.0%
Per Week	Υ	\$	110.00	\$ 110.00	\$0.00	0.0%
PARKING - Meter Bag Permits Promotional (per bay)						
Per Day	Υ	\$	27.00	\$ 27.00	\$0.00	0.0%
PARKING - On Street Parking (per bay)						
Meters (per hour)	Υ	\$	1.50	\$ 1.50	\$0.00	0.0%
PARKING - Off Street Car Parks - Outer CBD						
Edward Street Car Park (per hour)	Υ	\$	1.50	\$ 1.50	\$0.00	0.0%
Fryers Street Car Park (per hour)	Υ	\$	1.50	\$ 1.50	\$0.00	0.0%
Fryers/Edward Street Car Park (per hour)	Υ	\$	1.50	\$ 1.50	\$0.00	0.0%
Maude Street Car Park (per hour)	Υ	\$	1.50	\$ 1.50	\$0.00	0.0%
PARKING - Off Street Car Parks - Inner CBD						
High Rowe Car Park (per hour)	Υ	\$	1.50	\$ 1.50	\$0.00	0.0%
Stewart Street Car Park (per hour)	Υ	\$	1.50	\$ 1.50	\$0.00	0.0%
West Walk Car Park (per hour)	Υ	\$	1.50	\$ 1.50	\$0.00	0.0%
Wyndham Mall Car Park (per hour)	Υ	\$	1.50	\$ 1.50	\$0.00	0.0%
PARKING - Permits						
Annual Parking Permit (designated car parks)	Υ	\$	1,380.00	\$ 1,380.00	\$0.00	0.0%
RIVERLINKS - Eastbank: Commercial Hire						
Entire Venue (Per Event)	Υ	\$	2,155.00	\$ 2,220.00	\$65.00	3.0%
Auditorium (Per Event)	Υ	\$	-	\$ 1,700.00	\$1,700.00	
Large Function Space - Function Room 1 & 2 (Per Event)	Υ	\$	1,235.00	\$ 1,270.00	\$35.00	2.8%
Large Function Space - Function Room 1 & 2 (Per Performance)	Υ	\$	1,600.00	\$ 1,650.00	\$50.00	3.1%
Large Function Space - Function Room 1 & 2 (Business hours - 4 hours max)	Υ	\$	750.00	\$ 770.00	\$20.00	2.7%
Small Function Space - Function Room 1 or 2 (Per Event)	Υ	\$	930.00	\$ 960.00	\$30.00	3.2%
Small Function Space - Function Room 1 or 2 (Business hours - 4 hours max)	Υ	\$	430.00	\$ 460.00	\$30.00	7.0%
Rehearse/Set up (8 hours max)	Υ	\$	560.00	\$ 575.00	\$15.00	2.7%
Venue Layover (lost hire opportunity)	Υ	\$	440.00	\$ 455.00	\$15.00	3.4%
Subsequent extra concerts in same day (fee per concert)	Υ	\$	960.00	\$ 990.00	\$30.00	3.1%
Dinner Change Over - from full hire	Υ	\$	1,000.00	\$ 1,000.00	\$0.00	0.0%
Four Hours (Set up and longer hours will incur additional charges)	Υ	\$	200.00	\$ 200.00	\$0.00	0.0%
Large Alex Rigg Meeting Room (Per Event)	Υ	\$	250.00	\$ 255.00	\$5.00	2.0%
Large Alex Rigg Meeting Room (Business hours - 4 hours max)	Υ	\$	155.00	\$ 160.00	\$5.00	3.2%
Small Alex Rigg Meeting Room (Per Event)	Υ	\$	155.00	\$ 160.00	\$5.00	3.2%

No.   Pres   Pres   Variance	Description of Fees and Charges			2018/2019		2019/2020		
No.	Description of rees and charges		•		•			
Entire Venue (Per Event)		Y/N					(\$)	(%)
Large Function Space - Function Room 1 at 2 (Per Event)	RIVERLINKS - Eastbank: Community Hire							
Small Function Space - Function Room 1 or 2 (Per Event)	Entire Venue (Per Event)	Υ	\$	1,535.00	\$	1,580.00	\$45.00	2.9%
Rehearse/Set up (8 hours max	Large Function Space - Function Room 1 & 2 (Per Event)	Υ	\$	1,125.00	\$	1,160.00	\$35.00	3.1%
Value Layover (lost hire opportunity)		Υ	\$	660.00	\$	680.00	\$20.00	3.0%
Subsequent extra concerts in same day (fee per concert)	Rehearse/Set up (8 hours max)	Υ	\$	425.00	\$	435.00	\$10.00	2.4%
Large Alex Rigg Meeting Room (Per Event)	Venue Layover (lost hire opportunity)	Υ	\$	310.00	\$	320.00	\$10.00	3.2%
Large Alex Rigg Meeting Room (Per Event)	Subsequent extra concerts in same day (fee per concert)	Υ	\$	825.00	\$	850.00	\$25.00	3.0%
Large Alex Rigg Meeting Room (Business hours - 4 hours max)		Υ		175.00	\$	180.00	\$5.00	2.9%
Small Alex Rigg Meeting Room (Per Event)   Y \$ 105.00 \$ 110.00 \$5.00 4.8%		Υ		-	\$	110.00	\$110.00	
Speech Night/Graduation (NO ENTRY FEE TO BE CHARGED BY HIRER)	Small Alex Rigg Meeting Room (Per Event)	Υ	\$	105.00	\$	110.00	\$5.00	4.8%
Schools and educational institutions only. One per year per institution.   Y   S   900.00   \$ 925.00   \$ 225.00   2.8%	RIVERLINKS - Eastbank: School Hire							
Schools and educational institutions only. One per year per institution.   Y   S   900.00   \$ 925.00   \$ 225.00   2.8%   Rate not further reducible.)	Speech Night/Graduation (NO ENTRY FEE TO BE CHARGED BY HIRER)							
Rate not further reducible.		Υ	\$	900.00	\$	925.00	\$25.00	2.8%
Performance/Concert			·				·	
Performance/Concert	RIVERLINKS - Westside (Auditorium & Foyer): Commercial Hire							
Rehearsal (µp to 8 hours)		Υ	\$	1,510.00	\$	1,555.00	\$45.00	3.0%
Subsequent extra concerts in the same day (fee per concert)		Υ		-	\$		•	2.7%
Venue layover (lost hire opportunity)					_		•	
RIVERLINKS - Westside (Auditorium & Foyer): Community Hire   Y \$ 1,060.00 \$ 1,090.00 \$ 30.00 \$ 2.8% Rehearsal (µu to 8 hours max)					\$			
Performance/Concert (Per Event)							·	
Rehearsal (up to 8 hours max)		Υ	\$	1,060.00	\$	1,090.00	\$30.00	2.8%
Subsequent extra concerts in same day (fee per concert)	, ,							
Venue layover (lost hire opportunity)						690.00		
RiverLinks - Westside - Rotary Rooms   Part   Part		Υ						3.2%
Rotary Rooms (per hour - min \$160; max \$450)			·		_			
RIVERLINKS - Marketing and Administration		Υ	\$	80.00	\$	80.00	\$0.00	0.0%
Box Office - Promoter Ticket								
Box Office - Promoter Ticket		Υ	\$	66.00	\$	70.00	\$4.00	6.1%
Box Office - Ticket build surcharge - over standard	Box Office - Promoter Ticket	Υ	\$	0.75	\$	0.80		6.7%
Box Office - Ticket printing fee - min 100	Box Office - Ticket build surcharge - over standard	Υ		33.00	_	35.00		
Commission on merchandise in conjunction with an event         Y         As per contract         As per contract           RIVERLINKS - Riverlinks Membership         8         8         60.00         \$0.00         \$0.00         0.0%           Riverlinks Membership - Gold Concession         Y         \$ 50.00         \$ 50.00         \$0.00         0.0%           Riverlinks Membership - Silver         Y         \$ 30.00         \$ 30.00         \$0.00         0.0%           Riverlinks Membership - Silver Concession         Y         \$ 25.00         \$ 25.00         \$0.00         0.0%           Riverlinks Membership - Silver Concession         Y         \$ 25.00         \$ 205.00         \$0.00         0.0%           Riverlinks Membership - Silver Concession         Y         \$ 25.00         \$ 205.00         \$0.00         0.0%           Riverlinks Membership - Silver Concession         Y         \$ 25.00         \$ 200.00         \$0.00         0.0%           Riverlinks Membership - Silver Concession         Y         \$ 25.00         \$ 200.00         \$0.00         0.0%           Riverlinks Membership - Silver Concession         Y         \$ 25.00         \$ 20.00         \$0.00         0.0%           Extension of time to a permit 2 or request         N         \$ 198.00         \$ 60.00		Υ	_	0.20	\$			
Riverlinks Membership - Gold   Y   \$   60.00   \$   50.00   0.0%		.,				As per	·	
RIVERLINKS - Riverlinks Membership - Gold   Y \$ 60.00 \$ 60.00 \$ 0.00 0.0%	Commission on merchandise in conjunction with an event	Y		-		· ·	-	
Riverlinks Membership - Gold Concession         Y         \$ 50.00         \$ 50.00         \$ 0.00         0.0%           Riverlinks Membership - Silver         Y         \$ 30.00         \$ 30.00         \$ 0.00         0.0%           Riverlinks Membership - Silver Concession         Y         \$ 25.00         \$ 25.00         \$ 0.00         0.0%           PLANNING           Extension of time to a permit 1st request         N         \$ 198.00         \$ 205.00         \$ 7.00         3.5%           Extension of time to a permit 2nd request         N         \$ 398.00         \$ 410.00         \$ 12.00         3.0%           Extension of time to a permit 3rd request or more         N         \$ 598.00         \$ 620.00         \$ 22.00         3.7%           Extension of time to a permit 3rd request or more         N         \$ 598.00         \$ 620.00         \$ 22.00         3.7%           Extension of time to a permit 3rd request or more         N         \$ 56.00         \$ 62.00         \$ 22.00         3.7%           Extension of time to a permit 3rd request         N         \$ 56.00         \$ 63.50         \$ 7.50         13.4%           Secondary Consent for class 2,3,7, 8 & 9 applications         N         \$ 194.00         \$ 20.00         \$ 66.00         3.1% <t< td=""><td>RIVERLINKS - Riverlinks Membership</td><td></td><td></td><td></td><td></td><td></td><td></td><td></td></t<>	RIVERLINKS - Riverlinks Membership							
Riverlinks Membership - Gold Concession         Y         \$ 50.00         \$ 50.00         \$ 0.00         0.0%           Riverlinks Membership - Silver         Y         \$ 30.00         \$ 30.00         \$ 0.00         0.0%           Riverlinks Membership - Silver Concession         Y         \$ 25.00         \$ 25.00         \$ 0.00         0.0%           PLANNING           Extension of time to a permit 1st request         N         \$ 198.00         \$ 205.00         \$ 7.00         3.5%           Extension of time to a permit 2nd request         N         \$ 398.00         \$ 410.00         \$ 12.00         3.0%           Extension of time to a permit 3rd request or more         N         \$ 598.00         \$ 620.00         \$ 22.00         3.7%           Extension of time to a permit 3rd request or more         N         \$ 598.00         \$ 620.00         \$ 22.00         3.7%           Extension of time to a permit 3rd request or more         N         \$ 56.00         \$ 62.00         \$ 22.00         3.7%           Extension of time to a permit 3rd request         N         \$ 56.00         \$ 63.50         \$ 7.50         13.4%           Secondary Consent for class 2,3,7, 8 & 9 applications         N         \$ 194.00         \$ 20.00         \$ 66.00         3.1% <t< td=""><td>Riverlinks Membership - Gold</td><td>Υ</td><td>\$</td><td>60.00</td><td>\$</td><td>60.00</td><td>\$0.00</td><td>0.0%</td></t<>	Riverlinks Membership - Gold	Υ	\$	60.00	\$	60.00	\$0.00	0.0%
Riverlinks Membership - Silver         Y         \$ 30.00         \$ 30.00         \$ 0.00         0.0%           Riverlinks Membership - Silver Concession         Y         \$ 25.00         \$ 25.00         \$ 0.00         0.0%           PLANNING           Extension of time to a permit 1st request         N         \$ 198.00         \$ 205.00         \$ 7.00         3.5%           Extension of time to a permit 2nd request         N         \$ 398.00         \$ 410.00         \$ 12.00         3.0%           Extension of time to a permit 3rd request or more         N         \$ 598.00         \$ 620.00         \$ 22.00         3.7%           Full Copy Title Searches for Clients         N         \$ 56.00         \$ 63.50         \$ 7.50         13.4%           Secondary Consent for class 2,37, 8 & 9 applications         N         \$ 194.00         \$ 200.00         \$ 660.00         \$ 21.00         3.3%           Secondary Consent (other than class 2,37, 8 & 9 applications)         N         \$ 639.00         \$ 660.00         \$ 21.00         3.6%           Request for Copies of Planning Permit and Plans         N         \$ 56.00         \$ 60.00         \$ 4.00         3.6%           Request for Copies of Planning Permit and Plans         N         \$ 793.00         \$ 809.50         \$ 16.50 <t< td=""><td>Riverlinks Membership - Gold Concession</td><td>Υ</td><td></td><td>50.00</td><td></td><td>50.00</td><td>\$0.00</td><td>0.0%</td></t<>	Riverlinks Membership - Gold Concession	Υ		50.00		50.00	\$0.00	0.0%
Riverlinks Membership - Silver Concession   Y \$ 25.00 \$ 25.00 \$ 0.00   0.0%	Riverlinks Membership - Silver	Υ		30.00		30.00	\$0.00	0.0%
Extension of time to a permit 1st request         N         \$ 198.00         \$ 205.00         \$7.00         3.5%           Extension of time to a permit 2nd request         N         \$ 398.00         \$ 410.00         \$12.00         3.0%           Extension of time to a permit 3rd request or more         N         \$ 598.00         \$ 620.00         \$22.00         3.7%           Full Copy Title Searches for Clients         N         \$ 56.00         \$ 63.50         \$ 7.50         13.4%           Secondary Consent for class 2,3,7, 8 & 9 applications         N         \$ 194.00         \$ 200.00         \$ 66.00         3.1%           Secondary Consent (other than class 2,3,7, 8 & 9 applications)         N         \$ 639.00         \$ 660.00         \$ 21.00         3.3%           Pre application written advice         N         \$ 111.00         \$ 115.00         \$ 4.00         3.6%           Request for Copies of Planning Permit and Plans         N         \$ 56.00         \$ 60.00         \$ 4.00         7.1%           Individual Person Infringement Fee         N         \$ 793.00         \$ 809.50         \$ 16.50         2.1%           Notice in Newspaper         N         Cost + GST         Cost + GST         -         -           Sign on Site         N         \$ 23.00         \$	·					25.00	\$0.00	
Extension of time to a permit 2nd request         N         \$ 398.00         \$ 410.00         \$12.00         3.0%           Extension of time to a permit 3rd request or more         N         \$ 598.00         \$ 620.00         \$22.00         3.7%           Full Copy Title Searches for Clients         N         \$ 56.00         \$ 63.50         \$7.50         13.4%           Secondary Consent for class 2,3,7, 8 & 9 applications         N         \$ 194.00         \$ 200.00         \$6.00         3.1%           Secondary Consent (other than class 2,3,7, 8 & 9 applications)         N         \$ 639.00         \$ 660.00         \$21.00         3.3%           Pre application written advice         N         \$ 111.00         \$ 115.00         \$4.00         3.6%           Request for Copies of Planning Permit and Plans         N         \$ 56.00         \$ 60.00         \$4.00         7.1%           Individual Person Infringement Fee         N         \$ 793.00         \$ 809.50         \$16.50         2.1%           Company Infringement Fee         Y         \$ 1,744.25         \$ 1,780.90         \$36.65         2.1%           Notice in Newspaper         N         \$ 23.00         \$ 24.00         \$1.00         \$0.00           Sign on Site         N         \$ 23.00         \$ 4.00	PLANNING							
Extension of time to a permit 2nd request         N         \$ 398.00         \$ 410.00         \$12.00         3.0%           Extension of time to a permit 3rd request or more         N         \$ 598.00         \$ 620.00         \$22.00         3.7%           Full Copy Title Searches for Clients         N         \$ 56.00         \$ 63.50         \$7.50         13.4%           Secondary Consent for class 2,3,7, 8 & 9 applications         N         \$ 194.00         \$ 200.00         \$6.00         3.1%           Secondary Consent (other than class 2,3,7, 8 & 9 applications)         N         \$ 639.00         \$ 660.00         \$21.00         3.3%           Pre application written advice         N         \$ 111.00         \$ 115.00         \$4.00         3.6%           Request for Copies of Planning Permit and Plans         N         \$ 56.00         \$ 60.00         \$4.00         7.1%           Individual Person Infringement Fee         N         \$ 793.00         \$ 809.50         \$16.50         2.1%           Company Infringement Fee         Y         \$ 1,744.25         \$ 1,780.90         \$36.65         2.1%           Notice in Newspaper         N         \$ 23.00         \$ 24.00         \$1.00         \$0.00           Sign on Site         N         \$ 23.00         \$ 4.00	Extension of time to a permit 1st request	N	\$	198.00	\$	205.00	\$7.00	3.5%
Extension of time to a permit 3rd request or more         N         \$ 598.00         \$ 620.00         \$22.00         3.7%           Full Copy Title Searches for Clients         N         \$ 56.00         \$ 63.50         \$7.50         13.4%           Secondary Consent for class 2,3,7, 8 & 9 applications         N         \$ 194.00         \$ 200.00         \$6.00         3.1%           Secondary Consent (other than class 2,3,7, 8 & 9 applications)         N         \$ 639.00         \$ 660.00         \$21.00         3.3%           Pre application written advice         N         \$ 111.00         \$ 115.00         \$4.00         3.6%           Request for Copies of Planning Permit and Plans         N         \$ 56.00         \$ 60.00         \$4.00         7.1%           Individual Person Infringement Fee         N         \$ 793.00         \$ 809.50         \$16.50         2.1%           Company Infringement Fee         Y         \$ 1,744.25         \$ 1,780.90         \$36.65         2.1%           Notice in Newspaper         N         \$ 23.00         \$ 24.00         \$1.00         4.3%           Mail Out         N         \$ 4.00         \$ 0.00         \$0.00           Printing and Copying A4 (Black & White)         N         \$ 1.00         \$ 0.00         0.0%		N	\$	398.00	\$	410.00		3.0%
Full Copy Title Searches for Clients         N         \$ 56.00         \$ 63.50         \$7.50         13.4%           Secondary Consent for class 2,3,7, 8 & 9 applications         N         \$ 194.00         \$ 200.00         \$6.00         3.1%           Secondary Consent (other than class 2,3,7, 8 & 9 applications)         N         \$ 639.00         \$ 660.00         \$21.00         3.3%           Pre application written advice         N         \$ 111.00         \$ 115.00         \$4.00         3.6%           Request for Copies of Planning Permit and Plans         N         \$ 56.00         \$ 60.00         \$4.00         7.1%           Individual Person Infringement Fee         N         \$ 793.00         \$ 809.50         \$16.50         2.1%           Company Infringement Fee         Y         \$ 1,744.25         \$ 1,780.90         \$36.65         2.1%           Notice in Newspaper         N         Cost + GST         Cost + GST         -         -           Sign on Site         N         \$ 23.00         \$ 24.00         \$1.00         \$0.00           Mail Out         N         \$ 4.00         \$ 0.50         \$0.00         0.0%           Printing and Copying A4 (Black & White)         N         \$ 1.00         \$ 0.50         \$0.00         0.0%      <		N		598.00	\$	620.00	\$22.00	3.7%
Secondary Consent for class 2,3,7, 8 & 9 applications         N         \$ 194.00         \$ 200.00         \$6.00         3.1%           Secondary Consent (other than class 2,3,7, 8 & 9 applications)         N         \$ 639.00         \$ 660.00         \$21.00         3.3%           Pre application written advice         N         \$ 111.00         \$ 115.00         \$4.00         3.6%           Request for Copies of Planning Permit and Plans         N         \$ 56.00         \$ 60.00         \$4.00         7.1%           Individual Person Infringement Fee         N         \$ 793.00         \$ 809.50         \$16.50         2.1%           Company Infringement Fee         Y         \$ 1,744.25         \$ 1,780.90         \$36.65         2.1%           Notice in Newspaper         N         Cost + GST         Cost + GST         Cost + GST         -         -           Sign on Site         N         \$ 23.00         \$ 24.00         \$1.00         4.3%           Mail Out         N         \$ 4.00         \$ 0.00         0.0%           Printing and Copying A4 (Black & White)         N         \$ 1.00         \$ 0.00         0.0%           Printing and Copying A4 (Colour)         N         \$ 1.00         \$ 0.00         0.0%		N		56.00	\$	63.50	\$7.50	13.4%
Secondary Consent (other than class 2,3,7, 8 & 9 applications)         N         \$ 639.00         \$ 660.00         \$21.00         3.3%           Pre application written advice         N         \$ 111.00         \$ 115.00         \$4.00         3.6%           Request for Copies of Planning Permit and Plans         N         \$ 56.00         \$ 60.00         \$4.00         7.1%           Individual Person Infringement Fee         N         \$ 793.00         \$ 809.50         \$16.50         2.1%           Company Infringement Fee         Y         \$ 1,744.25         \$ 1,780.90         \$36.65         2.1%           Notice in Newspaper         N         Cost + GST         Cost + GST         -         -         -           Sign on Site         N         \$ 23.00         \$ 24.00         \$1.00         4.3%           Mail Out         N         \$ 4.00         \$ 4.00         \$0.00         0.0%           Printing and Copying A4 (Black & White)         N         \$ 0.50         \$ 0.50         \$0.00         0.0%           Printing and Copying A4 (Colour)         N         \$ 1.00         \$ 1.00         \$0.00         0.0%		N		194.00		200.00	\$6.00	3.1%
Pre application written advice         N         \$ 111.00         \$ 115.00         \$4.00         3.6%           Request for Copies of Planning Permit and Plans         N         \$ 56.00         \$ 60.00         \$4.00         7.1%           Individual Person Infringement Fee         N         \$ 793.00         \$ 809.50         \$16.50         2.1%           Company Infringement Fee         Y         \$ 1,744.25         \$ 1,780.90         \$36.65         2.1%           Notice in Newspaper         N         Cost + GST         Cost + GST         -         -           Sign on Site         N         \$ 23.00         \$ 24.00         \$1.00         4.3%           Mail Out         N         \$ 4.00         \$ 0.00         0.0%           Printing and Copying A4 (Black & White)         N         \$ 0.50         \$ 0.50         \$ 0.00         0.0%           Printing and Copying A4 (Colour)         N         \$ 1.00         \$ 0.00         0.0%		N		639.00	\$	660.00	\$21.00	3.3%
Request for Copies of Planning Permit and Plans         N         \$ 56.00         \$ 60.00         \$4.00         7.1%           Individual Person Infringement Fee         N         \$ 793.00         \$ 809.50         \$16.50         2.1%           Company Infringement Fee         Y         \$ 1,744.25         \$ 1,780.90         \$36.65         2.1%           Notice in Newspaper         N         Cost + GST         Cost + GST          -           Sign on Site         N         \$ 23.00         \$ 24.00         \$1.00         4.3%           Mail Out         N         \$ 4.00         \$ 0.00         0.0%           Printing and Copying A4 (Black & White)         N         \$ 0.50         \$ 0.50         \$0.00         0.0%           Printing and Copying A4 (Colour)         N         \$ 1.00         \$ 0.00         0.0%					_		•	
Individual Person Infringement Fee         N         \$ 793.00         \$ 809.50         \$16.50         2.1%           Company Infringement Fee         Y         \$ 1,744.25         \$ 1,780.90         \$36.65         2.1%           Notice in Newspaper         N         Cost + GST         Cost + GST         -         -           Sign on Site         N         \$ 23.00         \$ 24.00         \$1.00         4.3%           Mail Out         N         \$ 4.00         \$ 0.00         0.0%           Printing and Copying A4 (Black & White)         N         \$ 0.50         \$ 0.50         \$0.00         0.0%           Printing and Copying A4 (Colour)         N         \$ 1.00         \$ 1.00         \$0.00         0.0%					\$			
Company Infringement Fee         Y         \$ 1,744.25         \$ 1,780.90         \$36.65         2.1%           Notice in Newspaper         N         Cost + GST         Cost + GST         -         -         -           Sign on Site         N         \$ 23.00         \$ 24.00         \$1.00         4.3%           Mail Out         N         \$ 4.00         \$ 0.00         0.0%           Printing and Copying A4 (Black & White)         N         \$ 0.50         \$ 0.50         \$0.00         0.0%           Printing and Copying A3 (Black & White)         N         \$ 1.00         \$ 1.00         \$0.00         0.0%           Printing and Copying A4 (Colour)         N         \$ 1.00         \$ 0.00         0.0%		N	\$	793.00	\$	809.50		2.1%
Notice in Newspaper         N         Cost + GST         Cost + GST         -         -           Sign on Site         N         \$ 23.00         \$ 24.00         \$1.00         4.3%           Mail Out         N         \$ 4.00         \$ 0.00         0.0%           Printing and Copying A4 (Black & White)         N         \$ 0.50         \$ 0.50         \$0.00         0.0%           Printing and Copying A3 (Black & White)         N         \$ 1.00         \$ 1.00         \$0.00         0.0%           Printing and Copying A4 (Colour)         N         \$ 1.00         \$ 1.00         \$0.00         0.0%					_		•	
Sign on Site         N         \$ 23.00         \$ 24.00         \$1.00         4.3%           Mail Out         N         \$ 4.00         \$ 4.00         \$0.00         0.0%           Printing and Copying A4 (Black & White)         N         \$ 0.50         \$ 0.50         \$0.00         0.0%           Printing and Copying A3 (Black & White)         N         \$ 1.00         \$ 1.00         \$0.00         0.0%           Printing and Copying A4 (Colour)         N         \$ 1.00         \$ 1.00         \$0.00         0.0%					_		- · · -	-
Mail Out         N         \$         4.00         \$         4.00         \$0.00         0.0%           Printing and Copying A4 (Black & White)         N         \$         0.50         \$         0.50         \$0.00         0.0%           Printing and Copying A3 (Black & White)         N         \$         1.00         \$         1.00         \$0.00         0.0%           Printing and Copying A4 (Colour)         N         \$         1.00         \$         0.00         0.0%							\$1.00	4.3%
Printing and Copying A4 (Black & White)         N         \$         0.50         \$         0.00         0.0%           Printing and Copying A3 (Black & White)         N         \$         1.00         \$         1.00         \$         0.00         0.0%           Printing and Copying A4 (Colour)         N         \$         1.00         \$         1.00         \$         0.0%					_			
Printing and Copying A3 (Black & White)         N         \$         1.00         \$         0.00         0.0%           Printing and Copying A4 (Colour)         N         \$         1.00         \$         1.00         \$         0.0%					_		•	
Printing and Copying A4 (Colour) N \$ 1.00 \$ 1.00 \$0.00 0.0%					_			
Printing and Copying A3 (Colour) N \$ 1.50 \$ 1.50 \$0.00 0.0%		N	\$	1.00	\$	1.00	\$0.00	0.0%
	Printing and Copying A3 (Colour)	N	\$	1.50	\$	1.50	\$0.00	0.0%

Description of Fees and Charges         GST Y/N         2018/2019 Fee Inc GST Inc GST         Variance (\$)           Scanning A4 and A3 (per page)         N \$ 0.50 \$ 0.50 \$ 0.00         \$0.00           Scanning - Plotter (per page)         N \$ 5.00 \$ 5.00 \$ 0.00         \$0.00	Variance (%)
Scanning A4 and A3 (per page)         N \$ 0.50 \$ 0.50         \$ 0.00           Scanning - Plotter (per page)         N \$ 5.00 \$ 5.00         \$ 0.00	(%)
Scanning A4 and A3 (per page)         N         \$         0.50         \$         0.00           Scanning - Plotter (per page)         N         \$         5.00         \$         5.00         \$	
Scanning - Plotter (per page) N \$ 5.00 \$ 5.00 \$0.00	0.0%
	0.0%
Objective Connect Re-Activation (2 weeks access)  N \$ 30.00 \$ 30.00 \$0.00	0.0%
USB Stick N \$ 15.00 \$ 15.00 \$0.00	0.0%
PARKS, SPORT & RECREATION - Sports Fields - Deakin Reserve	010,1
GVFL Extra Event Fee Y \$ 731.50 \$ 804.65 \$73.15	10.0%
GVFL Prelim & Grand Final Y \$ 5,852.00 \$ 6,437.20 \$585.20	10.0%
PARKS, SPORT & RECREATION - Sports Fields - Regular Use	
Key Replacement Y \$ - \$ 25.00 \$25.00	
5 Star Facility Hourly Rate:	
Junior Training - 5 Star Facility Y \$ 4.40 \$ 5.50 \$1.10	25.0%
Deakin Reserve - Junior AFL Y \$ 45.10 \$ 47.30 \$2.20	4.9%
Deakin Reserve - Junior Cricket Y \$ 24.20 \$ 25.30 \$1.10	4.5%
Deakin Reserve - Senior AFL Y \$ 75.90 \$ 79.20 \$3.30	4.3%
Deakin Reserve - Senior Cricket Y \$ 39.60 \$ 40.70 \$1.10	2.8%
Sports Precinct Main Soccer Pitch - Junior Soccer Y \$ 18.70 \$ 19.80 \$1.10	5.9%
Sports Precinct Main Soccer Pitch - Senior Soccer Y \$ 31.90 \$ 31.90 \$0.00	0.0%
Synthetic Athletics Track - SLAC Y \$ 34.10 \$ 35.20 \$1.10	3.2%
Synthetic Athletics Track - Training - Junior Y \$ 7.70 \$ 8.80 \$1.10	14.3%
Synthetic Athletics Track - Training - Senior Y \$ 75.90 \$ 78.10 \$2.20	2.9%
Synthetic Athletics Track - Daily Hire - Primary Y \$ 127.60 \$ 132.00 \$4.40	3.4%
Synthetic Athletics Track - Daily Hire - Secondary  Y \$ 214.50 \$ 220.00 \$5.50	2.6%
4 Star Facility Hourly Rate:	
Junior Training - 4 Star Facility  Y \$ 2.20 \$ 4.40 \$2.20	100.0%
John Riordan Oval - Junior AFL Y \$ 28.60 \$ 29.70 \$1.10	3.8%
John Riordan Oval - Junior Cricket  Y \$ 14.30 \$ 15.40 \$1.10	7.7%
John Riordan Oval - Senior AFL Y \$ 47.30 \$ 48.40 \$1.10	2.3%
John Riordan Oval - Senior Cricket  Y \$ 25.30 \$ 26.40 \$1.10	4.3%
John Riordan Oval - Senior Training Y \$ 47.30 \$ 48.40 \$1.10	2.3%
Mooroopna Recreation Reserve Main Oval - Junior AFL Y \$ 28.60 \$ 29.70 \$1.10	3.8%
Mooroopna Recreation Reserve Main Oval - Senior AFL Y \$ 47.30 \$ 48.40 \$1.10	2.3%
Mooroopna Recreation Reserve Main Oval - Senior Cricket Y \$ 25.30 \$ 26.40 \$1.10	4.3%
Mooroopna Recreation Reserve Main Oval - Senior Training Y \$ 47.30 \$ 48.40 \$1.10	2.3%
Rumbalara Sports Field - Junior AFL Y \$ 28.60 \$ 29.70 \$1.10	3.8%
Rumbalara Sports Field - Junior Soccer Y \$ 12.10 \$ 13.20 \$1.10	9.1%
Rumbalara Sports Field - Senior AFL Y \$ 47.30 \$ 48.40 \$1.10	2.3%
Rumbalara Sports Field - Senior Soccer Y \$ 19.80 \$ 20.90 \$1.10	5.6%
Sports Precinct Main Soccer Pitch #2 - Junior Soccer Y \$ 12.10 \$ 13.20 \$1.10	9.1%
Sports Precinct Main Soccer Pitch #2 - Senior Soccer Y \$ 19.80 \$ 20.90 \$1.10	5.6%
Sports Precinct - Synthetic Multipurpose Field Y \$ 42.90 \$ 44.00 \$1.10	2.6%
Tatura Park Western Oval - Junior AFL Y \$ 28.60 \$ 29.70 \$1.10	3.8%
Tatura Park Western Oval - Junior Cricket Y \$ 15.40 \$ 16.50 \$1.10	7.1%
Tatura Park Western Oval - Senior AFL Y \$ 47.30 \$ 49.50 \$2.20	4.7%
Tatura Park Western Oval - Senior Cricket Y \$ 25.30 \$ 26.40 \$1.10	4.3%
3 Star Facility Hourly Rate:	
Junior Training - 3 Star Facility Y \$ 2.20 \$ 3.30 \$1.10	50.0%
Frank Howley Oval - Junior AFL         Y         \$ 15.40         \$ 16.50         \$1.10	7.1%
Frank Howley Oval - Junior Cricket Y \$ 11.00 \$ 12.10 \$1.10	10.0%
Frank Howley Oval - Junior Soccer Y \$ 8.80 \$ 9.90 \$1.10	12.5%
Frank Howley Oval - Senior AFL         Y         \$ 25.30         \$ 26.40         \$1.10	4.3%
Frank Howley Oval - Senior Cricket Y \$ 17.60 \$ 18.70 \$1.10	6.2%
Frank Howley Oval - Senior Soccer Y \$ 14.30 \$ 15.40 \$1.10	7.7%
Kialla Park Main Oval - Junior AFL         Y         \$ 16.50         \$ 17.60         \$1.10	6.7%
Kialla Park Main Oval - Junior Cricket  Y \$ 11.00 \$ 12.10 \$1.10	10.0%
Kialla Park Main Oval - Senior AFL         Y         \$ 28.60         \$ 29.70         \$1.10	3.8%
Kialla Park Main Oval - Senior Cricket Y \$ 17.60 \$ 18.70 \$1.10	6.2%

Description of Fees and Charges		;	2018/2019	2	2019/2020		
	GST	•	Fee		Fee	Variance	Variance
	Y/N		Inc GST		Inc GST	(\$)	(%)
McGuire Oval - Junior AFL	Υ	\$	20.90	\$	22.00	\$1.10	5.3%
McGuire Oval - Junior Cricket	Υ	\$	11.00	\$	12.10	\$1.10	10.0%
McGuire Oval - Junior Rugby	Υ	\$	4.40	\$	5.50	\$1.10	25.0%
McGuire Oval - Junior Soccer	Υ	\$	5.50	\$	6.60	\$1.10	20.0%
McGuire Oval - Senior AFL	Υ	\$	34.10	\$	35.20	\$1.10	3.2%
McGuire Oval - Senior Cricket	Υ	\$	17.60	\$	18.70	\$1.10	6.2%
McGuire Oval - Senior Soccer	Υ	\$	14.30	\$	15.40	\$1.10	7.7%
Sports Precinct Multipurpose Field 1 - Junior Soccer	Υ	\$	5.50	\$	6.60	\$1.10	20.0%
Sports Precinct Multipurpose Field 1 - Senior AFL	Υ	\$	14.30	\$	15.40	\$1.10	7.7%
Sports Precinct Multipurpose Field 1 - Senior Soccer	Y	\$	14.30	\$	15.40	\$1.10	7.7%
Sports Precinct Multipurpose Field 2 - Junior Soccer	<u>Ү</u> Ү	\$	5.50	\$	6.60	\$1.10	20.0%
Sports Precinct Multipurpose Field 2 - Senior AFL Sports Precinct Multipurpose Field 2 - Senior Soccer	Y	\$ \$	14.30 14.30	\$	15.40 15.40	\$1.10 \$1.10	7.7%
Sports Precinct Multipurpose Field 2 - Senior Soccer  Sports Precinct Multipurpose Field 3 - Junior Soccer	Y	<u> </u>	5.50	<del>ې</del> \$	6.60	\$1.10	20.0%
Sports Precinct Multipurpose Field 3 - Senior AFL	Y	<del>ب</del> \$	14.30	<del>ب</del> \$	15.40	\$1.10	7.7%
Sports Precinct Multipurpose Field 3 - Senior Soccer	Y	\$	14.30	\$	15.40	\$1.10	7.7%
Sports Precinct Multipurpose Field 4 - Junior Soccer	<u>.</u> Ү	\$	5.50	\$	6.60	\$1.10	20.0%
Sports Precinct Multipurpose Field 4 - Senior AFL	Y	\$	14.30	\$	15.40	\$1.10	7.7%
Sports Precinct Multipurpose Field 4 - Senior Soccer	Υ	\$	14.30	\$	15.40	\$1.10	7.7%
Sports Precinct Multipurpose Field 5 - Junior Soccer	Υ	\$	5.50	\$	6.60	\$1.10	20.0%
Sports Precinct Multipurpose Field 5 - Senior AFL	Υ	\$	14.30	\$	15.40	\$1.10	7.7%
Sports Precinct Multipurpose Field 5 - Senior Soccer	Υ	\$	14.30	\$	15.40	\$1.10	7.7%
Sports Precinct Multipurpose Field 6 - Junior Soccer	Υ	\$	5.50	\$	6.60	\$1.10	20.0%
Sports Precinct Multipurpose Field 6 - Senior AFL	Υ	\$	14.30	\$	15.40	\$1.10	7.7%
Sports Precinct Multipurpose Field 6 - Senior Soccer	Υ	\$	14.30	\$	15.40	\$1.10	7.7%
Sports Precinct Multipurpose Field 7 - Junior Soccer	Y	\$	5.50	\$	6.60	\$1.10	20.0%
Sports Precinct Multipurpose Field 7 - Senior AFL	Y	\$	14.30	\$	15.40	\$1.10	7.7%
Sports Precinct Multipurpose Field 7 - Senior Soccer	Y	\$	14.30	\$	15.40	\$1.10	7.7%
Vibert Reserve Eastern Sports Field - Junior AFL	Y	\$ \\$	20.90	\$ \$	22.00	\$1.10	5.3%
Vibert Reserve Eastern Sports Field - Junior Cricket  Vibert Reserve Eastern Sports Field - Junior Rugby	Y	\$	9.90 7.70	\$ \$	11.00 8.80	\$1.10 \$1.10	11.1%
Vibert Reserve Eastern Sports Field - Junior Soccer	Y	\$ \$	5.50	\$	6.60	\$1.10	20.0%
Vibert Reserve Eastern Sports Field - Senior AFL	Y	\$	22.00	\$	23.10	\$1.10	5.0%
Vibert Reserve Eastern Sports Field - Senior Rugby	Y	\$	12.10	\$	13.20	\$1.10	9.1%
Vibert Reserve Eastern Sports Field - Senior Soccer	Y	\$	14.30	\$	15.40	\$1.10	7.7%
Vibert Reserve Western Sports Field - Junior AFL	Υ	\$	20.90	\$	22.00	\$1.10	5.3%
Vibert Reserve Western Sports Field - Junior Cricket	Υ	\$	9.90	\$	11.00	\$1.10	11.1%
Vibert Reserve Western Sports Field - Junior Rugby	Υ	\$	7.70	\$	8.80	\$1.10	14.3%
Vibert Reserve Western Sports Field - Junior Soccer	Υ	\$	5.50	\$	6.60	\$1.10	20.0%
Vibert Reserve Western Sports Field - Senior AFL	Υ	\$	22.00	\$	23.10	\$1.10	5.0%
Vibert Reserve Western Sports Field - Senior Cricket	Υ	\$	13.20	\$	14.30	\$1.10	8.3%
Vibert Reserve Western Sports Field - Senior Rugby	Υ	\$	12.10	\$	13.20	\$1.10	9.1%
Vibert Reserve Western Sports Field - Senior Soccer	Υ	\$	14.30	\$	15.40	\$1.10	7.7%
2 Star Facility Hourly Rate:							
Junior Training - 2 Star Facility	Y	\$	2.20	\$	2.20	\$0.00	0.0%
John Gray Oval - Junior AFL	Y	\$	20.90	\$	22.00	\$1.10	5.3%
John Gray Oval - Junior Cricket	Y	\$	11.00	\$	12.10	\$1.10	10.0%
John Gray Oval - Senior AFL	Y	\$	28.60	\$	29.70	\$1.10	3.8%
John Gray Oval - Senior Cricket	Y	\$ \$	17.60	\$	18.70	\$1.10	6.2%
Jim McGregor Oval - Junior AFL Jim McGregor Oval - Junior Cricket	<u>Ү</u> Ү	\$ \$	6.60 4.40	\$	7.70 5.50	\$1.10 \$1.10	16.7% 25.0%
Jim McGregor Oval - Senior Cricket	Y	\$	8.80	\$	9.90	\$1.10	12.5%
Leon Heath Oval - Junior AFL	Y	\$	6.60	\$	7.70	\$1.10	16.7%
Leon Heath Oval - Junior Cricket	Y	\$	4.40	\$	5.50	\$1.10	25.0%
Leon Heath Oval - Senior AFL	Y	\$	11.00	\$	12.10	\$1.10	10.0%
Leon Heath Oval - Senior Cricket	Υ	\$	8.80	\$	9.90	\$1.10	12.5%

Description of Fees and Charges		2	2018/2019		2019/2020		
	GST		Fee		Fee	Variance	Variance
	Y/N		Inc GST		Inc GST	(\$)	(%)
Mooroopna Park Recreation Reserve Oval 4 - Junior AFL	Υ	\$	6.60	\$	7.70	\$1.10	16.7%
Mooroopna Park Recreation Reserve Oval 4 - Junior Cricket	Υ	\$	4.40	\$	5.50	\$1.10	25.0%
Mooroopna Park Recreation Reserve Oval 4 - Senior AFL	Υ	\$	11.00	\$	12.10	\$1.10	10.0%
Mooroopna Park Recreation Reserve Oval 4 - Senior Cricket	Υ	\$	8.80	\$	9.90	\$1.10	12.5%
Mooroopna Park Recreation Reserve Oval 4 - Touch Football	Υ	\$	11.00	\$	12.10	\$1.10	10.0%
Wilmot Road PS Oval - Junior AFL	Υ	\$	6.60	\$	7.70	\$1.10	16.7%
Chas Johnson Reserve - Junior AFL	Υ	\$	7.70	\$	8.80	\$1.10	14.3%
Chas Johnson Reserve - Junior Soccer	Υ	\$	2.20	\$	3.30	\$1.10	50.0%
Chas Johnson Reserve - Senior AFL	Υ	\$	13.20	\$	14.30	\$1.10	8.3%
Howley Oval II - Junior AFL	Υ	\$	7.70	\$	8.80	\$1.10	14.3%
Howley Oval II - Junior Soccer	Υ	\$	2.20	\$	3.30	\$1.10	50.0%
Howley Oval II - Senior AFL	Υ	\$	13.20	\$	14.30	\$1.10	8.3%
Howley Oval II - Junior Cricket	Υ	\$	7.70	\$	8.80	\$1.10	14.3%
Howley Oval II - Senior Cricket	Υ	\$	12.10	\$	13.20	\$1.10	9.1%
Kialla Park Recreation Reserve Oval 2 - Junior AFL	Υ	\$	7.70	\$	8.80	\$1.10	14.3%
Kialla Park Recreation Reserve Oval 2 - Senior AFL	Υ	\$	13.20	\$	14.30	\$1.10	8.3%
Kialla Park Recreation Reserve Oval 2 - Junior Cricket	Υ	\$	6.60	\$	7.70	\$1.10	16.7%
Kialla Park Recreation Reserve Oval 2 - Senior Cricket	Υ	\$	11.00	\$	12.10	\$1.10	10.0%
Kialla West Recreation Reserve - Junior AFL	Υ	\$	-	\$	29.70	\$29.70	
Kialla West Recreation Reserve - Junior Cricket	Υ	\$	-	\$	16.50	\$16.50	
Kialla West Recreation Reserve - Senior Cricket	Υ	\$	-	\$	26.40	\$26.40	
Victory Oval - Junior AFL	Υ	\$	1.10	\$	2.20	\$1.10	100.0%
Victory Oval - Junior Soccer	Υ	\$	2.20	\$	3.30	\$1.10	50.0%
Victory Oval - Junior Cricket	Υ	\$	4.40	\$	5.50	\$1.10	25.0%
Victory Oval - Senior Cricket	Υ	\$	8.80	\$	9.90	\$1.10	12.5%
PARKS, SPORT & RECREATION - Sports Fields - Major Events or Finals				Ė		·	
5 Star Facility % of Gate	Υ	11	1% of Gate	11	L% of Gate ·	-	_
2, 3 or 4 Star Facility % of Gate	Y	5	5% of Gate	5	% of Gate -	-	-
Major Event Irregular Use	Υ	\$	1,650.00	\$	1,699.50	\$49.50	3.0%
PARKS, SPORT & RECREATION - Outdoor Sports Facilities Concessions (app	oly to S	_	-	_			
High Volume/Low Participation (per cent of rate to be paid)	Υ	_	0% of Rate		0% of Rate	-	_
Sports Development (per cent of rate to be paid)	Υ	20	0% of Rate	2	0% of Rate	-	_
			As Per		As Per		
Commercial Use (per cent of rate)	Υ	Δ	Agreement		Agreement	-	-
PARKS, SPORT & RECREATION - Sports Pavilions (Seasonal Fees)			J		<u> </u>		
Large Catering/Social - Seasonal	Υ	\$	1,078.00	\$	1,122.00	\$44.00	4.1%
Medium Catering/Social - Seasonal	Υ	\$	572.00	\$	594.00	\$22.00	3.8%
Small Catering/Social - Seasonal	Υ	\$	251.90	\$	264.00	\$12.10	4.8%
Large Change Rooms - Seasonal	Υ	\$	863.50	\$	891.00	\$27.50	3.2%
Medium Change Rooms - Seasonal	Υ	\$	502.70	\$	517.00	\$14.30	2.8%
Small Change Rooms - Seasonal	Υ	\$	215.60	\$	220.00	\$4.40	2.0%
Large Catering/Social- Outside Season use	Υ	\$	-	\$	561.00	\$561.00	
Medium Catering/Social - Outside Season Use	Υ	\$	-	\$	297.00	\$297.00	
Large Change Rooms - Outside Season Use	Υ	\$	-	\$	445.50	\$445.50	
Medium Change Rooms - Outside season Use	Υ	\$	-	\$	258.50	\$258.50	
Large Catering/Social - Daily	Y	\$	-	\$	94.50	\$94.50	
Medium Catering/Social - Daily	Y	\$	-	\$	51.50	\$51.50	
Large Change Rooms - Daily	Y	\$		\$	84.00	\$84.00	
Medium Change Rooms - Daily	Y	\$	_	\$	44.50	\$44.50	
Small Change Rooms - Daily	Y	\$	_	\$	19.00	\$19.00	
Sports Precinct Main Pavilion Function Space and Kitchen - Daily Hire						· · · · · · · · · · · · · · · · · · ·	
(External Users)	Υ	\$	500.50	\$	522.50	\$22.00	4.4%

Description of Fees and Charges			2018/2019	;	2019/2020		
Description of rees and enanges	GST		Fee		Fee	Variance	Variance
	Y/N		Inc GST		Inc GST	(\$)	(%)
PARKS, SPORT & RECREATION - Sports Fields and Outdoor Courts Flood Li	ights H	ourly	/ Rate				
Cost Per Lux Used (All Locations)	Υ	\$	0.15	\$	0.20	\$0.05	33.3%
PARKS, SPORT & RECREATION - Sports Fields - Line Marking, Scoring Appa	aratus	and A	Additional N	Vlov	ving		
Sports Field Set Out and Initial Line Paint	Υ	\$	272.80	\$	286.45	\$13.65	5.0%
Sports Finals Logo Line marking	Υ	\$	962.50	\$	1,010.65	\$48.15	5.0%
Standard Line Painting with Existing Set Out - Per Sports Field	Υ	\$	136.40	\$	143.20	\$6.80	5.0%
PARKS, SPORT & RECREATION - Deposits and Insurance							
Key Deposit (per key)	N	\$	100.00	\$	103.00	\$3.00	3.0%
Major Event Deposit High Risk	Υ	\$	5,500.00	\$	5,672.70	\$172.70	3.1%
Event Deposit Casual Use	N	\$	200.00	\$	206.00	\$6.00	3.0%
Event Deposit High Risk	N	\$	1,000.00	\$	1,030.00	\$30.00	3.0%
Event Deposit Low Risk	N	\$	500.00	\$	515.00	\$15.00	3.0%
PARKS, SPORT & RECREATION - Parks and Public Open Space							
4 Star Facility - Monthly Market Booking	Υ	\$	294.80	\$	303.60	\$8.80	3.0%
5 Star Facility - Monthly Market Booking	Υ	\$	584.10	\$	601.70	\$17.60	3.0%
Minor Community Event in Council Park (under 50 people)	У	\$	62.70	\$	110.00	\$47.30	75.4%
Weddings in Council Parks	Υ	\$	234.30	\$	275.00	\$40.70	17.4%
Community Not for Profit Organisation - Market Fee	Υ	\$	103.40	\$	106.70	\$3.30	3.2%
PARKS, SPORT & RECREATION - Victoria Park Lake						4	10.004
VPL User (seasonal fee)	Υ	\$	583.00	\$	660.00	\$77.00	13.2%
VPL Water Body Hourly Hire - Exclusive Use	Υ	\$	168.30	\$	176.00	\$7.70	4.6%
INDOOR SPORTS STADIUMS - Shepparton and Tatura		<u> </u>		_	56.50	Å50.50	
Change Rooms Cleaning Fee - Hourly Fee	Y	\$	-	\$	56.50	\$56.50	
INDOOR SPORTS STADIUMS - Programs	\ \ <u>\</u>		54.75	_	F2.20	Ć4 55	2.00/
Group Fitness (10 visit multi pass)	Y	\$	51.75	\$	53.30	\$1.55	3.0%
Group Fitness (20 visit multi pass)	Y	\$ \$	103.50 6.90	\$ \$	106.60 7.10	\$3.10 \$0.20	3.0% 2.9%
Indoor Sports - Group Fitness Indoor Sports - Netball - Per Team	Y	۶ \$	64.00	۶ \$	66.00	\$2.00	3.1%
Keen-Agers Table Tennis	Y	\$	4.70	\$	4.90	\$0.20	4.3%
Social Badminton	Y	\$	4.70	\$	4.90	\$0.20	4.3%
Non Instructed - Group Fitness (10 visit multi pass)	Y	\$	-	\$	36.80	\$36.80	7.570
Non Instructed Group Fitness (20 visit multi pass)	Y	\$		\$	73.50	\$73.50	
Rock - Netball	<u>.</u> Ү	\$	_	\$	7.10	\$7.10	
INDOOR SPORTS STADIUMS - Sports Court hire		<u> </u>		Ť	7.20	77.20	
Peak Hourly Rate (5:00pm to 12:00am) - Shepparton	Υ	\$	52.85	\$	50.00	(\$2.85)	(5.4%)
Off Peak Hourly Rate (12:00am to 5:00pm) - Shepparton	Υ	\$	28.30	\$	29.20	\$0.90	3.2%
Flat Hourly Rate - Tatura	Υ	\$	28.30	\$	29.20	\$0.90	3.2%
4 Court Daily Rate - Weekend Foundation User Group	Υ	\$	683.55	\$	705.00	\$21.45	3.1%
4 Court Daily Rate - Weekend Non Foundation User Group	Υ	\$	995.00	\$	1,026.00	\$31.00	3.1%
Junior Development/Training	Υ	\$	28.30	\$	29.20	\$0.90	3.2%
Commercial Exclusive Daily Rate	Υ	\$	2,229.00	\$	2,295.00	\$66.00	3.0%
INDOOR SPORTS STADIUMS - Casual use - per person							
Casual Indoor Stadium User Fee	Υ	\$	-	\$	4.00	\$4.00	
10 Visit Casual Court Hire	Υ	\$	27.75	\$	34.00	\$6.25	22.5%
20 Visit Casual Court Hire	Υ	\$	55.50	\$	68.00	\$12.50	22.5%
INDOOR SPORTS STADIUMS - Multi Purpose, Meeting Room Hire and Clean	aning F	ee					
Shepparton Sports Stadium - Multi Purpose Room Hourly Rate	Υ	\$	-	\$	50.00	\$50.00	
Tatura Stadium - Meeting Room - Hourly Hire Rate	Υ	\$	-	\$	29.20	\$29.20	
Sports Stadium Set up, Pack up, Cleaning fee - Hourly Rate	Υ	\$	41.80	\$	56.50	\$14.70	35.2%
PRINTING - Municipality Plans							
<u>A0</u>	Υ	\$	10.45	\$	10.80	\$0.35	3.3%
<u>A1</u>	Υ	\$	6.60	\$	6.80	\$0.20	3.0%
<u>A3</u>	Υ	\$	2.20	\$	2.30	\$0.10	4.5%
<u>A2</u>	Υ	\$	4.40	\$	4.55	\$0.15	3.4%

Description of Fees and Charges			2018/2019		2019/2020		
	GST		Fee		Fee	Variance	Variance
	Y/N		Inc GST		Inc GST	(\$)	(%)
SALEYARDS - (Effective 1 January 2019) - Yard Dues							
Bulls (per head)	Υ	\$	22.50	\$	23.20	\$0.70	3.1%
Sheep (per head)	Υ	\$	1.05	\$	1.05	\$0.00	0.0%
Calves sold on cattle sale day (per head)	Υ	\$	4.55	\$	4.70	\$0.15	3.3%
Calves ordinary Monday sale (per head)	Υ	\$	3.30	\$	3.40	\$0.10	3.0%
Cattle Unweighed (per head - Sale Day Only)	Υ	\$	13.80	\$	14.20	\$0.40	2.9%
Cattle Unweighed (per head - Special/Store Sale)	Υ	\$	12.55	\$	12.95	\$0.40	3.2%
Cattle Weighed: Single (per head)	Υ	\$	15.75	\$	16.25	\$0.50	3.2%
Cattle Weighed: 2-5 head (per head)	Υ	\$	13.35	\$	13.75	\$0.40	3.0%
Cattle Weighed: 6+ head (per head)	Υ	\$	10.75	\$	11.10	\$0.35	3.3%
SALEYARDS - (Effective 1 January 2019) - Misc. Charges							
Private Use of Yards for holding stock non-sale days (per head per day)	Υ	\$	2.40	\$	2.55	\$0.15	6.3%
Private Use of Yards for holding stock sale days (per head per day)	Υ	\$	6.90	\$	7.10	\$0.20	2.9%
Private weighing of Cattle including scanning (per head)	Υ	\$	9.20	\$	9.50	\$0.30	3.3%
Truck Wash user charges - 1 July 2019 - 31 December 2019 (per minute)	Υ	\$	1.15	\$	1.25	\$0.10	8.7%
Truck Wash user charges - 1 January 2020 - 30 June 2020 (per minute)	Υ	\$	1.20	\$	1.30	\$0.10	8.3%
Ordinary Sales (each) plus per head fees below	Υ	\$	158.60	\$	163.40	\$4.80	3.0%
Special Sales (each) plus per head fees below	Υ	\$	250.90	\$	258.45	\$7.55	3.0%
SALEYARDS - (Effective 1 January 2019) - Selling Fees							
Plus Bulls (per head)	Υ	\$	2.40	\$	2.50	\$0.10	4.2%
Plus Calves (per head)	Υ	\$	0.45	\$	0.50	\$0.05	11.1%
Plus Cattle (per head)	Υ	\$	1.25	\$	1.30	\$0.05	4.0%
Plus Sheep (per head)	Υ	\$	0.20	\$	0.20	\$0.00	0.0%
Horses and Camels (per head)	Υ	\$	15.80	\$	16.25	\$0.45	2.8%
SHEPPARTON ART MUSEUM							
Education Programs	Υ	\$	44.00	\$	44.00	\$0.00	0.0%
SHEPPARTON SHOWGROUNDS **May be varied subject to commercial ag			2.05	<u>_</u>	2.05	¢0.00	0.00/
Shepparton Showgrounds - Chair Hire (Each)	Y	\$	3.05		3.05	\$0.00	0.0%
Shepparton Showgrounds - Open Space Full Arena (COMMERCIAL)	Y	\$	1,225.00	\$	1,225.00	\$0.00	0.0%
Shepparton Showgrounds - Open Space Full Arena (COMMUNITY)	Y	\$	816.00	\$	816.00	\$0.00	0.0%
Shepparton Showgrounds - Open Space Half Arena (COMMERCIAL)	Y	\$	715.00	\$	715.00	\$0.00 \$0.00	0.0%
Shepparton Showgrounds - Open Space Half Arena (COMMUNITY)	Y	Ş	510.00	\$	510.00		0.0%
Shepparton Showgrounds - Sporting Groups Open Space (per hour)	Y	\$	42.65	\$	42.65	\$0.00	0.0%
Shepparton Showgrounds - Sporting Groups Light Tower (per hour)	Y	\$	15.30	\$	15.30	\$0.00	0.0%
Shepparton Showgrounds - Acoustic Curtain hire	Y	\$	306.00	\$	306.00	\$0.00	0.0%
Shepparton Showgrounds - Bump in/out days (COMMERCIAL)	Y	\$	305.00	\$	305.00	\$0.00	0.0%
Shepparton Showgrounds - Bump in/out days (COMMUNITY)	Y	\$	205.00	\$	205.00	\$0.00	0.0%
Shepparton Showgrounds - Circus Bookings (EVENT DAY)	Y	\$	665.00	\$	665.00	\$0.00	0.0%
Shepparton Showgrounds - Circus Bookings (NON-EVENT DAY)	Y	\$	510.00	\$	510.00	\$0.00	0.0%
Shepparton Showgrounds - Full venue (COMMERCIAL)	Y	\$	4,590.00	\$	4,590.00	\$0.00	0.0%
Shepparton Showgrounds - Full Venue (COMMUNITY)	Y Y	\$	3,165.00	\$	3,165.00	\$0.00	0.0%
Shepparton Showgrounds - Full Venue excluding MPP (COMMERCIAL)	Y	\$	3,060.00	\$	3,060.00	\$0.00	0.0%
Shepparton Showgrounds - Full Venue excluding MPP (COMMUNITY)	Y	\$	1,890.00	\$	1,890.00	\$0.00	0.0%
Shepparton Showgrounds - Grandstand Ceremony	Y	\$	205.00	\$	205.00	\$0.00	0.0%
Shepparton Showgrounds - Grandstand Photos	Y	\$	82.00	\$	82.00	\$0.00	0.0%
Shepparton Showgrounds - Grandstand Function Room	Y	\$	280.50	\$	280.50	\$0.00	0.0%
Shepparton Showgrounds - Hard Stand Static Use (COMMUNITY)	Y	\$	280.50	\$	280.50	\$0.00	0.0%
Shepparton Showgrounds - Hard Stand Static Use (COMMERCIAL)	Y	\$	510.00	\$	510.00	\$0.00	0.0%
Shepparton Showgrounds - Hard Stand Driving Events (COMMUNITY)	Y	\$	460.00	\$	460.00	\$0.00	0.0%
Shepparton Showgrounds - Hard Stand Driving Events (COMMERCIAL)	Y	\$	510.00	\$	510.00	\$0.00	0.0%
Shepparton Showgrounds - Portable grandstand, per unit per event	Y	\$	51.00	\$	51.00	\$0.00	0.0%
Shepparton Showgrounds - High Street grassed area	Y	\$	205.00	\$	205.00	\$0.00	0.0%
Shepparton Showgrounds - Portable stage hire	Y	\$	82.00	\$	82.00	\$0.00	0.0%
Shepparton Showgrounds - Light tower, per unit per night	Y	\$	51.00	\$	51.00	\$0.00	0.0%
Shepparton Showgrounds - McIntosh Centre Foyer Only (COMMUNITY)	Y	\$	385.00	\$	385.00	\$0.00	0.0%
Shepparton Showgrounds - McIntosh Centre Kitchen Only (COMMUNITY)	Υ	\$	235.00	\$	235.00	\$0.00	0.0%

Description of Fees and Charges			2018/2019	:	2019/2020		
2 cochphon of 1 cco and charges	GST		Fee		Fee	Variance	Variance
	Y/N		Inc GST		Inc GST	(\$)	(%)
Shepparton Showgrounds - McIntosh Centre Full Facility (COMMUNITY)	Υ	\$	835.00	\$	835.00	\$0.00	0.0%
Shepparton Showgrounds - McIntosh Centre Main Room & Foyer	Υ	\$	680.00	\$	680.00	\$0.00	0.0%
Shepparton Showgrounds - McIntosh Foyer Only (COMMERCIAL)	Υ	\$	615.00	\$	615.00	\$0.00	0.0%
Shepparton Showgrounds - McIntosh Full Facility (COMMERCIAL)	Υ	\$	1,225.00	\$	1,225.00	\$0.00	0.0%
Shepparton Showgrounds - McIntosh Kitchen Only (COMMERCIAL)	Υ	\$	306.00	\$	306.00	\$0.00	0.0%
Shepparton Showgrounds - McIntosh Main Room & Foyer (COMMERCIAL)	Υ	\$	1,020.00	\$	1,020.00	\$0.00	0.0%
Shepparton Showgrounds - Multi Purpose Pavilion Full Space	Υ	\$	1,840.00	\$	1,840.00	\$0.00	0.0%
Shepparton Showgrounds - Multi Purpose Pavilion Full Space	Υ	\$	2,550.00	\$	2,550.00	\$0.00	0.0%
Shepparton Showgrounds - Multi Purpose Pavilion Half Space	Υ	\$	1,530.00	\$	1,530.00	\$0.00	0.0%
Shepparton Showgrounds - Multi Purpose Pavilion Half Space	Υ	\$	1,020.00	\$	1,020.00	\$0.00	0.0%
Shepparton Showgrounds - Multi Purpose Pavilion Third Space	Υ	\$	715.00	\$	715.00	\$0.00	0.0%
Shepparton Showgrounds - Promenades with power	Υ	\$	205.00	\$	205.00	\$0.00	0.0%
Shepparton Showgrounds - Trestle Table Hire (each)	Υ	\$	6.10	\$	6.10	\$0.00	0.0%
TATURA PARK - Indoor Arena							
Tatura Park - Indoor Arena per half day	Υ	\$	255.00	\$	260.00	\$5.00	2.0%
Tatura Park - Indoor Arena per day	Υ	\$	475.00	\$	480.00	\$5.00	1.1%
Tatura Park - Indoor Arena per night warm up	Υ	\$	153.00	\$	156.00	\$3.00	2.0%
Tatura Park - Per Hour Casual Hire	Υ	\$	76.50	\$	78.00	\$1.50	2.0%
TATURA PARK - Camping							
Tatura Park - Camping - Powered Site (per day)	Υ	\$	21.50	\$	22.00	\$0.50	2.3%
Tatura Park - Camping - Unpowered Site (per day)	Υ	\$	16.50	\$	17.00	\$0.50	3.0%
TATURA PARK - Measuring stand per day							
Tatura Park - Measuring stand (per day)	Υ	\$	155.00	\$	155.00	\$0.00	0.0%
TATURA PARK - Outdoor Eastern Oval							
Tatura Park - Grandstand Seating (Per Seat, Per day)	Υ	\$	82.00	\$	83.50	\$1.50	1.8%
Tatura Park - Eastern Oval (Per Day)	Υ	\$	370.00	\$	375.00	\$5.00	1.4%
Tatura Park - Eastern Oval (Per Day in conjunction with Indoor/Outdoor	V	\$	235.00	\$	240.00	\$5.00	2.1%
Arena)		ڔ	233.00	٦	240.00	۶۶.00	2.1/0
TATURA PARK - Outdoor Sand Arena							
Tatura Park - Outdoor Sand Arena (Per Day)	Υ	\$	385.00	\$	390.00	\$5.00	1.3%
Tatura Park - Outdoor Sand Arena (Per Hour - Casual Hire)	Υ	\$	61.50	\$	63.00	\$1.50	2.4%
Tatura Park - Outdoor Sand Arena (Per Day if used in conjunction with	Υ	\$	235.00	\$	240.00	\$5.00	2.1%
Indoor Arena/Eastern Oval)	<u>'</u>	٧	233.00	7	240.00	75.00	2.170
TATURA PARK - Stables							
Tatura Park - Stables (Per stable, per day)	Υ	\$	22.50	\$	23.00	\$0.50	2.2%
Tatura Park - Stables five nights or more	Υ		POA		POA	-	_
Tatura Park - Stables - Stable Cleaning (per hour)	Υ	\$	45.00	\$	50.00	\$5.00	11.1%
Tatura Park - Stables - Whole of Facility Hire (IDW only)	Υ	\$	17,500.00	\$	17,500.00	\$0.00	0.0%
TATURA PARK - Wilson Hall							
Tatura Park - Eastern Oval Meeting Room (Per day)	Υ	\$	255.00	\$	115.00	(\$140.00)	(54.9%)
Tatura Park - Wilson Hall Casual Rental (Per day)	Υ	\$	110.00	\$	260.00	\$150.00	136.4%
TOURISM - MooovingArt							
Moooving Art - "Sponsor an existing art cow" annual sponsorship	Υ	\$	583.00	\$	600.25	\$17.25	3.0%
Moooving Art - "Sponsor an existing art cow" six month rate	Υ	\$	291.50	\$	300.00	\$8.50	2.9%
Moooving Art - Hire of promotional white cow - commercial rate (per day)	Υ	\$	79.20	\$	82.00	\$2.80	3.5%
Moooving Art - Hire of promotional white cow - commercial rate (per	Υ	\$	212.30	\$	220.00	\$7.70	3.6%
Moooving Art - Hire of promotional white cow - community rate (per day)	Υ	\$	52.80	\$	55.00	\$2.20	4.2%
Moooving Art - Hire of promotional white cow - community rate (per week)		\$	135.30	\$	140.00	\$4.70	3.5%
Moooving Art - hire of existing art cow - Commercial rate (per day)	Υ	\$	-	\$	50.00	\$50.00	
Moooving Art - hire of existing art cow - Community rate (per day)	Υ	\$	-	\$	30.00	\$30.00	
TOURISM - Visitor Information Centre							
Tour Guide - Commercial Tour Groups (Per Hour)	Υ	\$	70.00	\$	70.00	\$0.00	0.0%

Description of Fees and Charges	GST Y/N		018/2019 Fee Inc GST	2	019/2020 Fee Inc GST	Variance (\$)	Variance (%)
VICTORIA PARK LAKE HOLIDAY PARK *BASED ON 1-2 PEOPLE (Effective Ja	nuary	1 202	20)				
Deluxe Cabin - Off Peak	Υ	\$	119.60	\$	134.00	\$14.40	12.0%
Deluxe Cabin - Peak	Υ	\$	135.20	\$	144.00	\$8.80	6.5%
En-suite Powered Site - Off Peak	Υ	\$	43.70	\$	46.00	\$2.30	5.3%
En-suite Powered Site - Peak	Υ	\$	54.10	\$	57.00	\$2.90	5.4%
Extra Adult	Υ	\$	15.60	\$	16.10	\$0.50	3.2%
Extra Child	Υ	\$	10.40	\$	10.70	\$0.30	2.9%
Family Deluxe Cabin - Off Peak	Υ	\$	135.20	\$	144.00	\$8.80	6.5%
Family Deluxe Cabin - Peak	Υ	\$	145.60	\$	149.00	\$3.40	2.3%
Luxury Lakeview Cabin - Off Peak	Υ	\$	145.60	\$	154.00	\$8.40	5.8%
Luxury Lakeview Cabin - Peak	Υ	\$	166.40	\$	170.00	\$3.60	2.2%
Standard Cabin - Off Peak	Υ	\$	98.00	\$	108.00	\$10.00	10.2%
Standard Cabin - Peak	Υ	\$	103.00	\$	108.00	\$5.00	4.9%
Non Waterfront Powered Site - Off Peak	Υ	\$	33.30	\$	33.00	(\$0.30)	(0.9%)
Unpowered Site - Off Peak	Υ	\$	28.10	\$	29.00	\$0.90	3.2%
Unpowered Site - Peak	Υ	\$	31.20	\$	32.00	\$0.80	2.6%
Waterfront Powered Site - Off Peak	Υ	\$	33.30	\$	35.00	\$1.70	5.1%
Waterfront Powered Site - Peak	Υ	\$	38.50	\$	47.00	\$8.50	22.1%
Non Waterfront Powered Site - Peak	Υ	\$	38.50	\$	45.00	\$6.50	16.9%
Drive-Thru Site - Off Peak	Υ	\$	32.00	\$	33.00	\$1.00	3.1%
Drive-Thru Site - Peak	Υ	\$	43.00	\$	45.00	\$2.00	4.7%
Camping Ground - Off Peak	Υ	\$	28.00	\$	29.00	\$1.00	3.6%
Camping Ground - Peak	Υ	\$	31.00	\$	32.00	\$1.00	3.2%
Stay 4 nights pay for 3							
Stay 7 nights pay for 5							
Top Tourist members special rates - 10% off applicable rates							
Group booking of 10 or more - 10% off applicable rates							
Bedding - per pack	Y	\$	10.40	\$	10.70	\$0.30	2.9%
Cancellation Fees - within 14 days of arrival date	Υ	\$	31.20	\$	32.15	\$0.95	3.0%
WASTE MANAGEMENT - Cosgrove Landfill (per tonne)							
Industrial/Commercial Waste	Υ	\$	174.90	\$	178.00	\$3.10	1.8%
0 - 999 Tonnes of waste per annum (per tonne)	Υ	\$	174.90	\$	178.00	\$3.10	1.8%
1000 - 5000 Tonnes of waste per annum (per tonne)	Υ	\$	169.95	\$	173.00	\$3.05	1.8%
5001 - 8000 Tonnes of waste per annum (per tonne)	Υ	\$	164.80	\$	168.00	\$3.20	1.9%
8001 + Tonnes of waste per annum (per tonne)	Υ	\$	159.00	\$	159.00	\$0.00	0.0%
Municipal Waste	Υ	\$	152.00	\$	155.00	\$3.00	2.0%
Prescribed Waste	Υ	\$	288.00	\$	293.00	\$5.00	1.7%

Description of Fees and Charges	GST Y/N	2	018/2019 Fee	2	019/2020 Fee	Variance (\$)	Variance (%)
	1/ IN		Inc GST		Inc GST	(4)	(70)
WASTE MANAGEMENT - General							
Red Bin - Upsize	Υ	\$	56.00	\$	56.00	\$0.00	0.0%
WASTE MANAGEMENT - Transfer Stations							
Air conditioners	Υ	\$	22.00	\$	22.65	\$0.65	3.0%
Tyre - Car/motorbike (clean)	Υ	\$	4.60	\$	4.95	\$0.35	7.6%
Tyre - Car/motorbike (dirty)	Υ	\$	13.20	\$	13.60	\$0.40	3.0%
Tyre - Car/motorbike (with rim)	Υ	\$	8.80	\$	8.80	\$0.00	0.0%
Cardboard commercial (per cubic metre)	Υ	\$	7.90	\$	8.15	\$0.25	3.2%
Commercial wood waste (per cubic meter)	Υ	\$	60.50	\$	62.30	\$1.80	3.0%
Concrete Waste	Υ	\$	28.85	\$	31.90	\$3.05	10.6%
Earthmoving	Υ	\$	22.50	\$	22.50	\$0.00	0.0%
e-waste disposal (Transfer Stations)	Υ	\$	5.50	\$	5.65	\$0.15	2.7%
Tyre - Forklift (large 0.45m to 0.6m)	Υ	\$	76.00	\$	76.00	\$0.00	0.0%
Tyre - Forklift (small to medium )	Υ	\$	21.50	\$	21.50	\$0.00	0.0%
Fridge	Υ	\$	23.10	\$	23.80	\$0.70	3.0%
Gas Bottle	Υ	\$	20.00	\$	20.60	\$0.60	3.0%
Handling Charge (per hour)	Υ	\$	90.50	\$	90.50	\$0.00	0.0%
Industrial/Commercial Waste (per cubic metre)	Υ	\$	80.00	\$	82.40	\$2.40	3.0%
Tyre - Light truck (17" rim)	Υ	\$	13.90	\$	13.90	\$0.00	0.0%
Mattress disposal (Transfer Stations)	Υ	\$	27.00	\$	27.55	\$0.55	2.0%
Municipal Waste (per cubic metre)	Υ	\$	56.00	\$	57.10	\$1.10	2.0%
Municipal Waste (per 0.25 cubic metre)	Υ	\$	14.00	\$	14.30	\$0.30	2.1%
Organics Waste	Υ	\$	39.00	\$	39.00	\$0.00	0.0%
Plaster Waste	Υ	\$	25.70	\$	26.50	\$0.80	3.1%
Polystyrene commercial (per cubic metre)	Υ	\$	56.00	\$	57.10	\$1.10	2.0%
Recycled brick sales (Transfer Stations)	Υ	\$	22.05	\$	22.05	\$0.00	0.0%
Recycled concrete sales (Transfer Stations)	Υ	\$	22.05	\$	20.00	(\$2.05)	(9.3%)
Rubber Excavation tracks/conveyor belts	Y	\$	219.50	\$	219.50	\$0.00	0.0%
Tyre - Tractor (large over 1m)	Υ	\$	153.25	\$	153.25	\$0.00	0.0%
Tyre - Tractor (small up to 1m)	Υ	\$	92.20	\$	92.20	\$0.00	0.0%
Tyre - Truck (clean)	Υ	\$	17.00	\$	17.00	\$0.00	0.0%
Tyre - Truck (dirty)	Υ	\$	49.95	\$	49.95	\$0.00	0.0%
Tyre - Truck (with rim)	Υ	\$	19.05	\$	19.05	\$0.00	0.0%
WATER PUMP TOKEN							
Water Pump Token	Υ	\$	10.20	\$	10.60	\$0.40	3.9%

Description of Fees and Charges		2	018/2019	2	2019/2020	Variance	Variance
	GST Y/N		Fee		Fee	(\$)	(%)
	1/10		Inc GST		Inc GST	(5)	(/0)
Statutory Fees and Charges (Fees and Charges set by a statute)							
AGED AND DISABILITY SERVICES - Aged Services Programs							
Community Meals	N	\$	10.00	\$	10.50	\$0.50	5.0%
Meals on Wheels	N	\$	10.00	\$	10.50	\$0.50	5.0%
Meals on Wheels - Frozen	N	\$	10.00	\$	10.50	\$0.50	5.0%
Meals on Wheels - Full Cost Recovery	N	\$	24.00	\$	25.00	\$1.00	4.2%
Meals on Wheels - Lighter Option	N	\$	8.00	\$	8.50	\$0.50	6.3%
Planned Activity Group - Full Cost Recovery	N	\$	83.00	\$	87.00	\$4.00	4.8%
Planned Activity Group - Program Only	N	\$	8.00	\$	8.50	\$0.50	6.3%
Planned Activity Group - Program with Meal	N	\$	13.50	\$	14.00	\$0.50	3.7%
AGED AND DISABILITY SERVICES - Low Income Range							
Home Maintenance (per hour)	N	\$	13.00	\$	13.50	\$0.50	3.8%
Home Modifications (per hour)	N	\$	13.00	\$	13.50	\$0.50	3.8%
Domestic Assistance (per hour)	N	\$	7.00	\$	7.50	\$0.50	7.1%
Personal Care (per hour)	N	\$	5.50	\$	6.00	\$0.50	9.1%
Respite Care (per hour)	N	\$	3.00	\$	3.00	\$0.00	0.0%
AGED AND DISABILITY SERVICES - Medium Income Range		•				·	
Home Maintenance (per hour)	N	\$	20.00	\$	21.00	\$1.00	5.0%
Home Modifications (per hour)	N	\$	20.00	\$	21.00	\$1.00	5.0%
Domestic Assistance (per hour)	N	\$	17.00	\$	18.00	\$1.00	5.9%
Personal Care (per hour)	N	\$	10.00	\$	10.50	\$0.50	5.0%
Respite Care (per hour)	N	\$	5.50	\$	6.00	\$0.50	9.1%
AGED AND DISABILITY SERVICES - High Income Range		<u> </u>				, = = =	
Home Maintenance (per hour)	N	\$	52.50	\$	55.00	\$2.50	4.8%
Home Modifications (per hour)	N	\$	52.50	\$	55.00	\$2.50	4.8%
Domestic Assistance (per hour)	N	\$	35.50	\$	37.50	\$2.00	5.6%
Personal Care (per hour)	N	\$	40.50	\$	42.50	\$2.00	4.9%
Respite Care (per hour)	N	\$	37.50	\$	39.50	\$2.00	5.3%
ANIMALS - Infringements						,	
Animal Management Fines - 1 Penalty Unit	N	\$	161.85	\$	164.00	\$2.15	1.3%
Animal Management Fines - 1.5 Penalty Units	N	\$	242.00	\$	246.00	\$4.00	1.7%
Animal Management Fines - 2 Penalty Units	N	\$	322.00	\$	327.00	\$5.00	1.6%
Animal Management Fines - 2.5 Penalty Units	N	\$	403.00	\$	410.00	\$7.00	1.7%
ANIMALS - Cat Registration Fees - Effective 9 April 2020				Ė		,	
Standard Fee - Normal	N	\$	140.00	\$	140.00	\$0.00	0.0%
Standard Fee - Pensioner	N	\$	70.00	\$	70.00	\$0.00	0.0%
Transfer Fee	N	\$	10.00	\$	10.00	\$0.00	0.0%
Reduced Fee if one of the following apply		т		т		70.00	
* Desexed							
* 10 years of age or over							
* Registered with an applicable organisation, if their owners are members	N	\$	40.00	\$	40.00	\$0.00	0.0%
of a applicable organisation with which the cats are registered				•		,	
* Kept for breeding by the proprietor of a domestic animal business							
conducted on registered premises.							
Reduced Fee - Pensioner	N	\$	20.00	\$	20.00	\$0.00	0.0%
Reduced Fee - animal adopted from Animal Shelter or Pound (Registered							
Domestic Animal Business) within 28 days (Initial registration only)	N	\$	4.00	\$	4.00	\$0.00	0.0%
Reduced Fee - Foster Carer (Initial registration period only)	N	\$	4.00	\$	4.00	\$0.00	0.0%
Microchipped and desexed Cat under 6 months of age	N	\$	-	\$	-	\$0.00	0.070
Transfer of Animal Registration from Another Council	N	\$	10.00	\$	10.00	\$0.00	0.0%
Replacement Tag	N	\$	5.00	\$	5.00	\$0.00	0.0%
		~	3.00	т	2.00	70.00	3.070

Description of Fees and Charges		2	018/2019	2	2019/2020		
Description of rees and enalges	GST	Ī	Fee		Fee	Variance	Variance
	Y/N		Inc GST		Inc GST	(\$)	(%)
ANIMALS - Dog Registration Fees - Effective 9 April 2020							
Standard Fee - Normal	N	\$	140.00	\$	140.00	\$0.00	0.0%
Standard Fee - Pensioner	N	\$	70.00	\$	70.00	\$0.00	0.0%
Transfer Fee	N	\$	10.00	\$	10.00	\$0.00	0.0%
Reduced Fee if one of the following apply							
* Desexed							
* 10 years of age or over							
* Permanently identified in the prescribed manner (Game Management							
Authority)							
* Kept or used as or being trained to be farm working dogs	N	\$	40.00	\$	40.00	\$0.00	0.0%
* Have undergone dog obedience training provided by or on behalf of an	.,	Y	40.00	Y	40.00	φ0.00	0.070
approved dog obedience training organisation							
* Registered with an applicable organisation, if the owners are members of							
the applicable organisation with which the dogs are registered							
* Kept for breeding by the proprietor of a domestic animal business							
conducted on registered premises							
Reduced Fee - Pensioner	N	\$	20.00	\$	20.00	\$0.00	0.0%
Reduced Fee - animal adopted from Animal Shelter or Pound (Registered	N	\$	7.00	\$	7.00	\$0.00	0.0%
Domestic Animal Business) within 28 days (Initial registration only)	.,						
Reduced Fee - Foster Carer (Initial registration period only)	N	\$	7.00	\$	7.00	\$0.00	0.0%
Microchipped Dog under 6 months of age	N	\$	-	\$	-	\$0.00	
Guide Dog	N	\$	-	\$	-	\$0.00	
Declared Dangerous, Menacing or Restricted Breed dog (other than Guard	N	\$	_	\$	300.00	\$300.00	
dog) - no discounts apply	.,			<b>Y</b>		7500.00	
Declared Dangerous dog (Guard dog) - no discounts apply	N	\$	140.00	\$	140.00	\$0.00	0.0%
Transfer of Animal Registration from Another Council	N	\$	20.00	\$	20.00	\$0.00	0.0%
Replacement Tag	N	\$	10.00	\$	10.00	\$0.00	0.0%
BUILDING						<u>.</u>	
Building above or Below certain facilities	N	\$	270.50	\$	270.50	\$0.00	0.0%
Building on designated land	N	\$	270.50	\$	270.50	\$0.00	0.0%
Building over easement vested in Council	N	\$	270.50	\$	270.50	\$0.00	0.0%
Construction of building in land liable to flooding	N	\$	270.50	\$	270.50	\$0.00	0.0%
Installation of Soil and Waste disposal reticulation system in unsewered					.=. =.	40.00	0.00/
area or construction of a building over an existing reticulation system in an	N	\$	270.50	\$	270.50	\$0.00	0.0%
unsewered area			40.50		40.50	<b>†0.00</b>	0.00/
Lodgement Fee	N	\$	40.50	\$	40.50	\$0.00	0.0%
Precaution over Street (Hoarding)	N	\$	270.50	\$	270.50	\$0.00	0.0%
Projections beyond Street alignment	N	\$	270.50	\$	270.50	\$0.00	0.0%
Point of Discharge of Stormwater	N	\$	68.00	\$	68.00	\$0.00	0.0%
BUILDING - Misc. Service Fees			270.50	_	270.50	<b>†0.00</b>	0.00/
Application for Floor Level Relaxation	N	\$	270.50	\$	270.50	\$0.00	0.0%
Council Report and Consent x 1 Report	N	\$	270.50	\$	270.50	\$0.00	0.0%
Council Report and Consent x 2 Reports	N	\$	340.00	\$	340.00	\$0.00	0.0%
Council Report and Consent x 3 Reports	N	\$	392.00	\$	392.00	\$0.00	0.0%
Council Report and Consent x 4 Reports	N	\$	392.00	\$	392.00	\$0.00	0.0%
Demolition Report and Consent - Section 29A	N	\$	68.00	\$	68.00	\$0.00	0.0%
Flooding/Floor Level, Planning/Siting Requirements, Bushfire Prone Area,	Ν	\$	54.00	\$	54.00	\$0.00	0.0%
Termites, Gust Speed, Land Drainage, (PBS requested)				_		40.00	2.22/
Legal point of discharge (PBS requested)	N	\$	68.00	\$	68.00	\$0.00	0.0%
Non-Siting Council Consent and Report	N	\$	270.50	\$	270.50	\$0.00	0.0%
BUILDING - Lodging of documents - S30 of the Act (Reg. 2.16)	A .	_	F4.00	_	F 4 00	60.00	0.001
Beyond 10 Years	N	\$	54.00	\$	54.00	\$0.00	0.0%
Preceding 10 Years	N	\$	54.00	\$	54.00	\$0.00	0.0%
CORPORATE SERVICES	A .	_	20.40	_	20.00	60.00	2.401
Freedom of Information Requests (Application Fee)	N	\$	28.40	\$	29.00	\$0.60	2.1%
Land Information Certificate (per rates assessment)	Ν	\$		\$	27.00	\$0.70	2.7%

Description of Fees and Charges	GST	7	2018/2019		019/2020	Variance	Variance
	Y/N		Fee		Fee	(\$)	(%)
HEALTH - Registered Premises (fee units)		_	Inc GST	_	Inc GST		
0-25 total ST & LT sites - Fee Units	N	17	Fee Units	17 [	ee Units	_	
26-50 total ST & LT sites - Fee Units	N		Fee Units		ee Units		
51-75 total ST & LT sites - Fee Units	N				ee Units		
76-100 total ST & LT sites - Fee Units	N				ee Units	_	
101-125 total ST & LT sites - Fee Units	N		Fee Units			_	
126-150 total ST & LT sites - Fee Units	N		Fee Units			_	_
151-175 total ST & LT sites - Fee Units	N		Fee Units			-	
176-200 total ST & LT sites - Fee Units	N		Fee Units			-	_
201-225 total ST & LT sites - Fee Units	N		Fee Units			-	_
226-250 total ST & LT sites - Fee Units	N		Fee Units			-	-
251-275 total ST & LT sites - Fee Units	N	188	Fee Units	188 F	ee Units	-	
276-300 total ST & LT sites - Fee Units	N	205	Fee Units	205 F	ee Units	-	-
PARKING - Fines							
620 - Stopped in a slip lane	N	\$	161.00	\$	163.00	\$2.00	1.2%
621 - Stopped contrary to a no parking sign	N	\$	81.00	\$	83.00	\$2.00	2.5%
622 - Parallel parking in a road related area	N	\$	97.00	\$	99.00	\$2.00	2.1%
623 - Stopped on a printed island	N	\$	97.00	\$	99.00	\$2.00	2.1%
625 - Less than 3 meters from dividing line/strip	N	\$	97.00	\$	99.00	\$2.00	2.1%
626 - Stopped on/across driveway or other way of access	N	\$	97.00	\$	99.00	\$2.00	2.1%
627 - Stopped on a road 10m before/after safety zone	N	\$	97.00	\$	99.00	\$2.00	2.1%
701 - Parked for period longer than indicated	N	\$	81.00	\$	83.00	\$2.00	2.5%
702 - Fail to pay fee & obey instructions on sign/meter/ ticket	N	\$	81.00	\$	83.00	\$2.00	2.5%
704 - Stopped on a bicycle parking area	N	\$	81.00	\$	83.00	\$2.00	2.5%
705 - Stopped on a motorbike parking area	N	\$	81.00	\$	83.00	\$2.00	2.5%
706 - Parked contrary to requirement of parking area	N	\$	81.00	\$	83.00	\$2.00	2.5%
707 - Parked not at an angle of 45 degree	N	\$	81.00	\$	83.00	\$2.00	2.5%
708 - Parked not at an angle of 90 degree	N	\$	81.00	\$	83.00	\$2.00	2.5%
711 - Parked Not completely within a parking bay	N	\$	81.00	\$	83.00	\$2.00	2.5%
712 - Parked Long Vehicle exceeding minimum number of bays	N	\$	81.00	\$	83.00	\$2.00	2.5%
713 - Parked Wide vehicle exceeding minimum number of bays	N	\$	81.00	\$	83.00	\$2.00	2.5%
715 - Stopped On a marked foot crossing	N	\$	97.00	\$	99.00	\$2.00	2.1%
716 - Stopped Within 10m before marked foot crossing	N	\$	97.00	\$	99.00	\$2.00	2.1%
717 - Stopped Within 3m after marked foot crossing	N	\$	97.00	\$	99.00	\$2.00	2.1%
718 - Stopped Within 10m before bicycle crossing lights	N	\$	97.00	\$	99.00	\$2.00	2.1%
719 - Stopped Within 3m after bicycle crossing lights	N	\$	97.00	\$	99.00	\$2.00	2.1%
720 - Stopped In a loading zone	N	\$	161.00	\$	163.00	\$2.00	1.2%
721 - Stopped In a loading zone longer than 30 minutes	N	\$	161.00	\$	163.00	\$2.00	1.2%
722 - Stopped In a loading zone longer than indicated time	N	\$	161.00	\$	163.00	\$2.00	1.2%
723 - Stopped In a truck zone	N	\$	97.00	\$	99.00	\$2.00	2.1%
724 - Stopped In a mail zone	N	\$	97.00	\$	99.00	\$2.00	2.1%
725 - Stopped In a works zone	N	\$	97.00	\$	99.00	\$2.00	2.1%
726 - Stopped In a taxi zone	N	\$	97.00	\$	99.00	\$2.00	2.1%
727 - Stopped In a bus zone	N	\$	97.00	\$	99.00	\$2.00	2.1%
728 - Stopped In a permit zone	N	\$	97.00	\$	99.00	\$2.00	2.1%
729 - Stopped Double parked	N	\$	97.00	\$	99.00	\$2.00	2.1%
730 - Stopped Within 1m of fire hydrant	N	\$	97.00	\$	99.00	\$2.00	2.1%
731 - Stopped Within 1m of fire hydrant indicator	N	\$	97.00	\$	99.00	\$2.00	2.1%
732 - Stopped Within 1m of fire plug indicator	N	\$	97.00	\$	99.00	\$2.00	2.1%
733 - Stopped On a bus stop	N	\$	97.00	\$	99.00	\$2.00	2.1%
734 - Stopped Within 20m before a bus stop	N	\$	97.00	\$	99.00	\$2.00	2.1%
735 - Stopped Within 10m after a bus stop	N N	\$	97.00	\$	99.00	\$2.00	2.1%
736 - Stopped On a bicycle path	N	\$	97.00	\$	99.00	\$2.00	2.1%
737 - Stopped On a footpath	N	\$	97.00	\$	99.00	\$2.00	2.1%
738 - Stopped On a shared path	N	\$	97.00	\$	99.00	\$2.00	2.1%
739 - Stopped On a dividing strip	N	\$	97.00	\$	99.00	\$2.00	2.1%

Description of Fees and Charges		2	018/2019	2	019/2020		
	GST		Fee		Fee	Variance	Variance
	Y/N		Inc GST		Inc GST	(\$)	(%)
740 - Stopped On a nature strip	N	\$	97.00	\$	99.00	\$2.00	2.1%
741 - Stopped Within 3m public post-box	N	\$	97.00	\$	99.00	\$2.00	2.1%
742 - Stopped Within 20m of intersection with traffic lights	N	\$	97.00	\$	99.00	\$2.00	2.1%
745 - Parked Not facing direction of travel	N	\$	97.00	\$	99.00	\$2.00	2.1%
747 - Parked Not as near as practicable to far left side of 2-way road	N	\$	97.00	\$	99.00	\$2.00	2.1%
748 - Parked Not parallel to far left side of one way road	N	\$	97.00	\$	99.00	\$2.00	2.1%
749 - Parked Not parallel to far right side of one way road	N	\$	97.00	\$	99.00	\$2.00	2.1%
750 - Parked Not as near as practicable to far left side of one way road	N	\$	97.00	\$	99.00	\$2.00	2.1%
751 - Parked Not as near as practicable to far right side of one way road	N	\$	97.00	\$	99.00	\$2.00	2.1%
752 - Parked Less than 1m from other vehicle	N	\$	97.00	\$	99.00	\$2.00	2.1%
754 - Parked Fail to leave 3m of road for other vehicle to pass	N	\$	97.00	\$	99.00	\$2.00	2.1%
755 - Parked Unreasonably obstructing the path of vehicles	N	\$	97.00	\$	99.00	\$2.00	2.1%
756 - Parked Unreasonably obstructing the path of pedestrians	N	\$	97.00	\$	99.00	\$2.00	2.1%
758 - Parked Next to a yellow edge line	N	\$	97.00	\$	99.00	\$2.00	2.1%
759 - Stopped On a level crossing	N	\$	97.00	\$	99.00	\$2.00	2.1%
760 - Stopped Within 20m before level crossing	N	\$	97.00	\$	99.00	\$2.00	2.1%
761 - Stopped Within 20m after level crossing	N	\$	97.00	\$	99.00	\$2.00	2.1%
762 - Stopped On a freeway	N	\$	97.00	\$	99.00	\$2.00	2.1%
764 - Stopped In a bus lane	N	\$	97.00	\$	99.00	\$2.00	2.1%
765 - Stopped In a transit lane	N	\$	97.00	\$	99.00	\$2.00	2.1%
766 - Stopped In a truck lane	N	\$	97.00	\$	99.00	\$2.00	2.1%
769 - Stopped In a shared zone	N	\$	97.00	\$	99.00	\$2.00	2.1%
770 - Stopped In a safety zone	N	\$	97.00	\$	99.00	\$2.00	2.1%
771 - Stopped Within 10m before a safety zone	N	\$	97.00	\$	99.00	\$2.00	2.1%
772 - Stopped Within 10m after a safety zone	N	\$	97.00	\$	99.00	\$2.00	2.1%
773 - Stopped Near an obstruction	N	\$	97.00	\$	99.00	\$2.00	2.1%
774 - Stopped On bridge or similar structure - width less than approach	N	\$	97.00	\$	99.00	\$2.00	2.1%
775 - Stopped In a tunnel with width less than approach road	N	\$	97.00	\$	99.00	\$2.00	2.1%
776 - Stopped In an underpass with width less than approach road	N	\$	97.00	\$	99.00	\$2.00	2.1%
777 - Stopped On a crest not in a built up area	N	\$	97.00	\$	99.00	\$2.00	2.1%
778 - Stopped Near a crest not in a built up area	N	\$	97.00	\$	99.00	\$2.00	2.1%
779 - Stopped On a curve not in a built up area	N	\$	97.00	\$	99.00	\$2.00	2.1%
780 - Stopped Near a curve not in a built up area	N	\$	97.00	\$	99.00	\$2.00	2.1%
781 - Stopped Obstruct access to a footpath	N	\$	97.00	\$	99.00	\$2.00	2.1%
782 - Stopped Obstruct access to a bicycle path	N	\$	97.00	\$	99.00	\$2.00	2.1%
783 - Stopped Obstruct access to passageway	N	\$	97.00	\$	99.00	\$2.00	2.1%
784 - Stopped Obstruct access from a footpath	N	\$	97.00	\$	99.00	\$2.00	2.1%
785 - Stopped Obstruct access from a bicycle path	N	\$	97.00	\$	99.00	\$2.00	2.1%
786 - Stopped Obstruct access from a passageway	N	\$	97.00	\$	99.00	\$2.00	2.1%
787 - Stopped Heavy vehicle not on shoulder of road	N	\$	97.00	\$	99.00	\$2.00	2.1%
788 - Stopped Long vehicle not on shoulder of road	N	\$	97.00	\$	99.00	\$2.00	2.1%
789 - Stopped Heavy vehicle in built up area longer than 1 hour	N	\$	97.00	\$	99.00	\$2.00	2.1%
790 - Stopped Long vehicle in built up area longer than 1 hour	N	\$	97.00	\$	99.00	\$2.00	2.1%
791 - Stopped Clearance & side marker lights not effective & visible	N	\$	97.00	\$	99.00	\$2.00	2.1%
793 - Stopped in a no stopping area	N	\$	161.00	\$	163.00	\$2.00	1.2%
794 - Stopped On a childrens crossing	N	\$	161.00	\$	163.00	\$2.00	1.2%
795 - Stopped Within 20m before childrens crossing	N	\$	161.00	\$	163.00	\$2.00	1.2%
796 - Stopped Within 10m after childrens crossing	N	\$	161.00	\$	163.00	\$2.00	1.2%
797 - Stopped On a pedestrians crossing	N	\$	161.00	\$	163.00	\$2.00	1.2%
798 - Stopped Within 20m before pedestrians crossing	N	\$	161.00	\$	163.00	\$2.00	1.2%
799 - Stopped Within 10m after pedestrians crossing	N	\$	161.00	\$	163.00	\$2.00	1.2%
800 - Stopped On a Clearway	N	\$	161.00	\$	163.00	\$2.00	1.2%
803 - Stopped in a parking area for people with disabilities	N	\$	161.00	\$	163.00	\$2.00	1.2%
804 - Stopped Within 10m of intersection	N	\$	161.00	\$	163.00	\$2.00	1.2%
805 - Stopped Within an intersection	N	\$	161.00	\$	163.00	\$2.00	1.2%
806 - Stopped In an emergency stopping lane	N	\$	97.00	\$	99.00	\$2.00	2.1%
300 Stopped in an emergency stopping lane	14	ڔ	37.00	٧	55.00	72.00	2.1/0

Description of Fees and Charges		,	2018/2019		2019/2020		
Description of Fees and Charges	GST		Fee		Fee	Variance	Variance
	Y/N		Inc GST		Inc GST	(\$)	(%)
807 - Disobey direction to move vehicle from disable parking	N	\$	161.00	\$	163.00	\$2.00	1.2%
PLANNING - Planning Permit Applications				Ė		·	
Class 1 - Use Only	N	\$	1,265.50	\$	1,286.00	\$20.50	1.6%
Class 2 - Single dwelling development \$10,000 or less	N	\$	192.00	\$	195.00	\$3.00	1.6%
Class 3 - Single dwelling development \$10,000 - \$100,000	N	\$	604.40	\$	614.00	\$9.60	1.6%
Class 4 - Single dwelling development \$100,000 - \$500,000	N	\$	1,237.10	\$	1,257.00	\$19.90	1.6%
Class 5 - Single dwelling development \$500,000 - \$1million	N	\$	1,336.70	\$	1,358.50	\$21.80	1.6%
Class 6 - Single dwelling development \$1million - \$2million	N	\$	1,436.20	\$	1,459.50	\$23.30	1.6%
Class 7 - VicSmart less than \$10,000	N	\$	192.00	\$	195.00	\$3.00	1.6%
Class 8 - VicSmart more than \$10,000	N	\$	412.40	\$	419.00	\$6.60	1.6%
Class 9 - VicSmart subdivision application	N	\$	192.00	\$	195.00	\$3.00	1.6%
Class 10 - Development less than \$100,000	N	\$	1,102.00	\$	1,120.00	\$18.00	1.6%
Class 11 - Development more than \$100,000 - \$1million	N	\$	1,486.00	\$	1,510.00	\$24.00	1.6%
Class 12 - Development more than \$1million - \$5million	N	\$	3,277.50	\$	3,330.50	\$53.00	1.6%
Class 13 - Development more than \$5million - \$15million	N	\$	8,354.50	\$	8,489.50	\$135.00	1.6%
Class 14 - Development more than \$15million - \$50million	N		24,636.00	÷	25,034.50	\$398.50	1.6%
Class 15 - Development more than \$50million	N	_	55,372.50		56,268.50	\$896.00	1.6%
Class 16 - Subdivide an existing building (non VicSmart)	N	\$	1,265.50	\$	1,286.00	\$20.50	1.6%
Class 17 - Subdivide land into 2 lots (non VicSmart)	N	\$	1,265.50	\$	-	\$20.50	1.6%
Class 18 - Boundary re-alignment	N	\$	1,265.50	\$		\$20.50	1.6%
Class 19 - Other Subdivisions per 100 lots	N	\$	1,265.50	\$	1,286.00	\$20.50	1.6%
Class 20 - Create, vary and remove restrictions and easements	N	\$	1,265.50	\$	1,286.00	\$20.50	1.6%
Class 21 - An Application not otherwise provided for above	N	\$	1,265.50	\$	1,286.00	\$20.50	1.6%
PLANNING - Applications to amend Planning Permit Applications	- 11	Ţ	1,203.30	<u>,</u>	1,200.00	720.50	1.070
Class 1 - Change the use allowed by permit or allow new use	N	\$	1,265.50	\$	1,286.00	\$20.50	1.6%
Class 2 - General amendment other than specified below	N	\$	1,277.00	\$	1,286.00	\$9.00	0.7%
Class 3 - Amendment to a class 2 permit	N	\$	192.00	\$	195.00	\$3.00	1.6%
Class 4 - Amendment to a class 3 permit	N	\$	604.50	\$	614.00	\$9.50	1.6%
Class 5 - Amendment to a class 4 permit	N	\$	1,237.00	\$	1,257.00	\$20.00	1.6%
Class 6 - Amendment to a class 5 or class 6 permit	N	\$	1,336.50	\$	1,358.50	\$22.00	1.6%
Class 7 - Amendment to a class 7 permit	N	\$	192.00	\$	195.00	\$3.00	1.6%
Class 8 - Amendment to a class 8 permit	N	\$	416.00	\$	419.00	\$3.00	0.7%
Class 9 - Amendment to a class 9 permit	N	\$	192.00	\$	195.00	\$3.00	1.6%
Class 10 - Amendment to a class 10 permit	N	\$	1,102.00	\$	1,120.00	\$18.00	1.6%
Class 11 - Amendment to a class 11 permit	N	\$	1,486.00	\$	1,510.00	\$24.00	1.6%
Class 12 - Amendment to a class 12, 13, 14, or 15 permit	N	\$	3,277.50	\$	3,330.50	\$53.00	1.6%
Class 13 - Amendment to a class 16 permit	N	\$	1,265.50	\$	3,330.50	\$2,065.00	163.2%
Class 14 - Amendment to a class 17 permit	N	\$	1,265.50	\$	3,330.50	\$2,065.00	163.2%
Class 15 - Amendment to a class 18 permit	N	\$	1,265.50	\$	3,330.50	\$2,065.00	163.2%
Class 16 - Amendment to a class 19 permit - per 100 lots created	N	\$	1,265.50	\$	1,286.00	\$20.50	1.6%
Class 17 - Amendment to a class 20 permit	N	\$	1,265.50	\$	1,286.00	\$20.50	1.6%
Class 18 - Amendment to a class 21 permit	N	\$	1,265.50	\$	1,286.00	\$20.50	1.6%
PLANNING - Subdivision Act	11	ڔ	1,203.30	ڔ	1,280.00	720.50	1.070
Applications made under the Subdivision Act 1988	N	\$	168.00	\$	170.50	\$2.50	1.5%
Alteration to a plan under section 10(2) of the Act	N	\$	168.00	\$	108.50	(\$59.50)	(35.4%)
Amendment to a certified plan under section 11(1) of the Act	N	\$	135.00	\$	137.50	\$2.50	1.9%
Checking of engineering plan	IN	_	% Specified	÷	% Specified	72.30	1.3/0
Checking of Chemicering plant	N		Regulation		Regulation	-	-
Supervision of works	N		% Specified		% Specified		
			•			-	-
		111	Regulation	111	regulation		

Description of Fees and Charges		2018/2019	2019/2020	1	
Description of Fees and Charges		2018/2019 Fee	2019/2020 Fee	Variance	Variance
	Y/N	Inc GST	Inc GST	(\$)	(%)
PLANNING - Other Fees					
To end or amend a Section 173 Agreement	N	\$ 633.00	\$ 643.00	\$10.00	1.6%
Satisfaction matter	N	\$ 313.00	\$ 318.00	\$5.00	1.6%
Combined permit application	NI	% Specified	% Specified		
	N	in Regulation	in Regulation	-	
Combined permit and planning scheme amendment	N	% Specified	% Specified		
	IN	in Regulation	in Regulation		
Combined application to amend permit	N	% Specified	% Specified	_	
	IN	in Regulation	in Regulation		
Amend application prior to or after notice	N	% Specified	% Specified	_	
	IN	in Regulation	in Regulation		
WORKS - Works within Road Reserve Permits					
Major Works - Works conducted on any part of the roadway, shoulder or		43.1 Fee	43.1 Fee		
pathway on Municipal, or Non Arterial State Road where maximum speed	Ν	Units	Units	-	-
limit at anytime is more than 50kph where works exceeds 8.5 square		Offics	Offics		
Major Works - Works not conducted on any part of the roadway, shoulder					
or pathway on Municipal, or Non Arterial State Road where maximum	N	23.5 Fee	23.5 Fee	_	_
speed limit at anytime is more than 50kph where work exceeds 8.5 square	•••	Units	Units		
metres. Works conducted on Nature Strip.					
Major Works - Works conducted on any part of the roadway, shoulder or					
pathway on Municipal, or Non Arterial State Road where maximum speed	N	23.5 Fee	23.5 Fee	_	_
limit at anytime is not more than 50kph where works exceeds 8.5 square	• •	Units	Units		
metres					
Major Works - Works not conducted on any part of the roadway, shoulder					
or pathway on Municipal, or Non Arterial State Road where maximum	N	6 Fee Units	6 Fee Units	_	_
speed limit at anytime is not more than 50kph where works exceeds 8.5					
square metres					
Minor Works - Works conducted on any part of the roadway, shoulder or					
pathway on Municipal, or Non Arterial State Road where maximum speed	N	9.3 Fee Units	9.3 Fee Units	-	-
limit at anytime is more than 50kph where work is less than 8.5 square	-				
Minor Works - Works not conducted on any part of the roadway, shoulder					
or pathway on Municipal, or Non Arterial State Road where maximum	Ν	6 Fee Units	6 Fee Units	-	-
speed limit at anytime is more than 50kph where works is less than 8.5					
square metres					
Minor Works - Works conducted on any part of the roadway, shoulder or					
pathway on Municipal, or Non Arterial State Road where maximum speed	Ν	9.3 Fee Units	9.3 Fee Units	-	-
limit at anytime is not more than 50kph where work is less than 8.5 square					
Minor Works Works not conducted on any part of the readway shoulder					
Minor Works - Works not conducted on any part of the roadway, shoulder or pathway on Municipal, or Non Arterial State Road where maximum					
speed limit at anytime is not more than 50kph where works is less than 8.5	Ν	9.3 Fee Units	9.3 Fee Units	-	-
square metres					

# **Appendix B: Differential Rates**

#### **GENERAL LAND**

# **Objective:**

To ensure that equitable contribution is obtained from general rates in respect of rateable land, as appropriate having regard to land characteristics, to the cost of carrying out the functions of Council, including the cost of:

- 1. Construction and maintenance of public infrastructure
- 2. Development and provision of health and community services
- 3. Provision of general support services

# **Types and Classes:**

General land is any land that is:

- Used primarily for residential purposes; or
- Any land that is not defined as Farm Land or Commercial/Industrial Land

#### Use and Level of Differential Rate:

The differential rate will be used to fund some of those items of expenditure described in the Budget adopted by Council.

The level of the differential rate is the level which Council considers is necessary to achieve the objectives specified above.

# **Geographic Location:**

Wherever located within the municipal district.

#### Use of Land:

Any use permitted under the relevant Planning Scheme.

# **Planning Scheme Zoning:**

The zoning applicable to each rateable land within this category, as determined by consulting maps referred to in the relevant Planning Scheme.

# **Types of Buildings:**

All buildings which are now constructed on the land or which are constructed prior to the end of the Financial Year.

### **FARM LAND**

#### Objective:

To ensure that equitable contribution is obtained from general rates in respect of rateable land, as appropriate having regard to land characteristics, to the cost of carrying out the functions of Council, including the cost of:

- 1. Construction and maintenance of public infrastructure
- 2. Development and provision of health and community services
- 3. Provision of general support services

## **Types and Classes:**

Rateable land having the relevant characteristics described below:

Any land which is "farm land" within the meaning of Section 2(1) of the Valuation of Land Act 1960.

Farm land means any rateable land-

- a) that is not less than 2 hectares in area; and
- b) that is used primarily for grazing (including agistment), dairying, pig-farming, poultry-farming, fish-farming, tree-farming, bee-keeping, viticulture, fruit-growing or the growing of crops of any kind or for any combination of those activities; and
- c) that is used by a business-
- i. that has significant and substantial commercial purpose or character; and
- ii. that seeks to make a profit on a continued basis from its activities on the land; and
- iii. that is making a profit from its activities on the land, or has a reasonable prospect of making a profit from its activities on the land if it continues to operate in the way it is operating.

### Use and Level of Differential Rate:

The differential rate will be used to fund some of those items of expenditure described in the Budget adopted by Council.

The level of the differential rate is set at 90 per cent of the general land rate. The farm rate is lower than other classes because farming operations involve large properties which have significant value and which are often operated as family concerns. Agricultural producers are unable to pass on increases in costs like other businesses. It is also in recognition that farm businesses profitability is affected by weather and international markets, which means that their income is more susceptible and fragile than many other businesses

## **Geographic Location:**

Wherever located within the municipal district.

#### Use of Land:

Any use permitted under the relevant Planning Scheme.

# **Planning Scheme Zoning:**

The zoning applicable to each rateable land within this category, as determined by consulting maps referred to in the relevant Planning Scheme.

# **Types of Buildings:**

All buildings which are now constructed on the land or which are constructed prior to the end of the Financial Year.

### COMMERCIAL/INDUSTRIAL LAND

#### **Objective:**

To ensure that equitable contribution is obtained from general rates in respect of rateable land, as appropriate having regard to land characteristics, to the cost of carrying out the functions of Council, including the cost of:

- 1. Construction and maintenance of public infrastructure
- 2. Development and provision of health and community services
- 3. Provision of general support services

## **Types and Classes:**

Rateable land having the relevant characteristics described below:

- is used primarily for, or is capable of use primarily for the sale of goods or services; or
- is used primarily for, or is capable of use primarily for industrial purposes, which includes manufacturing, processing, repairing and servicing; or
- is unimproved land but which, by reason of its locality and zoning under the relevant Planning Scheme, would if developed be or be likely to be used primarily for the sale of goods or services or other commercial purposes; or
- is unimproved land but which, by reason of its locality and zoning under the relevant Planning Scheme, would if developed be or be likely to be used primarily for industrial purposes

## **Use and Level of Differential Rate:**

The differential rate will be used to fund some of those items of expenditure described in the Budget adopted by Council.

The level of the differential rate is set at 205 per cent of the general land rate. The differential rate is higher than for other classes as it acknowledges both the taxation benefit allowed to commercial and industrial properties and the relatively lower capacity to pay by the General and Farm classes.

## **Geographic Location:**

Wherever located within the municipal district.

## Use of Land:

Any use permitted under the relevant Planning Scheme.

# **Planning Scheme Zoning:**

The zoning applicable to each rateable land within this category, as determined by consulting maps referred to in the relevant Planning Scheme.

# **Types of Buildings:**

All buildings which are now constructed on the land or which are constructed prior to the end of the Financial Year.