GREATER SHEPPARTON CITY COUNCIL ADOPTED BUDGET 2019/2020



CONTENTS

1

Mayor's Introduction

Βι	udget Reports	
1.	Link to the Council Plan	4
2.	Services and Service Performance Indicators	7
3.	Financial Statements	20
4.	Notes to the Financial Statements	28
5.	Financial Performance Indicators	52
A	opendices	
А	Draft Fees and charges schedule	55
В	Differential Rates	89
С	Amendments to the 2019/2020 Budget	92



Mayor's Introduction

The 2019/2020 Budget supports the vision and objectives of the Greater Shepparton City Council Plan 2017-2021. The Budget demonstrates how Council will achieve the Council Plan priorities to ensure positive outcomes for the Greater Shepparton community. It also details the allocation of scarce resources for the delivery of services and the provision of community assets.

In developing the 2019/2020 Budget, Council has adhered to key financial principles which are to achieve a financially sustainable budget, the responsible management of existing assets and prudent borrowing.

These principles are essential with consideration to challenging environments including rate capping, ageing infrastructure and the ever growing and changing needs of the community. Adhering to the key financial management



principles allows Council to continue to plan for a financially sustainable future. Important to this is the ongoing support from the Federal Financial Assistance Grant funding program, which makes up approximately 8 per cent of Council's total revenue.

Increases in rates and charges revenue have been capped at 2.5 per cent as per the State Government's Fair Go Rates System (FGRS). For 2019/2020 Council has elected not to apply to the Essential Services Commission (ESC) for a variation to the rate cap. This continues a commitment by Council to exhaust all other avenues of meeting its funding needs before seeking a variation.

2019/2020 is a significant year for Council's capital works program. Significant works include the new Shepparton Art Museum building, major road renewal and upgrade expenditure across the municipality as well as considerable expenditure in Recreational, Leisure and Community Facilities assets.

These works, along with the numerous services that Council provides to the community, contribute to making our municipality a great place to live and work. I am very positive about the future of Greater Shepparton.

Cr Kim O'Keeffe MAYOR

Budget Summary

The following provides a statistical snapshot of the 2019/2020 budget:

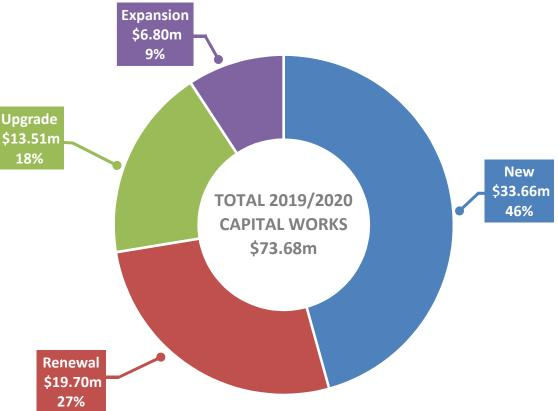
Total Revenue	\$153.32 million (2018/2019 forecast = \$152.01 million)		
Total Expenditure	\$127.99 million (2018/2019 forecast = \$126.09 million)		
Accounting Result	\$25.33 million surplus (2018/2019 forecast = \$25.93 million surplus)		
	(Refer Comprehensive Income Statement in section 3)		
Adjusted Underlying Operating Result	\$5.18 million deficit (2018/2019 forecast = \$2.34 million surplus)		
	(Refer Notes to the Financial Statements section 4)		
Note: Underlying operating result is an im	portant measure of financial sustainability as it excludes income which is to be		
used for capital, from being allocated to c	over operating expense.		
Cash Result	\$30.13 million deficit (2018/2019 forecast = \$12.99 million surplus)		
	(Refer Statement of Cash Flow in section 3)		
This is the net funding result after conside reserve transfers	ring the funding requirement to meet loan principal repayments and the		
Capital Works Program	\$73.68 million (2018/2019 forecast = \$43.08 million)		
	- \$49.43 million from Council operations		
	- \$24.25 million from external grants and contributions		

In this budget we have allocated funding of \$40.01 million for asset renewals, upgrades and expansions. The budget also funds \$33.66 million for new assets. Highlights of the capital program include:

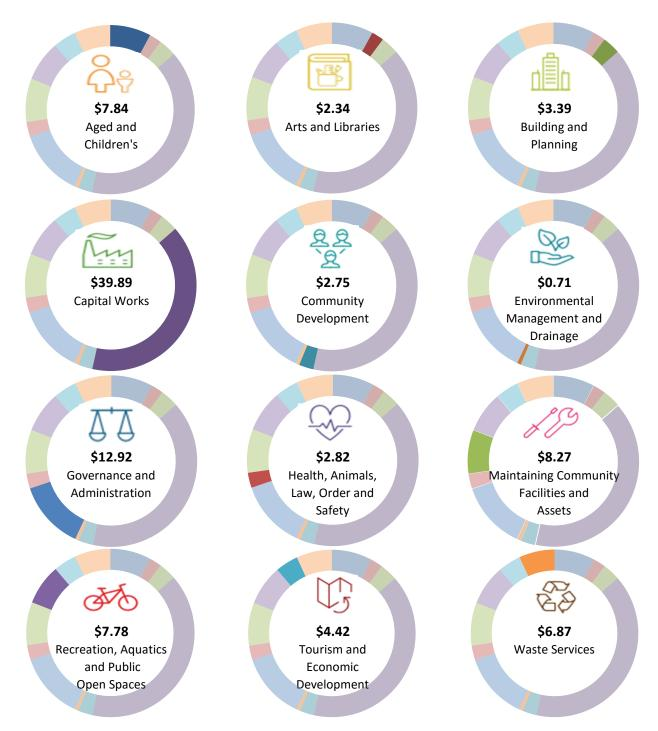
• Buildings (\$30.8 million) - including the construction of the new Shepparton Art Museum

• Roads (\$21.11 million) – including roads for renewal program Maude Street Upgrade, and Balaclava/Verney/Dookie Intersection Upgrade

• Recreational, Leisure and Community Facilities (\$4.81 million) - including sports infrastructure renewals and Kialla Park Recreation Reserve Change Rooms.



Below provides an indication of how Council allocates it's expenditure across the main services it delivers. It shows how much is allocated to each service area for every \$100 that Council spends.

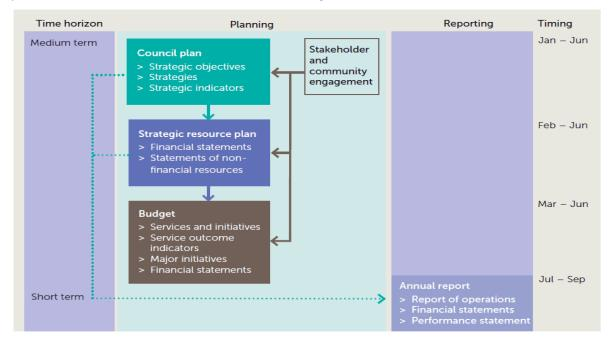


1. Link to the Council Plan

This section describes how the Annual Budget links to the achievement of the Council Plan within an overall planning and reporting framework. This framework guides the Council in identifying community needs and aspirations over the long term, medium term (Council Plan) and short term (Annual Budget) and then holding itself accountable (Annual Report).

1.1 Planning and accountability framework

The Strategic Resource Plan, part of and prepared in conjunction with the Council Plan, is a rolling four-year plan that outlines the financial and non-financial resources that Council requires to achieve the strategic objectives described in the Council Plan. The Annual Budget is framed within the Strategic Resource Plan, considering the services and initiatives which contribute to achieving the strategic objectives specified in the Council Plan. The diagram below depicts the planning and accountability framework that applies to local government in Victoria.



Source: Department of Environment, Land, Water and Planning

Feeding in to the above, Council has a long term plan which articulates a community vision, mission and values. The Council Plan is prepared with reference to Council's long term Community Plan.

The timing of each component of the planning framework is critical to the successful achievement of the planned outcomes.

1.1.2 Key planning considerations

Service level planning

Although councils have a legal obligation to provide some services— such as animal management, local roads, food safety and statutory planning—most council services are not legally mandated, including some services closely associated with councils, such as libraries, building permits and sporting facilities. Further, over time, the needs and expectations of communities can change. Therefore councils need to have robust processes for service planning and review to ensure all services continue to provide value for money and are in line with community expectations. In doing so, councils should engage with communities to determine how to prioritise resources and balance service provision against other responsibilities such as asset maintenance and capital works.

1.2 Our purpose

Our vision

Greater Shepparton, Greater Future, a thriving economy in the foodbowl of Victoria with excellent lifestyles, innovative agriculture, a diverse community and abundant opportunities.

Our values

Greater Shepparton City Council has a clear strength in the bond and affinity between its Councillors, the community and staff. Staff support the community leadership and governance role of Councillors, and work together to achieve the commitments of the Council Plan. Having all Greater Shepparton City Council staff practise the following organisational values enhance the quality of this partnership:

• **Respect first, always** - We are attentive, listen to others and consider all points of view in our decision making.

• **Take ownership** - We take pride in honouring our promises and exceeding expectations, and are transparent with and accountable for our actions.

• **Courageously lead** - We lead with integrity, and stand by what is in the best interests of the Greater Shepparton community.

• **Working together** - We work collaboratively to create higher quality outcomes that are more efficient, thoughtful, effective and responsive. We cannot accomplish all that we need to do without working together.

• **Continually innovate** - We are open to new ideas and creatively seek solutions that encourage us to do our best for our community.

• **Start the celebration** - As ambassadors for our people and place, we proudly celebrate the strengths and achievements of Council and the Greater Shepparton community.

1.3 Strategic objectives

Council delivers activities and initiatives under 5 major service categories. Each contributes to the achievement of one of the five Strategic Objectives as set out in the Council Plan for the 2017-2021 years. The following table lists the five Strategic Objectives as described in the Council Plan.

Strategic Objective	Description			
Leadership and Governance	Provide strong civic leadership, advocacy and good governance in the operation			
	of Greater Shepparton City Council.			
Social	Develop resilient, inclusive, healthy communities that make Greater Shepparton			
	a safe and harmonious place to live, work, learn and play.			
Economic	Build a thriving, resilient economy where Greater Shepparton is recognised as a			
	competitive place to invest and grow business.			
Built	Provide and support appealing relevant infrastructure that makes Greater			
	Shepparton an attractive, liveable regional city.			
Environment	Enhance and protect the clean, green environment that makes Greater			
	Shepparton the unique place it is.			

2. Services and Service Performance Indicators

This section provides a description of the services and initiatives to be funded in the Budget for the 2019/2020 year and how these will contribute to achieving the strategic objectives outlined in the Council Plan. It also describes several initiatives and service performance outcome indicators for key areas of Council's operations. Council is required by legislation to identify major initiatives, initiatives and service performance outcome indicators in the Budget and report against them in their Annual Report to support transparency and accountability. The relationship between these accountability requirements in the Council Plan, the Budget and the Annual Report is shown below

Council Plan	Bu	dget	Annual Report
Strategic objective	Services	Indicators (outcome)	
Strategic indicators	Initiatives	Major initiatives	Report of operations
Strategic objective	Services	Indicators (outcome)	Service indicators
Strategic indicators	Initiatives	Major initiatives	Governance &
Strategic objective	Services	Indicators (outcome)	management checklist
Strategic indicators	Initiatives	Major initiatives	Performance statement
Strategic objective	Services	Indicators (outcome)	Service indicators (outcome
Strategic indicators	Initiatives	Major initiatives	Financial indicators Sustainable capacity indicat

e) tor

2.1 Strategic Objective 1: Leadership and Governance

Provide strong civic leadership, advocacy and good governance in the operation of Greater Shepparton City Council.

Services

Program	Description of services provided	Actual 2017/18 \$'000	Forecast Actual 2018/19 \$'000	Budget 2019/20 \$'000
Corporate	Provide internal consultation, advice and support to	1,566		
Governance	Councillors, the Chief Executive Officer and all Council	<u>(17)</u>		
Covernance	officers.	1,550		
Corporate Services	Lead and manage Council's Corporate Services	287		
Management	Directorate.	0	_	
Munugement		<u> </u>	· —	—
Councillor	Provide the support mechanisms that enable	363		
Management and	Councillors to operate within the relevant legislation	(72)		
Support	and to provide a framework to enable setting the	291		
Support	strategic direction for Council.			
Customer Service	Support Council's vision through ensuring that our	828	869	887
	citizen's enquiries and issues are acknowledged,	<u>0</u>		
	understood and, where possible, resolved at the first	<u>-</u> 828		
	point of contact.			•••
Financial Services	Maintain accountability for all financial transactions of	2,591	2,648	2,472
	the Council, develop the annual budget and quarterly	(10,334)		-
	budget reviews, implement and monitor internal	(7,743)		
	control procedures, maintain efficient financial	(1)-1-1	(-,,	(-,,
	accounting systems and records, and produce the			
	statutory annual accounts.			
Information and	Maintain, develop and implement Council's hardware	2,714	3,488	3,645
Communications	and software requirements.	<u>(0)</u>	-	, 0
Technology		2,714		3,645
Information	Manage and maintain Council's record management	681		911
Management	processes and systems.	<u>0</u>	<u>(0)</u>	<u>0</u>
Ū.		681		911
Infrastructure	Provide leadership and strategic direction regarding the	329	328	334
Management	provision of infrastructure maintenance and capital	<u>0</u>		
-	works.	329		
Marketing and	Facilitate clear and consistent communication ensuring	1,533	1,585	1,613
Communications	members of the community are fully aware, informed	(60)		
	and engaged in Council activities.	1,473		
People and	Assist the organisation in the effective recruitment,	1,560		
Development	development, management and retention of staff.	(7)		
		1,553		

Program	Description of services provided	Actual 2017/18 \$'000	Forecast Actual 2018/19 \$'000	Budget 2019/20 \$'000
Procurement	Provide advice and assistance to all areas of the	264	424	444
	organisation on procuring and contracting goods and	<u>0</u>	<u>0</u>	<u>0</u>
	services for the Council.	264	424	444
Rates and	Administer all of the statutory rating and valuation	1,023	764	820
Valuations	services for ratepayers in a timely and meaningful	<u>(436)</u>	<u>(585)</u>	<u>(286)</u>
	manner.	587	180	535
Risk Management	Provide a structure and framework to manage	1,537	1,712	1,848
	organisational risk, and manage the internal and	<u>(220)</u>	<u>(245)</u>	<u>(149)</u>
	external audit functions for the organisation.	1,318	1,467	1,699
Sustainable	Oversee the management of the Building, Planning,	429	316	325
Development	Economic Development and Environment departments.	<u>0</u>	<u>0</u>	<u>0</u>
Management		429	316	325

Major Initiatives

- 1) Strategic Service Planning across all areas of the organisation
- 2) Centralised annual valuations

Initiatives

3) Aurion HR & Payroll software business process automation

Service Performance Outcome Indicators

The following indicators outlines how we intend to measure achievement of the Leadership & Governance service objectives.

Service	Indicator	Performance Measure	Computation
Corporate Governance	Satisfaction	Satisfaction with Council decisions (Community satisfaction rating out of 100 with how Council has performed in making decisions in the interests of the community)	Community satisfaction rating out of 100 with how Council has performed in making decisions in the interests of the community.

2.2 Strategic Objective 2: Social

We will improve liveability through social and recreational opportunities, a range of inclusive community services and activities, and valuing our diversity.

Services

Program	Description of services provided	Actual 2017/18 \$'000	Forecast Actual 2018/19 \$'000	Budget 2019/20 \$'000
Active Living	Operations of Aquamoves, seasonal pools, indoor sports	475	720	445
Management and	stadiums, SPC KidsTown and the Connection venues and	<u>(5)</u>	<u>0</u>	<u>0</u>
Coordination	a range of Health Promotion programs and activities such as Activities in the Park.	470	720	445
Commonwealth	Provide assessment and in home support for Greater	3,286	3,317	3,305
Home Support	Shepparton residents over the age of 65 years.	<u>(3,647)</u>	<u>(3,437)</u>	<u>(3,493)</u>
Program		(362)	(120)	(189)
Animal	Supports the community through provision of a number	1,431	1,578	1,703
Management and	of services that support our animal community and its	<u>(617)</u>	<u>(659)</u>	<u>(729)</u>
Local Laws	owners and regulate the municipality through Council's Local Laws.	814	919	974
Arboriculture	Deliver Arboriculture management and maintenance	1,225	1,093	1,178
Services	services for all trees on Council managed properties.	<u>(58)</u>	<u>(81)</u>	<u>(50)</u>
		1,167	1,012	1,128
Building Services	Administration and enforcement of the Building	913	1,106	980
	Regulations under Section 212 of the Building Act.	<u>(587)</u>	<u>(907)</u>	<u>(905)</u>
		327	199	75
Building Works	Undertake the maintenance of Council owned and	2,006	2,334	2,573
	controlled buildings to support service delivery to	<u>(0)</u>	<u>(14)</u>	<u>0</u>
	citizens, to community groups and organisations, and ensure safety of staff and users through full compliance with building code regulations.	2,006	2,320	2,573
Cemeteries	Deliver management and horticulture maintenance	231	235	0
	services for the Pine Lodge and Kialla West cemeteries.	<u>(255)</u>	<u>(231)</u>	<u>0</u>
		(23)	4	0
Civic Presentation	Delivery of cleaning and maintenance services to public	748	512	681
	toilets, the Mall and central business districts in town	<u>0</u>	<u>0</u>	<u>0</u>
	and suburbs. Includes the provision of building,	748	512	681
	playground, lighting and furniture maintenance services			
	to the Parks, Sports and Recreation department.			
Community	Support and maintain the North Shepparton Community	47	49	43
Facilities	Hub and the Youth Club Hall.	<u>(29)</u>	<u>(21)</u>	<u>0</u>
		18	28	43
Community	Appropriately administer the Greater Shepparton City	316	339	351
Management	Council Community Directorate.	<u>0</u>		<u>0</u>
		316	339	351

Program	Description of services provided	Actual 2017/18 \$'000	Forecast Actual 2018/19 \$'000	Budget 2019/20 \$'000
Community	Bring together a number of diverse programs to build	1,557	1,575	1,589
Strengthening	strong sustainable and resilient communities across Greater Shepparton.	<u>(168)</u> 1,389		<u>(8)</u> 1,582
DHHS Under 65	Provide assessment and in home support for Greater	336		0
	Shepparton residents under the age of 65 years with a	<u>(784)</u>		0
	disability.	(448)	(130)	0
Disability and	Promote positive events and programs for Greater	188		99
Positive Ageing	Shepparton's disabled and ageing residents.	<u>(137)</u>	<u>(74)</u>	<u>(3)</u>
Support		50	118	96
Early Childhood	Provide high quality education and care for children	8,286	8,809	8,871
Education	from birth to school entry in specialist/purpose built	<u>(7,351)</u>	<u>(7,778)</u>	<u>(8,096)</u>
	facilities.	935	1,031	775
Emergency	Administer the Municipal Emergency Management Plan,	155	168	176
Management	including community recovery.	<u>(194)</u>	<u>(253)</u>	<u>(120)</u>
		(39)	(85)	56
Environmental	Regulatory functions governed by several Acts and	1,229	1,289	1,361
Health	Regulations and various Health Promotion activities.	<u>(474)</u>	<u>(420)</u>	<u>(458)</u>
		756	869	903
Healthy Community	Provide a range of programs and activities facilitating a	514	463	509
Programs	number of actions of the current Municipal Public	<u>(78)</u>	<u>(83)</u>	<u>(40)</u>
	Health Plan and contributing to the overall health and	436	380	468
	well-being of Greater Shepparton.			
Indoor Sports	Operation and maintenance of the Shepparton Sports	312		352
	Stadium, Tatura Community Activity Centre and the	<u>(274)</u>		<u>(257)</u>
	lease of the Mooroopna Sports Stadium.	38		95
Library	Greater Shepparton City Council is a member of the	1,635		1,738
	Goulburn Valley Regional Library Corporation (GVRLC)	<u>0</u>		<u>0</u>
	which delivers a range of library and other services	1,635	1,685	1,738
	including outreach programs. GVRLC is a separate			
	Corporation and is contracted to provide library services			
	with the boarders of Greater Shepparton, Moira and			
	Strathbogie municipalities.			
Maternal and Child	Deliver the State Government Key Ages and Stages	1,561		1,818
Health	schedule of developmental checks for children from	<u>(788)</u>		<u>(936)</u>
	birth until school entry. Provide support and education	773	683	882
.	to parents in the early years of their children's lives.			
Native Vegetation	Deliver horticulture maintenance to native open space	680		795
	areas, water bodies, wetlands and road side services.	<u>(56)</u>		<u>0</u>
	Incudes provisions of landscaping and irrigation system	624	757	795
	maintenance services.			

Program	Description of services provided	Actual 2017/18 \$'000	Forecast Actual 2018/19 \$'000	Budget 2019/20 \$'000
Neighbourhood	Lead, manage and oversee the successful delivery of all	900	939	944
Management	functions of the Neighbourhoods Department.	<u>(49)</u> 851		
Parks	Deliver horticulture maintenance to parks, public open	4,393		
	spaces, aquatic facilities and childcare centres.	(<u>39)</u> 4,354	<u>(4)</u>	<u>0</u>
Performing Arts and	Encourage participation and enjoyment of the	2,343		
Conventions	Performing Arts in the community both at Riverlinks	<u>(1,350)</u>		
contentions	Venues (Westside PAC and Eastbank PAC) and	<u>(1),5557</u> 993		
	throughout Greater Shepparton and to maximise the usage of the Council owned and operated Centres.		_,	_,
Regional Aquatic	Operation and management of Greater Shepparton's	3,905	4,173	4,060
Centre	regional aquatic centre and gym Aquamoves.	<u>(3,423)</u>		
		482		
Rural Outdoor Pools	Provide seasonal swimming pools at Mooroopna,	340	385	391
	Merrigum and Tatura as well as financial support to the	<u>(66)</u>	(71)	(66)
	committee management Murchison swimming pool.	274		
Senior Citizens	Provide capital and operational support to Greater	21	23	23
Centres	Shepparton's Senior Citizen centres.	<u>(73)</u>	(60)	<u>(57)</u>
		(52)	(37)	(33)
Shepparton Art	Holds a growing collection of exemplary Contemporary	1,214	1,448	1,617
Museum	Australian art and one of Australia's most significant	<u>(349)</u>	<u>(419)</u>	<u>(270)</u>
	ceramic collections along with a painting and works on paper collection.	865	1,029	1,347
Sports Facilities	Deliver horticulture maintenance services to sports	1,107	1,119	1,135
	fields and recreation reserves. This includes specialist	<u>(5)</u>	<u>0</u>	<u>0</u>
	turf management for high profile sports venues and day	1,102	1,119	1,135
	to day maintenance of more than 25 community sports fields.			
Sport, Recreation	Deliver administration, project management and	299	792	1,046
and Open Space	strategic planning support.	<u>(191)</u>	<u>(243)</u>	<u>(279)</u>
Strategic Services		107		
Youth	Work with the agencies currently providing services to	342	394	365
	young people in Greater Shepparton to ensure	<u>(121)</u>	<u>(181)</u>	<u>(127)</u>
	opportunities for education, work and social	221		
	engagement are maximised.			

Major Initiatives

4) Construction of the new Shepparton Art Museum

Initiatives

- 5) Continuation of the Greater Shepparton City Council's Activities in the Park Program
- 6) 2020 National BMX Championships
- 7) Shepparton Major Music event

Service Performance Outcome Indicators

The following indicator outlines how we intend to measure achievement of the Social service objectives.

Service	Indicator	Performance Measure	Computation
Maternal and Child Health	Participation	Participation in MCH key ages and stages visits. (Percentage of children attending the MCH key ages and stages visits).	
Maternal and Child Health	Participation	Participation in MCH key ages and stages visits by Aboriginal children. (Percentage of Aboriginal children attending the MCH key ages and stages visits).	(Number of actual MCH visits for Aboriginal children / Number of expected MCH visits for Aboriginal children) x 100
Libraries	Participation	Active library members. (Percentage of the municipal population that are active library members).	(Number of active library members / municipal population) x 100
Pool Facilities (Regional Aquatic Centre)	Utilisation	Utilisation of pool facilities (The number of visits to pool facilities per head of municipal population).	Number of visits to pool facilities / Municipal population
Animal Management	Health and Safety	Animal management prosecutions (Number of successful animal management prosecutions).	Number of successful animal management prosecutions.
Food Safety (Environmental Health)	Health and Safety	Critical and major non-compliance notifications. (percentage of critical and major non-compliance notifications that are followed up by Council).	(Number of critical non- compliance notifications about a food premises followed up / Number of critical non-compliance notifications and major non- compliance about food premises) x 100

2.3 Strategic Objective 3: Economic

We will promote economic growth through working with existing businesses and industries, encouraging new business development and diversification, attracting and supporting education within our city, and strengthening the agricultural industry.

Services

Program	Description of services provided	Actual 2017/18 \$'000	Forecast Actual 2018/19 \$'000	Budget 2019/20 \$'000
Business and	Identify opportunities to retain, diversify and grow	1,111	1,173	1,214
Industry	existing business and jobs, and to encourage new	<u>(125)</u>	<u>(59)</u>	<u>(49)</u>
Development	investment. Lobby other tiers of government for	986	1,114	1,164
	assistance to provide infrastructure and services			
	commensurate with a growing regional municipality.			
Business Centre	Greater Shepparton City Council promotes the growth	250	308	311
	of Business in our region by providing support with	<u>(262)</u>		
	office accommodation, industrial space, business	(12)	52	(39)
	support, meeting facilities, and phone/fax and training			
	services. Providing these services at competitive rates			
	enables businesses to minimise start-up costs, creating			
	an impetus for entrepreneurialism and growth. The			
	Business Centre rents space on a month to month basis,			
	without requiring tenants to enter into a long-term			
	lease. It is also flexible in its configuration and structure			
	to allow tenants to expand and contract the space they			
	occupy as needed. The environment is professional and			
	allows the tenant's business to be part of a wider			
	community thus gaining support from like-minded			
	enterprises.			
Events	Promote Greater Shepparton as a vibrant destination,	1,813	2,003	2,268
	maximising visitation to the region and increasing the	<u>(431)</u>	<u>(371)</u>	<u>(623)</u>
	length of stay through the development of sustainable	1,383	1,632	1,644
	events, as a leading regional sports events destination			
	and reduce economic leakage by presenting a range of			
	diverse events to engage local audiences.			
Holiday Park	Continue to provide tourist services that suitably meet	529	655	585
	the needs of visitors to the municipality including the	<u>(825)</u>	<u>(750)</u>	<u>(600)</u>
	Victoria Lake Holiday Park.	(296)	(95)	(15)

Program	Description of services provided	Actual 2017/18 \$'000	Forecast Actual 2018/19 \$'000	Budget 2019/20 \$'000
Saleyards	Provide a state-of-the-art selling facility with an	1,108	1,163	907
	emphasis on providing a safe environment for clients,	<u>(1,375)</u>	<u>(1,836)</u>	<u>(1,538)</u>
	agents, staff and stock.	(267)	(673)	(631)
Shepparton Show	A comprehensive marketing program with the objective	599	839	620
Me	of enticing people to come to Shepparton, utilise the	<u>0</u>	<u>0</u>	<u>0</u>
	city's services, attend an event or festival, dine, stay	599	839	620
	overnight and shop at local businesses.			
SPC Ardmona Kids	Greater Shepparton's Regional Adventure Playground	665	617	473
Town	(including the Connection) - provides an important	<u>(345)</u>	<u>(272)</u>	<u>(342)</u>
	facility for local residents to enhance their health and	320	345	131
	wellbeing and is a key contributor to regional tourism.			
Strategic Asset	Facilitate asset management planning through the	1,207	1,205	1,324
Management	provision of accurate, timely and meaningful asset	<u>(113)</u>	<u>(74)</u>	<u>(96)</u>
	information. This enables the effective management of	1,094	1,131	1,228
	infrastructure based on its condition to support the			
	delivery of services to the community.			
Tourism	Promote Greater Shepparton as a vibrant destination	813	908	1,653
	and maximise visitation to the region, and increase	<u>(39)</u>	<u>(39)</u>	<u>(32)</u>
	length of stay through the development of sustainable	774	870	1,621
	attractions and experiences.			

Major Initiatives

8) CBD revitalisation

Initiatives

- 9) Continued implementation of the Greater Shepparton Great Things Happen Here campaign
- 10) Financial contribution to the Museum of Vehicle Evolution (MOVE) Shepparton

Service Performance Outcome Indicators

The following indicator measures achievement of the Economic service objectives. This indicator has been identified by Local Government Victoria as being an optional indicator for 2019/2020.

Service	Indicator	Performance Measure	Computation
Economic	Economic Activity	Change in number of businesses (Percentage	(Number of businesses with
Development		change in the number of businesses with an	an ABN in the municipality at
(Business and		ABN in the municipality).	the end of the financial year
Industry			less they number of
Development)			businesses at the start of the
			financial year / Number of
			businesses with an ABN in
			the municipality at the start
			of the financial year) x 100

2.4 Strategic Objective 4: Built

We will provide and maintain urban and rural infrastructure to support the development and liveability of our communities.

		Forecast			
Program	Description of services provided	Actual 2017/18 \$'000	Actual 2018/19 \$'000	Budget 2019/20 \$'000	
Aerodrome	Provide a service to Shepparton and the regional	80	100	130	
Management	community with the provision of air ambulance	<u>(70)</u>	<u>(107)</u>	<u>(145)</u>	
	transport, charter flights, commercial pilot training,	10	(7)	(15)	
	recreation flying and onsite aeronautical maintenance.				
Development Team	Works closely with developers and others to facilitate	1,105	1,456	1,008	
	land use and development across the municipality	<u>(384)</u>	<u>(490)</u>	<u>(366)</u>	
	through the planning permit process.	721	966	642	
Fleet and Stores	Manage Council's plant and fleet to meet current and	2,463	2,947	2,452	
	future needs in a cost efficient and effective manner. To	<u>(4,322)</u>	<u>(4,482)</u>	<u>(4,303)</u>	
	manage Council's stores, purchasing and material stock.	(1,859)	(1,534)	(1,851)	
Investigation Design	Town Planning investigate and design Council's capital	863	1,013	1,152	
	budget program.	<u>0</u>	<u>(0)</u>	<u>(0)</u>	
		863	1,013	1,152	
Parking	Carry out regulatory functions governed by several Acts	1,673	1,395	1,599	
Enforcement	and regulations and other activities including parking	<u>(2,655)</u>	<u>(2,349)</u>	<u>(2,553)</u>	
	enforcement, collection of money from parking meters	(983)	(954)	(954)	
	and ticket machines, and school crossing supervisions at				
	23 locations.				
Planning	Provide statutory planning services, development	2,971	3,218	2,714	
	facilitation and administration and enforcement of the	<u>(1,230)</u>	<u>(1,328)</u>	<u>(958)</u>	
	planning scheme including the assessment and approval	1,742	1,889	1,756	
	of development applications.				
Projects	Provide a consolidated unit across the Projects	264	355	319	
Administration	department.	<u>0</u>	<u>0</u>	<u>0</u>	
		264	355	319	
Project	Coordinate the timely delivery of Council's capital	359	1,186	66	
Management Office	budget program.	<u>(3,065)</u>	<u>(3,155)</u>	<u>(1,605)</u>	
		(2,706)	(1,970)	(1,539)	
Works and Waste	Provide management and administrative support to the	8,204	8,238	8,668	
Administration	Department in its endeavours to deliver quality services	<u>(59)</u>	<u>(61)</u>	<u>(54)</u>	
	to citizens, and pick up some miscellaneous but	8,144		8,614	
	essential services, where there is no logical fit within				
	other programs.				

Major Initiatives

11) Maude Street Upgrade

Initiatives

- 12) Princess Park master plan implementation lighting upgrade
- 13) Vibert Reserve master plan implementation extension and refurbishment works

Service Performance Outcome Indicators

The following indicators outlines how we intend to measure achievement of the Built service objectives.

Service	Indicator	Performance Measure	Computation
Statutory Planning	Decision making	Council planning decisions upheld at VCAT	(Number of VCAT decisions
		(Percentage of planning application decisions	that upheld Council's
		subject to review by VCAT and that were	decision in relation to a
		upheld in favour of the Council).	planning application /
			Number of decisions in
			relation to planning
			applications subject to
			review by VCAT) x 100.
Roads	Satisfaction	Satisfaction with sealed local roads	Community satisfaction
		(Community satisfaction rating out of 100 with	rating out of 100 with how
		how Council has performed on the condition	Council has performed on the
		of sealed local roads).	condition of sealed local
			roads.

2.5 Strategic Objective 5: Environment

We will continue to value our heritage, open spaces and natural environments, maintaining and enhancing them, and enabling greater access for people to connect with our environment.

Services

Program	Description of services provided	Actual 2017/18 \$'000		Budget 2019/20 \$'000
Environmental	Facilitate sustainable environment growth and	1,234	1,289	1,310
Management	development within Greater Shepparton.	<u>(280)</u>	<u>(360)</u>	<u>(207)</u>
		954	929	1,103
Waste and Resource	Manage Council's waste services and facilities including	10,081	11,397	12,408
Recovery	landfills, transfer stations, kerbside services and litter	<u>(4,669)</u>	<u>(5,514)</u>	<u>(5,518)</u>
	bins.	5,412	5,884	6,890

Major Initiatives

14) Continuing the 'One Tree Per Child' program

Initiatives

- 15) Installation of roof top solar panels on Council buildings
- 16) Shepparton Statement Youth Climate Change initiative

Service Performance Outcome Indicators

The following indicator outlines how we intend to measure achievement of the Environment service objectives.

Service	Indicator	Performance Measure	Computation
Waste Collection (Waste and Resource Recovery)	Waste Diversion	Kerbside collection waste diverted from landfill. (Percentage of garbage, recyclables and green organics collected from kerbside bins that are diverted from landfill).	(Weight of recyclables and green organics collected from kerbside bins / Weight of garbage, recyclables and green organics collected from kerbside bins) x 100

2.6 Reconciliation with budgeted operating result

	Net Cost	Expenditure	(Revenue)
	\$'000	\$'000	\$'000
Leadership and Governance	11,279	17,464	(6,186)
Social	24,192	45,145	(20,953)
Economic	5,725	9,354	(3,630)
Built	8,123	18,107	(9 <i>,</i> 985)
Environment	7,993	13,718	(5,725)
Total services and initiatives	57,311	103,789	(46,478)
Expenses added in:			
Depreciation	28,505		
Deficit before funding sources	85,816		
Funding sources added in:			
Rates and charges revenue	(70,479)		
Waste charge revenue	(10,157)		
Total funding sources	(80,636)		
Operating (surplus)/deficit for the year	5,179		
Less			
Capital grants	(20,707)		
Capital contributions	(3,541)		
Capital contributions - Non-Monetary	(6,412)		
Net gain/(loss) on disposal of property, infrastructure, plant and equipment	155		
(Surplus)/Deficit funds for the year	(25,326)		

3. Financial Statements

This section presents information in regard to the Financial Statements and Statement of Human Resources. The budget information for the year 2019/2020 has been supplemented with projections to 2022/2023 extracted from the Strategic Resource Plan.

This section includes the following financial statements prepared in accordance with the Local Government Act 1989 and the Local Government Planning and Reporting regulations 2014.

Comprehensive Income Statement Balance Sheet Statement of Changes in Equity Statement of Cash Flows Statement of Capital Works Statement of Human Resources

Pending Accounting Standards

The 2019/2020 budget has been prepared based on the accounting standards applicable at the date of preparation. This means that pending accounting standards that will be in effect from the 2019/2020 financial year have not been considered in the development of the budget.

Standards that are likely to impact on the 2019/2020 financial statements, not considered in the preparation of the budget include:

AASB 16 Leases

• AASB 15 Revenue from Contracts with Customers, and

• AASB 1058 Income of Not for Profit Entities.

While it is not possible to determine the precise impact of these standards at this time, the broad impact on Council is estimated to be as follows:

• AASB 16 Leases – Introduces a single lessee accounting model whereby the Council will be required to recognise a right of use asset and associated liability for leases longer than 12 months, except those considered to be of low value.

• AASB 15 Revenue from Contracts with Customers and AASB 1058 Income of Not for Profit Entities – Change the way that Councils recognise income and also address matters such as grant funding, contribution of assets and volunteer services. A key change is replacement for some transactions of the criteria of control as a determinant of the timing of income recognition, with the criteria of satisfying performance obligations in an enforceable agreement. These new standards have the potential to impact the timing of how the Council recognises income.

Comprehensive Income Statement

		Forecast		Strate	gic Resource Pl	an
		Actual	Budget		Projections	
		2018/19	2019/20	2020/21	2021/22	2022/23
	NOTES	\$'000	\$'000	\$'000	\$'000	\$'000
Income						
Rates and charges	4.1.2	77,469	80,636	83,055	85,547	88,113
Statutory fees and fines	4.1.3	2,889	3,200	3,264	3,330	3,396
User fees	4.1.4	18,893	18,469	19,023	19,594	20,181
Grants - operating	4.1.5	24,808	17,388	24,118	24,359	24,603
Grants - capital	4.1.5	9,152	20,707	6,600	15,600	15,600
Contributions - monetary	4.1.6	3,281	4,591	1,000	1,000	1,000
Contributions - non-monetary	4.1.6	13,031	6,412	2,000	2,000	2,000
Net gain/(loss) on disposal of						
property, infrastructure, plant and		(150)	(155)	(147)	(165)	(182)
equipment						
Fair value adjustments for investment						
property		0	0	0	0	0
Share of net profits/(losses) of				_	_	_
associates and joint ventures		0	0	0	0	0
Other income	4.1.7	2,642	2,069	2,112	2,156	2,201
Total income	-	152,014	153,317	141,025	153,421	156,912
	-			•	•	
Expenses						
Employee costs	4.1.8	49,337	50,498	51,508	53,053	54,645
Materials and consumables	4.1.9	48,775	47,020	45,733	45,733	45,733
Depreciation and amortisation	4.1.10	26,102	28,505	29,075	29,657	30,250
Bad and doubtful debts		171	216	284	267	292
Borrowing costs	4.1.11	1,002	995	925	947	851
Other expense		699	757	772	788	803
Total expenses	-	126,086	127,991	128,297	130,445	132,574
	-					
Surplus/(deficit) for the year	-	25,928	25,326	12,728	22,976	24,339
Other comprehensive income						
Items that will not be reclassified to						
surplus or deficit in future periods:						
Net asset revaluation increment		0	0	11,146	0	0
/(decrement)		U	U	11,140	0	0
Share of other comprehensive						
income of associates and joint		0	0	0	0	0
ventures						
Items that may be reclassified to						
surplus or deficit in future periods		0	0	0	0	0
	-					
Total comprehensive result	_	25,928	25,326	23,874	22,976	24,339

Balance Sheet

		Forecast		Strate	gic Resource P	lan
		Actual	Budget		Projections	
		2018/19	2019/20	2020/21	2021/22	2022/23
	NOTES	\$'000	\$'000	\$'000	\$'000	\$'000
Assets						
Current assets						
Cash and cash equivalents		36,799	6,670	6,303	9,178	11,444
Trade and other receivables		8,976	11,776	11,093	12,129	12,392
Other financial assets		13,600	10,880	3,264	6,528	13,056
Inventories		120	120	120	120	120
Non-current assets classified as held for	sale	248	248	248	248	248
Other assets		1,375	1,375	1,375	1,375	1,375
Total current assets	4.2.3	61,118	31,069	22,403	29,578	38,635
Non-current assets						
Investments in associates and joint vent	ures	1,457	1,457	1,457	1,457	1,457
Property, infrastructure, plant &		1,065,933	1,116,961	1,151,049	1,165,303	1,178,945
equipment		1,000,000	1,110,501	1,131,043	1,105,505	1,170,545
Intangible assets		0	0	0	0	0
Total non-current assets		1,067,391	1,118,418	1,152,506	1,166,760	1,180,402
Total assets	4.2.1	1,128,509	1,149,487	1,174,909	1,196,338	1,219,037
Liabilities						
Current liabilities						
Trade and other payables		11,041	8,055	8,056	8,184	8,316
Trust funds and deposits		2,836	2,836	2,836	2,836	2,836
Provisions		9,221	9,221	9,221	9,221	9,221
Interest-bearing loans and borrowings	4.2.5	1,362	1,441	1,675	1,772	1,875
Total current liabilities	4.2.3	24,460	21,553	21,788	22,013	22,248
Non-current liabilities						
Provisions		7,108	7,108	7,108	7,108	7,108
Interest-bearing loans and borrowings	4.2.5	15,706	14,266	15,578	13,806	11,931
Total non-current liabilities		22,814	21,374	22,686	20,914	19,039
Total liabilities	4.2.2	47,274	42,927	44,474	42,927	41,287
Net assets		1,081,234	1,106,560	1,130,435	1,153,411	1,177,749
Equity						
Accumulated surplus		418,348	443,674	456,402	479,378	503,717
Reserves		662,886	662,886	674,032	674,032	674,032
Total equity	4.2.4	1,081,234	1,106,560	1,130,435	1,153,411	1,177,749

Statement of Changes in Equity

NOTES	<i>ہ</i> Total \$'000	Accumulated Surplus \$'000	Revaluation Reserve \$'000	Other Reserves \$'000
2019 Balance at beginning of the financial year	1 055 200	392,420	662,886	0
Surplus/(deficit) for the year	1,055,306 25,928	25,928	002,880	0
Net asset revaluation increment/(decrement)	23,520	0	0	0
Transfer to other reserves	0	0	0	0
Transfer from other reserves	0	0	0	0
Balance at end of the financial year	1,081,234	418,348	662,886	0
2020				
Balance at beginning of the financial year	1,081,234	418,348	662,886	0
Surplus/(deficit) for the year	25,326	25,326	0	0
Net asset revaluation increment/(decrement)	0	0	0	0
Transfer to other reserves	0	0	0	0
Transfer from other reserves	0	0	0	0
Balance at end of the financial year	1,106,561	443,674	662,886	0
2021 Balance at beginning of the financial year Surplus/(deficit) for the year Net asset revaluation increment/(decrement) Transfer to other reserves Transfer from other reserves Balance at end of the financial year 2022 Balance at beginning of the financial year Surplus/(deficit) for the year Net asset revaluation increment/(decrement) Transfer to other reserves Transfer from other reserves Balance at end of the financial year	1,106,561 12,728 11,146 0 0 1,130,435 1,130,435 22,976 0 0 0 0 0 1,153,411	443,674 12,728 0 0 0 4 56,402 22,976 0 0 0 0 4 79,378	662,886 0 11,146 0 0 674,032 674,032 0 0 0 0 0 0 0	0 0 0 0 0 0 0 0 0 0 0 0 0 0
balance at the of the infancial year	1,133,411	475,578	074,032	<u> </u>
2023 Balance at beginning of the financial year Surplus/(deficit) for the year Net asset revaluation increment/(decrement) Transfer to other reserves Transfer from other reserves Balance at end of the financial year	1,153,411 24,339 0 0 0 1,177,749	479,378 24,339 0 0 0 503,717	674,032 0 0 0 0 674,032	0 0 0 0 0 0

Statement of Cash Flows

		Forecast		Strat	egic Resource P	lan
		Actual	Budget		Projections	
		2018/19	2019/20	2020/21	2021/22	2022/23
	NOTES	\$'000	\$'000	\$'000	\$'000	\$'000
		Inflows	Inflows	Inflows	Inflows	Inflows
		(Outflows)	(Outflows)	(Outflows)	(Outflows)	(Outflows)
Cash flows from operating activities						
Rates and charges		77,469	78,973	83,295	84,807	87,796
Statutory fees and fines		2,889	3,134	3,274	3,301	3,384
User fees		18,893	18,088	19,078	19,424	20,109
Grants - operating		24,808	17,029	24,188	24,149	24,514
Grants - capital		9,152	20,280	6,619	15,465	15,544
Contributions - monetary		3,281	4,591	1,000	1,000	1,000
Interest received		1,200	750	758	765	773
Other receipts		1,442	1,198	1,362	1,370	1,420
Employee costs		(49,337)	(52,032)	(51,508)	(52,985)	(54,573)
Materials and services		(48,946)	(47,122)	(45,733)	(45,674)	(45,673)
Other payments		(699)	(2,106)	(772)	(787)	(802)
Net cash provided by/(used in) operating activities	4.3.1	40,151	42,783	41,561	50,837	53,491
Cash flows from investing activities						
Payments for property, infrastructure, plant and equipment		(43,082)	(73,677)	(50,590)	(42,500)	(42,500)
Proceeds from sale of property, infrastructure, plant and equipment		390	401	425	425	425
Proceeds from investments		17,900	2,720	7,616	(3,264)	(6,528)
Net cash provided by/ (used in)	4.3.2	(24,792)	(70,556)	(42,549)	(45,339)	(48,603)
investing activities		(24,792)	(70,550)	(42,549)	(45,559)	(48,005)
Cash flows from financing activities						
Finance costs		(1,002)	(995)	(925)	(947)	(851)
Proceeds from borrowings		0	0	3,000	0	0
Repayment of borrowings		(1,367)	(1,361)	(1,453)	(1,675)	(1,772)
Net cash provided by/(used in) financing activities	4.3.3	(2,369)	(2,356)	621	(2,623)	(2,623)
Net increase/(decrease) in cash & cash equivalents		12,989	(30,129)	(366)	2,875	2,265
Cash and cash equivalents at the beginning of the financial year		23,810	36,799	6,670	6,303	9,178
Cash and cash equivalents at the end of the financial year	4.3.4	36,799	6,670	6,303	9,178	11,444

Statement of Capital Works

		Forecast Strategic Resource Plan				an
		Actual	Budget		Projections	
		2018/19	2019/20	2020/21	2021/22	2022/23
	NOTES	\$'000	\$'000	\$'000	\$'000	\$'000
Property						
Land		463	0	751	0	804
Land improvements		880	406	0	0	0
Buildings	_	7,579	30,802	14,604	9,689	5,617
Total property		8,922	31,207	15,355	9,689	6,421
Plant and equipment						
Plant, machinery and equipment		2,946	2,311	1,143	1,110	1,452
Fixtures, fittings and furniture		348	406	194	72	68
Computers and telecommunications		1,337	2,208	104	0	0
Total plant and equipment	-	4,632	4,925	1,441	1,182	1,520
Infrastructure						
Roads		12,851	21,105	13,007	9,258	11,259
Bridges		660	1,062	167	171	162
Footpaths and cycleways		902	3,142	4,022	482	771
Drainage		338	3,213	2,384	1,184	799
Recreational, leisure and community facilities		2,063	4,806	6,660	17,934	14,860
		9,616	500	2,752	43	1 1 0 0
Waste management				-	45 851	4,182 912
Parks, open space and streetscapes Aerodromes		1,721 33	1,362 369	3,014 0	0	912
Off street car parks		65	415	0	0	0
Other infrastructure		280	413	788	706	614
Total infrastructure	-	28,529	36,444	32,794	30,629	33,559
Project management office	-	1,000	1,100	1,000	1,000	1,000
Total capital works expenditure	4.5	43,082	73,676	50,590	42,500	42,500
	=	40,002	13,010		42,500	42,500
Represented by:						
New asset expenditure		9,028	33,663	21,913	4,981	4,926
Asset renewal expenditure		27,330	19,697	14,794	12,080	18,298
Asset upgrade expenditure		5,254	13,514	12,921	22,151	19,001
Asset expansion expenditure	_	1,470	6,801	962	3,288	275
Total capital works expenditure	4.5	43,082	73,676	50,590	42,500	42,500
Funding sources represented by:						
Grants		9,152	20,707	6,619	15,465	15,544
Contributions		1,558	3,541	1,000	1,000	1,000
Council cash		32,372	49,427	39,971	26,035	25,956
Borrowings		0	0	3,000	20,000	23,550
Total capital works funding	4.5	43,082	73,676	50,590	42,500	42,500

Statement of Human Resources

For the four years ending 30 June 2023

		Forecast Actual	Budget	Strateg	an	
	NOTES	2018/19 \$'000	2019/20 \$'000	2020/21 \$'000	Projections 2021/22 \$'000	2022/23 \$'000
Staff expenditure						
Employee costs - operating		49,337	50,498	51,508	53,053	54,645
Employee costs - capital		1629	1,497	1,545	1,592	1,639
Total staff expenditure	=	50,966	51,994	53,053	54,645	56,284
Staff numbers		FTE	FTE	FTE	FTE	FTE
Employees		583.9	574.1	577.0	579.9	582.8
Total staff numbers	_	583.9	574.1	577.0	579.9	582.8

The 2018/2019 staff numbers reflect the 2018/2019 Adopted Budget. The 2019/2020 budget was prepared on the assumption that Council has full complement of staff to the approved FTE levels. To allow for natural staff turnover, total salary and related expenses were decreased by 2 per cent across the Council to recognise the possible savings from staff vacancies during the year.

A summary of human resources expenditure categorised according to the organisational structure of Council is included below:

		Permanent		
	2019/20	Full Time	Part Time	
Department	\$'000	\$'000	\$'000	
Community	15,549	7,669	7,880	
Corporate Services	10,203	8,963	1,240	
Infrastructure	13,778	13,606	172	
Sustainable Development	6,598	5,455	1,143	
Total permanent staff expenditure	46,129	35,693	10,435	
Casuals, temporary and other expenditure	4,369			
Capitalised labour costs	1,497			
Total expenditure	51,994			

A summary of the number of full time equivalent (FTE) Council staff in relation to the above expenditure is included below:

		Permanent		
	2019/20	Full Time	Part Time	
Department	FTE	FTE	FTE	
Community	180.5	83.0	97.5	
Corporate Services	105.7	91.0	14.7	
Infrastructure	164.2	162.0	2.2	
Sustainable Development	66.5	54.0	12.5	
Total	516.9	390.0	126.9	
Casuals, temporary and other expenditure	42.4			
Capitalised labour costs	14.8			
Total staff	574.1			

4. Notes to the Financial Statements

This section presents detailed information on material components of the financial statements. Council needs to assess which components are material, considering the dollar amounts and nature of these components.

4.1 Comprehensive Income Statement

	Forecast Actual 2018/19 \$'000	Budget 2019/2020 \$'000	Variance (Fav)/Unfav \$'000	Variance (Fav)/Unfav %
Total income	152,014	153,317	(1,303)	(1%)
Total expense	(126,086)	(127,991)	1,905	2%
Surplus (deficit) for the year	25,928	25,326	602	2%
Grants - Capital	(9,152)	(20,707)	11,555	126%
Contributions - Capital	(1,558)	(3,541)	1,983	127%
Capital contributions - Non-Monetary	(13,031)	(6,412)	(6,619)	(51%)
Net gain/(loss) on disposal of property, infrastructure, plant and equipment	150	155	(5)	(4%)
Operating surplus (deficit)	2,337	(5,179)	7,516	322%

4.1.1 Adjusted underlying deficit - Greater Shepparton calculation (\$7.52 million decrease)

The adjusted underlying result is the net surplus or deficit for the year adjusted for capital grants, capital contributions, nonmonetary asset contributions, and the net gain/loss on disposal of assets. It is a measure of financial sustainability and Council's ability to achieve its service delivery objectives as it is not impacted by capital income items which can often mask the operating result. The adjusted underlying result for the 2019/2020 year is a deficit of \$5.18 million which is a decrease of \$7.52 million from the 2018/2019 year.

This has been impacted by the early receipt of 50% of the 2019/2020 Federal Financial Assistance Grant of \$6.49m in June 2019.

4.1.2 Rates and Charges (\$3.17 million increase)

Rates and charges are required by the Act and the Regulations to be disclosed in Council's annual budget.

In developing the Strategic Resource Plan, rates and charges were identified as an important source of revenue. Planning for future rate increases has therefore been an important component of the Strategic Resource Planning process. The Fair Go Rates System (FGRS) sets out the maximum amount councils may increase rates in a year. For 2019/2020 the FGRS cap has been set at 2.5%. The cap applies to both general rates and municipal charges and is calculated on the basis of council's average rates and charges.

The level of required rates and charges has been considered in this context, with reference to Council's other sources of income and the planned expenditure on services and works to be undertaken for the community.

To achieve these objectives while maintaining service levels and a strong capital expenditure program, the average general rate and the municipal charge will increase by 2.5% in line with the rate cap.

This will raise total rates and charges for 2019/2020 of \$79.67 million, excluding supplementary rates and interest.

4.1.2(a) The reconciliation of the total rates and charges to the Comprehensive Income Statement is as follows:

	2018/19 \$'000	2019/20 \$'000		Variance %
General rates*	(60,840)	(63,625)	(2,785)	(4.58%)
Municipal charge*	(5,908)	(5,990)	(82)	(1.39%)
Waste management charge	(9,760)	(10,058)	(298)	(3.05%)
Supplementary rates and rate adjustments	(781)	(784)	(3)	(0.38%)
Interest on rates and charges	(180)	(180)	0	0.00%
Total rates and charges	(77,469)	(80,636)	(3,167)	(4.09%)

*These items are subject to the rate cap established under the FGRS

4.1.2(b) The rate in the dollar to be levied as general rates under section 158 of the Act for each type or class of land compared with the previous financial year

Type or class of land	2018/19 cents/\$CIV	2019/20 cents/\$CIV	Variance %
General Land	0.00515660	0.00507319	(1.62%)
Farm Land	0.00464094	0.00456587	(1.62%)
Commercial/Industrial Land	0.01057103	0.01040004	(1.62%)
Cultural and Recreational Land	0.00376432	0.00370343	(1.62%)

4.1.2(c) The estimated total amount to be raised by general rates in relation to each type or class of land, and the estimated total amount to be raised by general rates, compared with the previous financial year

Type or class of land	2018/19	2019/20	Variance	Variance
Type of class of land	\$^	\$	\$	%
General Land	36,353,962	36,917,193	563,231	1.55%
Farm Land	7,637,627	7,669,685	32,058	0.42%
Commercial/Industrial Land	17,915,221	18,984,139	1,068,918	5.97%
Cultural and Recreational Land	53,058	53,622	564	1.06%
Total amount to be raised by general rates	61,959,868	63,624,639	1,664,771	2.69%

^It should be noted that the rates and charges for 2018/2019 have been adjusted for supplementary rates received during the 2018/2019 financial year on a full year rate or annualised basis. Whilst properties subjected to supplementary rates have received pro-rata rate accounts, the above rate figures are based on the income that would have been received if the accounts were for a full twelve month period.

4.1.2(d) The number of assessments in relation to each type or class of land, and the total number of assessments, compared with the previous financial year

Type or class of land	2018/19	2019/20	Variance	Variance
Type of class of failu	Number	Number	Number	%
General Land	25,387	25,870	483	1.90%
Farm Land	2,925	2,925	0	0.00%
Commercial/Industrial Land	2,474	2,478	4	0.16%
Cultural and Recreational Land	7	7	0	0.00%
Total number of assessments	30,793	31,280	487	1.58%

4.1.2(e) The basis of valuation to be used is the Capital Improved Value (CIV)

4.1.2(f) The estimated total value of each type or class of land, and the estimated total value of land, compared with the previous financial year

Type or class of land	2018/19	2019/20	Variance	Variance
Type of class of faild	\$	\$	\$	%
General Land	6,887,731,800	7,276,919,000	389,187,200	5.65%
Farm Land	1,645,751,000	1,679,786,000	34,035,000	2.07%
Commercial/Industrial Land	1,675,147,000	1,825,391,000	150,244,000	8.97%
Cultural and Recreational Land	14,095,000	14,479,000	384,000	2.72%
Total value of land	10,222,724,800	10,796,575,000	573,850,200	5.61%

Independent valuations as at 1 January 2019 will be used for the 2019/2020 rating year.

4.1.2(g) The municipal charge under Section 159 of the Act compared with the previous financial year

Type of Charge	Per Rateable Property 2018/19	Per Rateable Property 2019/20	Variance	Variance
	\$	\$	\$	%
Municipal	195	195	0	0.00%

4.1.2(h) The estimated total amount to be raised by municipal charges compared with the previous financial year

Type of Charge	2018/19	2019/20	Variance	Variance
rype of charge	\$	\$	\$	%
Municipal	5,989,620	5,989,620	0	0.00%

4.1.2(i) The rate or unit amount to be levied for each type of service rate or charge under Section 162 of the Act compared with the previous financial year

Type of Charge	Per Rateable Property 2018/19 \$	Per Rateable Property 2019/20 \$	Variance \$	Variance %
80L Waste / Recyclables Service Charge	183	186	3	1.64%
120L Waste / Recyclables Service Charge	244	249	5	2.05%
240L Waste / Recyclables Service Charge	409	417	8	1.96%
120L or 240L Green Organic Waste Service Charge	83	84	1	1.20%
120L or 240L Recyclables Only Service Charge	83	84	1	1.20%
Total	1,002	1,020	18	1.80%

4.1.2(j) The estimated total amount to be raised by each type of service rate or charge, and the estimated total amount to be raised by service rates and charges, compared with the previous financial year

Type of Charge	2018/19	2019/20	Variance	Variance
	\$	\$	\$	%
80L Waste / Recyclables Service Charge	1,972,795	2,005,136	32,341	1.64%
120L Waste / Recyclables Service Charge	2,048,600	2,090,579	41,979	2.05%
240L Waste / Recyclables Service Charge	3,914,130	3,990,690	76,560	1.96%
120L or 240L Green Organic Waste Service Charge	1,912,444	1,935,486	23,042	1.20%
120L or 240L Recyclables Only Service Charge	35,516	35,944	428	1.21%
Total	9,883,485	10,057,835	174,350	1.76%

4.1.2(k) The estimated total amount to be raised by all rates and charges compared with the previous financial year

	2018/19	2019/20	Variance	Variance
	\$	\$	\$	%
General rates	61,959,868	63,624,639	1,664,771	2.69%
Municipal charge	5,989,620	5,989,620	0	0.00%
Sub Total General Rates	67,949,488	69,614,259	1,664,771	2.45%
Kerbside collection and recycling	9,883,485	10,057,835	174,350	1.76%
Sub Total Rates and charges	77,832,973	79,672,094	1,839,121	2.36%
Supplementary Rates (estimated)		783,935	783,935	100.00%
Interest	180,000	180,000	0	0.00%
Rates and charges	77,832,973	80,636,029	2,803,056	3.60%

^It should be noted that the rates and charges for 2018/2019 have been adjusted for supplementary rates received during the 2018/2019 financial year on a full year rate or annualised basis. Whilst properties subjected to supplementary rates have received pro-rata rate accounts, the above rate figures are based on the income that would have been received if the accounts were for a full twelve month period.

4.1.2(I) Fair Go Rates System Compliance

Greater Shepparton City Council is fully compliant with the State Government's Fair Go Rates System.

	2018/19		2019/20
Total Rates	\$ 65,339,702	\$67	,949,488
Number of rateable properties	30,793		31,280
Base Average Rates	\$ 2,207	\$	2,226
Maximum Rate Increase (set by the State Government)	2.25%		2.50%
Capped Average Rate	\$ 2,262	\$	2,281
Maximum General Rates and Municipal Charges Revenue	\$ 2,262	\$	2,281
Budgeted General Rates and Municipal Charges Revenue	\$ 2,262	\$	2,281

4.1.2(m) Any significant changes that may affect the estimated amounts to be raised by rates and charges

There are no known significant changes which may affect the estimated amounts to be raised by rates and charges. However, the total amount to be raised by rates and charges may be affected by:

- The making of supplementary valuations (2019/20: estimated \$783,935 and 2018/19: estimated \$781,000)
- The variation of returned levels of value (e.g. valuation appeals)
- · Changes of use of land such that rateable land becomes non-rateable land and vice versa
- · Changes of use of land such that residential land becomes business land and vice versa.

4.1.2(n) Differential rates

Refer to Appendix B for differential rates definitions

Rates to be levied

A general rate of 0.507319% (0.00507319 cents in the dollar of CIV) for all rateable General Land

A general rate of 0.456587% (0.00456587 cents in the dollar of CIV) for all rateable Farm Land

A general rate of 1.040004% (0.01040004 cents in the dollar of CIV) for all rateable Commercial/Industrial Land

A general rate of 0.370343% (0.00370343 cents in the dollar of CIV) for all rateable Cultural and Recreational Land

4.1.3 Statutory fees and fines (\$0.31 million increase)

	Forecast Actual 2018/19 \$'000	Budget 2019/20 \$'000	Variance (Fav)/Unfav \$'000	Variance (Fav)/Unfav %
Infringements and costs	1,012	1,234	(222)	(22%)
Permits	1,236	1,369	(134)	(11%)
Other	3	7	(3)	(91%)
Town planning fees	570	525	45	8%
Land Information Certificates	67	65	2	3%
Total statutory fees and fines	2,889	3,200	(311)	(11%)

Statutory fees and fines relate mainly to fees and fines levied in accordance with legislation and include animal registrations, *Public Health and Wellbeing Act 2008* registrations and parking fines. Increases in statutory fees are made in accordance with legislative requirements.

Statutory fees are projected to increase by 10.8 per cent or \$0.31 million compared to 2018/2019.

The increase in Infringements and Costs relates to an increase in parking infringements; the increase in Permits relates to the increase in fees and charges in Environmental Health as well as an increase in Planning and Building permit income; and the decrease in Town Planning Fees is related to planning permits.

A detailed listing of statutory fees is included in Appendix A.

4.1.4 User fees (\$0.42 million decrease)

	Forecast			
	Actual	Budget	Variance	Variance
	2018/19	2019/20	(Fav)/Unfav	(Fav)/Unfav
	\$'000	\$'000	\$'000	%
Children's services	1,831	2,202	(371)	(20%)
Arts and culture	121	296	(176)	(145%)
Waste management	5,299	5,409	(110)	(2%)
Aquatic facilities	3,328	3,348	(19)	(1%)
Other	1,586	1,257	328	21%
Financial services	350	117	233	67%
Saleyards	1,697	1,492	204	12%
Aged and disability services	718	599	119	17%
Tourism	997	883	114	11%
Recreational facilities	1,040	964	76	7%
Merchandise sales	155	140	15	10%
Development facilities	553	545	8	1%
Environmental health	19	18	0	2%
Parking	1,199	1,199	0	0%
Total user fees	18,893	18,469	423	2%

User Fees relate mainly to the recovery of service delivery costs through the charging of fees to users of Council's services. These include the use of leisure, entertainment and other community facilities and the provision of community services such as family day care and home help services. In setting the budget, the key principle for determining the level of user charges has been to ensure market comparability and benchmarking against like businesses.

User Fees are projected to decrease by 2.2 per cent or \$0.42 million compared to 2018/2019.

The increase in Children Services relates to an increase in full fee paying families at early childhood education centres; the increase in Arts and Culture relates to an increase in utilisation of Eastbank and Westside performing arts centres based on the 2019/2020 performance program; and the increase in Waste Management is due to an increase in fees and charges for the three resource recovery centres. The decrease in Other relates to Greater Shepparton City Council no longer providing services to the Pine Lodge Cemetery and Kialla West Cemetery trusts from 2019/2020 onwards.

A detailed listing of fees and charges in included in Appendix A.

4.1.5 Grants (\$4.13 million increase)

Actual Dudget Valiance Valiance Valiance Valiance 2013/19 2019/20 \$'000 <th></th> <th>Forecast</th> <th>Dudget</th> <th>Variance</th> <th>Verience</th>		Forecast	Dudget	Variance	Verience
\$'000 \$'000 <th< th=""><th></th><th>Actual</th><th>Budget</th><th>Variance</th><th>Variance</th></th<>		Actual	Budget	Variance	Variance
Grants were received in respect of the following: Summary of grants 19,652 28,231 (8,579) (44%) State funded grants 19,652 28,231 (8,579) (44%) State funded grants 14,171 9,831 4,341 31% Total grants received 33,824 38,062 (4,238) (13%) (a) Operating Grants Grants - Recurrent - Commonwealth Government Federal Financial Assistance Grants - Roads 3,155 1,605 1,550 49% Federal Financial Assistance Grants - Roads 3,155 1,605 1,550 49% Commonwealth Home Support Program 2,240 2,240 0 0% Environmental Health 7 7 (0) (28) Neighbourhood Management 24 24 0 0% Senior Citzens Centres 9 0 9 100% Business Centre 0 33 (33) (10%) Ditability & Positive Ageing Support 72 3 70 96% Early Childhood Education					(Fav)/Untav
Summary of grants 19,652 28,231 (8,579) (44%) Commonwealth funded grants 14,171 9,831 4,343 31% Total grants received 33,824 38,062 (4,238) [13%] (a) Operating Grants Recurrent - Commonwealth Government Federal Financial Assistance Grants - General 9,606 4,866 4,719 49% Federal Financial Assistance Grants - Roads 3,155 1,605 1,550 49% Commonwealth Home Support Program 2,240 0 0% 200 28 0 0% 200% 28 0 0% 200% 28 0 0% 200% 28 0 0% 200% 28 0 0% 200% 28 0 0% 200% 28 28 0 0% 200% 28	Grants were received in respect of the following:	\$ 000	\$ 000	Ş 000	70
Commonwealth funded grants 19,652 28,231 (8,579) (44%) State funded grants 14,171 9,831 4,341 31% Total grants received 33,824 38,062 (4,238) (135) a) Operating Grants Edvariancial Assistance Grants - General 9,606 4,886 4,719 49% Federal Financial Assistance Grants - Roads 3,155 1,605 1,550 49% Commonwealth Home Support Program 2,240 2,346 (6) (0%) Environmental Health 7 7 (0) (2%) Neighbourhood Management 24 24 0 0% Senior Citizens Centres 9 0 9 100% Recurrent - State Government Business Centre 0 33 (10%) Disability & Positive Ageing Support 72 3 70 666 Environmental Health 64 70 (6) (10%) Disability & Positive Ageing Support 72 3 360 (10%) Env					
State funded grants 14,171 9,831 4,341 31% Total grants received 33,824 38,662 (4,238) (13%) Recurrent - Commowealth Government 9,606 4,886 4,719 9,935 Federal Financial Assistance Grants - Goads 3,155 1,605 1,550 49% Commonwealth Home Support Program 2,240 2,246 (6) (0%) Early Childhood Education 3,057 3,050 6 0% Environmental Health 7 7 (0) (2%) Neighbourhood Management 24 24 0 0% Senior Citizens Centres 9 0 9 100% Commonwealth Home Support Program 605 667 (63) (10%) DHris Under 65 705 0 705 100% Commonwealth Home Support Program 2,806 2,872 (66) (2%) Early Childhood Education 2,806 2,872 (66) (2%) Early Childhood Education 2,806 <		19 652	28 231	(8 579)	(44%)
Total grants received 33,824 38,062 (4,238) (13%) (a) Operating Grants Recurrent - Commowealth Government Federal Financial Assistance Grants - General 9,606 4,886 4,719 49% Federal Financial Assistance Grants - Roads 3,155 1,550 1,550 49% Commonwealth Home Support Program 2,240 (6) (0%) Environmental Health 7 7 (0) (2%) Neighbourhood Management 24 0 0% Senior Citizens Centres 9 0 9 100% Recurent - State Government Usiness Centre 0 33 (33) (10%) Disability & Positive Ageing Support 72 3 70 96% Early Childhood Education 2,806 2,872 (66) (2%) Environmental Health 64 70 (6) (10%) Invironmental Health 93 3 (0) (10%) Environmental Health 54 70 (6) (10%) <	-				
(a) Operating Grants Recurent - Commonwealth Government Federal Financial Assistance Grants - General 9,606 4,886 4,719 49% Federal Financial Assistance Grants - Roads 3,155 1,605 1,550 49% Commonwealth Home Support Program 2,240 2,246 (6) (0%) Environmental Health 7 7 (0) (28) Neighbourhood Management 24 24 0 0% Senior Citizens Centres 9 0 9 100% Recurrent - State Government 0 33 (33) (100%) Commonwealth Home Support Program 605 667 (63) (10%) DHIS Under 65 705 0 705 100% Commonwealth Home Support Program 605 667 (63) (10%) Disability & Positive Ageing Support 72 3 70 96% Early Childhood Education 2,806 2,872 (66) (2%) Environmental Pealth 64 70 <td< td=""><td>-</td><td></td><td></td><td></td><td></td></td<>	-				
Recurrent - Commonwealth Government Pederal Financial Assistance Grants - General 9,606 4,886 4,719 49% Federal Financial Assistance Grants - Goads 3,155 1,605 1,550 49% Commonwealth Home Support Program 2,240 2,246 (6) (0%) Early Childhood Education 3,057 3,050 6 0% Neighbourhood Management 24 4 0 0% Senior Citizens Centres 9 0 9 100% Commonwealth Home Support Program 605 6667 (63) (10%) Commonwealth Home Support Program 605 6667 (63) (10%) DHHS Under 65 705 0 705 100% Disability & Positive Ageing Support 72 3 70 96% Early Childhood Education 2,806 2,872 (66) (2%) Environmental Mealth 64 70 (6) (10%) Environmental Agentations 100 0 0% 0 0% E	-			(1)=00)	(20/0)
Federal Financial Assistance Grants - General 9,606 4,886 4,719 49% Federal Financial Assistance Grants - Roads 3,155 1,600 1,550 49% Commonwealth Home Support Program 2,240 2,246 (6) (0%) Environmental Health 7 7 (0) (2%) Neighbourhood Management 24 24 0 0% Senior Citizens Centres 9 0 9 100% Recurrent - State Government Business Centre 0 3 (33) (100%) Ordmonwealth Home Support Program 665 6667 (63) (10%) DHHS Under 65 705 0 705 100% Early Childhood Education 2,802 2,872 (66) (2%) Emergency Management 20 0 0% 100% Environmental Operations 100 0 0% 60) (0%) (1%) Environmental Mealth 94 0					
Federal Financial Assistance Grants - Roads 3,155 1,605 1,550 49% Commonwealth Home Support Program 2,240 2,246 (6) (0%) Environmental Health 7 7 (0) (2%) Neighbourhood Management 24 24 0 0% Senior Citizens Centres 9 0 9 100% Recurrent - State Government 3(33) (100%) Commonwealth Home Support Program 605 667 (63) (10%) DHHS Under 65 705 0 755 100% DHHS Under 65 705 0 755 100% Early Childhood Education 2,806 2,872 (66) (2%) Emergency Management 100 0 0 0 0 Environmental Operations 100 0 0 0 0 0 0 0 0 0 0 0 0 0 0 0 0 0 0		9.606	4.886	4.719	49%
Commonwealth Home Support Program 2,240 2,246 (6) (0%) Early Childhood Education 3,057 3,050 6 0% Environmental Health 7 7 (0) (23%) Neighbourhood Management 24 24 40 0% Senior Citizens Centres 9 0 33 (100%) Recurrent - State Government 8 0 33 (100%) Business Centre 0 33 (33) (100%) Ordmonwealth Home Support Program 605 6667 (63) (10%) DHIS Under 65 705 0 705 100% Disability & Positive Ageing Support 72 3 70 96% Early Childhood Education 2,806 2,872 (66) (10%) Environmental Path 64 770 (6) (10%) Environmental Operations 100 0 100% (1%) Environmental Operations 120 0 0% 2%					
Early Childhood Education 3,057 3,050 6 0% Environmental Health 7 7 (0) (2%) Neighbourhood Management 24 24 0 0% Senior Citizens Centres 9 0 9 0 9 Business Centre 0 33 (33) (100%) Commonwealth Home Support Program 605 667 (63) (10%) Disability & Positive Ageing Support 72 3 70 96% Early Childhood Education 2,806 2,872 (66) (2%) Emergency Management 120 120 0 0% Environmental Health 64 70 (6) (10%) Environmental Operations 100 0 100 100% Events 3 3 (0) (1%) Naternal and Child Health 936 936 (0) (%) Neighbourhood Management 20 0 0% 0% Senior Citi				-	
Environmental Health 7 7 (0) (2%) Neighbourhood Management 24 24 0 0% Senior Citizens Centres 9 0 9 100% Recurrent - State Government 3 (33) (100%) Business Centre 0 33 (33) (100%) Ormonwealth Home Support Program 605 6667 (63) (10%) DHHS Under 65 0 705 0 705 100% Disability & Positive Ageing Support 72 3 70 96% Early Childhood Education 2,806 2,872 (66) (1%) Environmental Health 64 70 (6) (1%) Environmental Operations 100 0 0 0% Environmental Mealth 936 936 (0) (0%) Neighbourhood Management 20 0 0% 200 100% Parking Enforcement 150 100 0 0% 200<					
Neighbourhood Management 24 2	•			-	
Senior Citizens Centres 9 0 9 100% Recurrent - State Government 0 33 (33) (100%) Business Centre 0 33 (33) (100%) Commonwealth Home Support Program 605 667 (63) (10%) DHHS Under 65 705 0 705 100% Disability & Positive Ageing Support 72 3 70 96% Early Childhood Education 2,806 2,872 (66) (12%) Emergency Management 120 120 0 0% Environmental Health 64 70 (6) (10%) Maternal and Child Health 936 936 (0) (0%) Naternal and Child Health 936 936 0 0% Senior Citizens Centres 30 38 (8) (25%) Shepparton Art Museum Operations 120 120 0 0% Total recurrent grants 23,914 16,917 6,997 29%		24	24		
Recurrent - State Government U Business Centre 0 33 (33) (100%) Commonwealth Home Support Program 605 667 (63) (10%) Disability & Positive Ageing Support 72 3 70 96% Early Childhood Education 2,806 2,872 (66) (2%) Emergency Management 120 0 0% Environmental Health 64 70 (6) (10%) Environmental Operations 100 0 00 00% Events 3 3 (0) (1%) Neighbourhood Management 20 0 0% Senior Citizens Centres 30 38 (8) (25%) Shepparton Art Museum Operations 120 0 0% 0% Youth 88 88 0 0% 0% Sheparton Art Museum Operations 25 0 25 100% Youth 88 80 0 0% 10%	0			-	
Business Centre 0 33 (33) (100%) Commonwealth Home Support Program 605 667 (63) (10%) DHHS Under 65 705 00 705 100% Disability & Positive Ageing Support 72 3 70 96% Early Childhood Education 2,806 2,872 (66) (2%) Emergency Management 120 120 0 0% Environmental Health 64 70 (6) (10%) Environmental Operations 100 0 00 100 Maternal and Child Health 936 936 (0) (0%) Neighbourhood Management 20 0 20 100% Parking Enforcement 150 0 0% 94 Senior Citizens Centres 30 38 (8) (25%) Shepparton Art Museum Operations 120 100 0% Youth 88 88 0 0% Environmental Operations 25 <td></td> <td>-</td> <td></td> <td>-</td> <td></td>		-		-	
Commonwealth Home Support Program 605 667 (63) (10%) DHHS Under 65 705 0 705 100% Disability & Positive Ageing Support 72 3 70 96% Early Childhood Education 2,806 2,872 (66) (2%) Emergency Management 120 120 0 0% Environmental Health 64 70 (6) (10%) Environmental Operations 100 0 100 100% Events 3 3 (0) (1%) Naternal and Child Health 936 936 (0) (0%) Neighbourhood Management 20 0 20 100% Parking Enforcement 150 150 0 0% Shepparton Art Museum Operations 120 120 0 0% Youth 88 88 0 0% Fortal recurrent grants 23,914 16,917 6,997 29% Non-recurrent - fate Government<		0	33	(33)	(100%)
DHHS Under 65 705 0 705 100% Disability & Positive Ageing Support 72 3 70 96% Early Childhood Education 2,806 2,872 (66) (2%) Emergency Management 120 120 0 0% Environmental Health 64 700 (6) (10%) Environmental Operations 100 0 100% (1%) Parking Enforcement 3 3 (0) (1%) Neighbourhood Management 20 0 0 0% Senior Citizens Centres 30 38 (8) (25%) Shepparton Art Museum Operations 120 120 0 0% Youth 88 88 0 0% 0% 0% 0% 100%		605			
Disability & Positive Ageing Support 72 3 70 96% Early Childhood Education 2,806 2,872 (66) (2%) Emergency Management 120 120 0 0% Environmental Health 64 70 (6) (10%) Environmental Operations 100 00 100% Events 3 3 (0) (1%) Maternal and Child Health 936 936 (0) (0%) Parking Enforcement 150 150 0 0% Senior Citizens Centres 30 38 (8) (25%) Shepparton Art Museum Operations 120 120 0% 0% Youth 88 88 0 0% 100% Environmental Operations 25 0 25 100% Saleyards 94 0 94 100% Mon-recurrent - State Government 25 0 25 98% Early Childhood Education 25					
Early Childhood Education 2,806 2,872 (66) (2%) Emergency Management 120 120 0 0% Environmental Health 64 70 (6) (10%) Environmental Health 64 70 (0) 100 Environmental Operations 100 0 100 100% Events 3 3 (0) (1%) Maternal and Child Health 936 936 (0) (0%) Neighbourhood Management 20 0 20 100% Parking Enforcement 150 150 0 0% Senior Citizens Centres 30 38 (8) (25%) Shepparton Art Museum Operations 120 120 0 0% Youth 88 88 0 0% 25% Non-recurrent grants 23,914 16,917 6,997 29% Non-recurrent - Commonwealth Government 25 0 25 100% Saleyards					
Emergency Management 120 120 0 0% Environmental Health 64 70 (6) (10%) Environmental Operations 100 00 100% 100% Events 3 3 (0) (1%) Maternal and Child Health 936 936 (0) (0%) Neighbourhood Management 20 0 20 100% Parking Enforcement 150 150 0 0% Senior Citizens Centres 30 38 (8) (25%) Shepparton Art Museum Operations 120 120 0% 0% Youth 88 88 0 0% 0% Youth 88 88 0 0% 0% Early Childhood Education 10 0 10 0% 0% 10% 0% 10% 0% 10% 0% 10% 0% 10% 10% 10% 10% 10% 10% 10% 10% <					
Environmental Health 64 70 (6) (10%) Environmental Operations 100 0 100 100% Events 3 3 (0) (1%) Maternal and Child Health 936 936 (0) (0%) Neighbourhood Management 20 0 20 100% Parking Enforcement 150 150 0 0% Senior Citizens Centres 30 38 (8) (25%) Shepparton Art Museum Operations 120 120 0 0% Youth 88 88 0 0% Youth 88 88 0 0% Early Childhood Education 10 0 1 10% Environmental Operations 25 0 25 100% Saleyards 94 0 94 100% Works Administration 8 0 8 100% Non-recurrent - State Government 15 15 10%					
Environmental Operations 100 0 100 100% Events 3 3 (0) (1%) Maternal and Child Health 936 936 (0) (0%) Neighbourhood Management 20 0 20 100% Parking Enforcement 150 150 0 0% Senior Citizens Centres 30 38 (8) (25%) Shepparton Art Museum Operations 120 120 0 0% Youth 88 88 0 0% 0% Youth 88 88 0 0% 0% Youth 88 88 0 0% 0% Kon-recurrent grants 23,914 16,917 6,997 29% Mon-recurrent - Commonwealth Government 0 10 100% Early Childhood Education 10 0 10 100% Saleyards 94 0 94 100% 25 100% 25 100%				(6)	
Events 3 3 (0) (1%) Maternal and Child Health 936 936 (0) (0%) Neighbourhood Management 20 0 20 100% Parking Enforcement 150 150 0 0% Senior Citizens Centres 30 38 (8) (25%) Shepparton Art Museum Operations 120 120 0 0% Youth 88 88 0 0% Youth 88 88 0 0% Total recurrent grants 23,914 16,917 6,997 29% Non-recurrent - Commonwealth Government 100% Early Childhood Education 10 0 10 100% Saleyards 94 0 94 100% Works Administration 25 0 25 100% Community Strengthening 26 1 25 98% Early Childhood Education 25 0 25 </td <td></td> <td></td> <td></td> <td></td> <td></td>					
Maternal and Child Health 936 936 (0) (0%) Neighbourhood Management 20 20 20 100% Parking Enforcement 150 150 0 0% Senior Citizens Centres 30 38 (8) (25%) Shepparton Art Museum Operations 120 120 0 0% Youth 88 88 0 0% Youth 88 88 0 0% Non-recurrent grants 23,914 16,917 6,997 29% Non-recurrent - Commonwealth Government 0 0% Early Childhood Education 10 0 100%					
Neighbourhood Management 20 0 10% Parking Enforcement 150 150 0 0% Senior Citizens Centres 30 38 (8) (25%) Shepparton Art Museum Operations 120 120 0% 0% Youth 88 88 0 0% Youth 23,914 16,917 6,997 29% Non-recurrent grants 23,914 16,917 6,997 29% Non-recurrent - Commonwealth Government 0 10 100% Environmental Operations 25 0 25 100% Saleyards 94 0 94 100% Works Administration 8 0 8 100% Non-recurrent - State Government U 15 (110%) Business Centre 0 15 (15) (100%) Community Strengthening 26 1 25 98% Early Childhood Education 25 0 25 100%		936			
Parking Enforcement 150 150 0 0% Senior Citizens Centres 30 38 (8) (25%) Shepparton Art Museum Operations 120 120 0 0% Youth 88 88 0 0% Total recurrent grants 23,914 16,917 6,997 29% Non-recurrent - Commonwealth Government 10 0 10 100% Early Childhood Education 10 0 10 100% Environmental Operations 25 0 25 100% Saleyards 94 0 94 100% Works Administration 8 0 8 100% Non-recurrent - State Government 98% Business Centre 0 15 (15) (100%) Community Strengthening 26 1 25 98% Early Childhood Education 25 0 25 100% Environmental Operations 120					
Senior Citizens Centres3038(8)(25%)Shepparton Art Museum Operations12012000%Youth888800%Total recurrent grants23,91416,9176,99729%Non-recurrent - Commonwealth Government10010100%Early Childhood Education10010100%Environmental Operations25025100%Saleyards94094100%Works Administration808100%Non-recurrent - State Government715(110%)Community Strengthening2612598%Early Childhood Education25025100%Konsetter015(15)(1100%)Community Strengthening2612598%Early Childhood Education25025100%Environmental Operations1200120100%Environmental Operations1200120100%Events15200(185)(1,233%)Healthy Communities Programs63204368%Native Vegetation53053100%			150		
Shepparton Art Museum Operations 120 120 0 0 Youth 88 88 0 0% Total recurrent grants 23,914 16,917 6,997 29% Non-recurrent - Commonwealth Government 10 0 10 100% Early Childhood Education 10 0 10 100% Environmental Operations 25 0 25 100% Saleyards 94 0 94 100% Works Administration 8 0 8 100% Non-recurrent - State Government Business Centre 0 15 (15) (100%) Community Strengthening 26 1 25 98% Early Childhood Education 25 0 25 100% Environmental Operations 120 0 120 100% Environmental Operations 120 0 120 100% Events 15 200<	-				
Youth888800%Total recurrent grants23,91416,9176,99729%Non-recurrent - Commonwealth GovernmentEarly Childhood Education10010100%Environmental Operations250025100%Saleyards940094100%Works Administration808100%Non-recurrent - State GovernmentBusiness Centre015(15)(100%)Community Strengthening26112598%Early Childhood Education25025100%Environmental Operations120015(15)(100%)Kevents1520025100%Events15200(185)(1,233%)Healthy Communities Programs63204368%Native Vegetation53053100%			120		
Total recurrent grants 23,914 16,917 6,997 29% Non-recurrent - Commonwealth Government 10 0 10 100% Early Childhood Education 10 0 10 100% Environmental Operations 25 0 25 100% Saleyards 94 0 94 100% Works Administration 8 0 8 100% Non-recurrent - State Government 8 0 8 100% Business Centre 0 15 (15) (100%) Community Strengthening 26 1 25 98% Early Childhood Education 25 0 25 100% Environmental Operations 120 0 120 100% Events 15 200 (185) (1,233%) Healthy Communities Programs 63 20 43 68% Native Vegetation 53 0 53 100%				0	
Non-recurrent - Commonwealth Government Early Childhood Education 10 0 10 100% Environmental Operations 25 0 25 100% Saleyards 94 0 94 100% Works Administration 8 0 8 100% Non-recurrent - State Government 8 0 8 100% Business Centre 0 15 (15) (100%) Community Strengthening 26 1 25 98% Early Childhood Education 25 0 25 100% Environmental Operations 120 0 120 100% Events 15 200 (185) (1,233%) Healthy Communities Programs 63 20 43 68% Native Vegetation 53 0 53 100%	Total recurrent grants	23,914	16,917	6,997	29%
Environmental Operations25025100%Saleyards94094100%Works Administration808100%Non-recurrent - State GovernmentBusiness Centre015(15)(100%)Community Strengthening2612598%Early Childhood Education25100%100100%Environmental Operations120120100%Events15200(185)(1,233%)Healthy Communities Programs63204368%Native Vegetation53053100%	Non-recurrent - Commonwealth Government			-	
Saleyards94094100%Works Administration808100%Non-recurrent - State Government777Business Centre015(15)(100%)Community Strengthening2612598%Early Childhood Education25025100%Environmental Operations1200120100%Events15200(185)(1,233%)Healthy Communities Programs63204368%Native Vegetation53053100%	Early Childhood Education	10	0	10	100%
Works Administration808100%Non-recurrent - State Government111Business Centre015(15)(100%)Community Strengthening26112598%Early Childhood Education25025100%Environmental Operations120120100%Events15200(185)(1,233%)Healthy Communities Programs63204368%Native Vegetation53053100%	Environmental Operations	25	0	25	100%
Non-recurrent - State GovernmentImage: Constant of the state GovernmentBusiness Centre015(15)(100%)Community Strengthening2612598%Early Childhood Education25025100%Environmental Operations1200120100%Events15200(185)(1,233%)Healthy Communities Programs63204368%Native Vegetation53053100%	Saleyards	94	0	94	100%
Business Centre015(100%)Community Strengthening26112598%Early Childhood Education25025100%Environmental Operations1200120100%Events15200(185)(1,233%)Healthy Communities Programs63204368%Native Vegetation53053100%	Works Administration	8	0	8	100%
Community Strengthening2612598%Early Childhood Education25025100%Environmental Operations1200120100%Events15200(185)(1,233%)Healthy Communities Programs63204368%Native Vegetation53053100%	Non-recurrent - State Government				
Early Childhood Education25025100%Environmental Operations1200120100%Events15200(185)(1,233%)Healthy Communities Programs63204368%Native Vegetation53053100%	Business Centre	0	15	(15)	(100%)
Environmental Operations1200120100%Events15200(185)(1,233%)Healthy Communities Programs63204368%Native Vegetation53053100%	Community Strengthening	26	1	25	98%
Events 15 200 (185) (1,233%) Healthy Communities Programs 63 20 43 68% Native Vegetation 53 0 53 100%	Early Childhood Education	25	0	25	100%
Healthy Communities Programs63204368%Native Vegetation53053100%	Environmental Operations	120	0	120	100%
Native Vegetation 53 0 53 100%	Events	15	200	(185)	(1,233%)
	Healthy Communities Programs	63	20	43	68%
Planning 92 0 92 100%	Native Vegetation	53	0	53	100%
	Planning	92	0	92	100%

	Forecast			
	Actual	Budget	Variance	Variance
	2018/19	2019/20	(Fav)/Unfav	(Fav)/Unfav
	\$'000	\$'000	\$'000	%
Non-recurrent - State Government				
Rates and Valuations	110	0	110	100%
Riverlinks	125	125	0	0%
Shepparton Art Museum Operations	46	39	7	16%
Waste Operations	61	50	11	18%
Youth	22	22	0	0%
Total non-recurrent grants	894	471	423	47%
Total operating grants	24,808	17,388	7,420	30%
(b) Capital Grants				
Recurrent - Commonwealth Government				
Roads to recovery	0	2,027	(2,027)	(100%)
Recurrent - State Government				
Total recurrent grants	0	2027	(2,027)	(100%)
Non-recurrent - Commonwealth Government				
Buildings	0	13,500	(13,500)	(100%)
Footpaths and Cycleways	305	886	(580)	(100%)
Roads	1,250	0	1,250	(100%)
Non-recurrent - State Government				
Bridges	930	0	930	100%
Buildings	5,100	2,500	2,600	51%
Computers and Telecommunications	240	720	(480)	(200%)
Fixtures, Fittings and Furniture	46	0	46	100%
Land Improvements	0	191	(191)	(100%)
Parks, Open Space and Streetscapes	0	10	(10)	(100%)
Recreational, Leisure and Community Facilities	427	874	(447)	(105%)
Roads	854	0	854	100%
Total non-recurrent grants	9,152	18,680	(9,528)	(104%)
Total capital grants	9,152	20,707	(11,555)	(126%)
Total Grants	33,960	38,095	(4,135)	(12%)

Operating grants include all monies received from State and Federal sources for the purposes of funding the delivery of Council's services to ratepayers. Overall, the level of operating grants is projected to decrease by 29.9 per cent or \$7.42 million compared to 2018/2019.

The increase/decrease in specific grant funding reflect expected increased/decreased demand for these services. The decrease in Federal Financial Assistance Grant funding, distributed through the Victorian Grants Commission (VGC) results from receiving \$6.49 million (50%) of the 2019/2020 grant allocations in June 2019.

Capital grants include all monies received from State, Federal and community sources for the purposes of funding the capital works program. Overall the level of capital grants has increase by 126.3 per cent or \$11.56 million compared to 2018/2019. Section 4.5 includes a more detailed analysis of the capital grants and contributions expected to be received during the 2019/2020 year.

4.1.6 Contributions (\$5.31 million decrease)

	Forecast Actual 2018/19 \$'000	Budget 2019/20 \$'000	Variance (Fav)/Unfav \$'000	Variance (Fav)/Unfav %
Monetary - Operating	1,723	1,049	673	39%
Monetary - Capital	1,558	3,541	(1,983)	(127%)
Non-monetary	13,031	6,412	6,619	51%
Total contributions	16,312	11,003	5,309	33%

Contributions relate to monies paid by various community sources towards capital and operating expenses. This includes contributions from developers in regard to public sport and recreation, drainage and car parking in accordance with planning permits issues for property development.

Contributions are projected to decrease by 32.5 per cent or \$5.31 million compared to 2018/2019 mainly due to lower nonmonetary contributions (eg. developer gifted assests).

4.1.7 Other Income (\$0.57 million decrease)

	Forecast Actual 2018/19 \$'000	Budget 2019/20 \$'000	Variance (Fav)/Unfav \$'000	Variance (Fav)/Unfav %
Interest	1,200	750	450	38%
Rent	457	470	(14)	(3%)
Other Income	852	848	4	0%
Other Income - Capital	133	0	133	100%
Total other income	2,642	2,069	573	22%

Other income relates to a range of items such as interest revenue on investments and rental income items.

Other income is projected to decrease by 21.7 per cent or \$0.57 million compared to 2018/2019 largely due to lower interest income from lower levels on investments.

4.1.8 Employee Costs (\$1.16 million increase)

	Forecast Actual 2018/19 \$'000	Budget 2019/20 \$'000	Variance (Fav)/Unfav \$'000	Variance (Fav)/Unfav %
Wages and salaries	44,016	45,045	1,029	2%
Superannuation	4,399	4,562	163	4%
WorkCover	733	871	138	19%
Fringe Benefit Tax	190	20	(170)	(89%)
Total employee costs	49,337	50,498	1,160	2%

Employee Costs include all labour related expenditure such as wages and salaries and on-costs such as allowances, leave entitlements, employer superannuation, etc.

Employee Costs is projected to increase by 2.4 per cent or \$1.16 million compared to 2018/2019. This increase relates to three key factors:

- Council's Enterprise Bargaining Agreement (EBA)

- The 2019/2020 budget was prepared on the assumption that Council has full complement of staff to the approved FTE level

- A 2% vacancy factor has been applied.

4.1.9 Materials and Services (\$1.75 million decrease)

	Forecast			
	Actual	Budget	Variance	Variance
	2018/19	2019/20	(Fav)/Unfav	(Fav)/Unfav
	\$'000	\$'000	\$'000	%
Waste Management	8,555	9,662	1,106	13%
Sponsorships & Contributions	3,533	4,240	707	20%
Training and Development	792	978	186	24%
General Maintenance	3,826	3,921	95	2%
Building Maintenance	1,759	1,854	95	5%
Information Technology	2,375	2,419	44	2%
Insurance	835	876	41	5%
Non Council Asset Works	1,703	587	(1,116)	(66%)
Consultants	2,304	1,285	(1,020)	(44%)
Motor Vehicle Expenses	2,026	1,376	(650)	(32%)
Legal Fees	1,515	1,005	(511)	(34%)
Operational Supplies and Services	13,593	13,160	(432)	(3%)
EPA Levy	1,443	1,289	(155)	(11%)
Advertising and Marketing	1,816	1,689	(128)	(7%)
Utilities	2,699	2,682	(17)	(1%)
Total materials and services	48,775	47,020	(1,755)	(4%)

Materials and services include the purchase of consumables, corporate expenses, payments to contractors for the provision of services and utility costs. Materials and services are projected to decrease by 3.6 per cent or \$1.75 million compared to 2018/2019.

The increase in Waste Management mostly relates to an increase in the contract payments for kerbside garbage collection. The decrease in Non Council Asset Works relates to one off projects completed in 2018/2019; the decrease in Consultants relates to the design for the Shepparton Sports Stadium and Riverlinks master plan completed in 2018/2019; and the decrease in Operational Supplies and Services is due to no longer delivering home and community care programs for younger people (under 65).

4.1.10 Depreciation and Amortisation (\$2.4 million increase)

	Forecast Actual 2018/19 \$'000	Budget 2019/20 \$'000	Variance (Fav)/Unfav \$'000	Variance (Fav)/Unfav %
Property	1,973	1,959	(14)	(1%)
Infrastructure	21,958	23,455	1,496	7%
Plant & equipment	2,170	3,092	922	42%
Total depreciation and amortisation	26,102	28,505	2,403	9%

Depreciation is an accounting measure which attempts to allocate the value of an asset over it's useful life for Council's property, plant and equipment including infrastructure assets such as roads and drains. Depreciation is projected to increase by 9.2 per cent or \$2.4 million compared to 2018/2019. Refer to section 4.5 for more detailed analysis of Council's capital works program for the 2019/2020 year.

4.1.11 Borrowing Costs (\$0.01 million decrease)

	Forecast			
	Actual	Budget	Variance	Variance
	2018/19	2019/20	(Fav)/Unfav	(Fav)/Unfav
	\$'000	\$'000	\$'000	%
Interest - Borrowings	1,002	995	(7)	(1%)
Total Borrowing Costs	1,002	995	(7)	(1%)

Borrowing Costs relate to interest charges by financial institutions on funds borrowed. Borrowings costs are projected to decrease by 0.7 per cent or \$0.01 million compared to 2018/2019.

4.2 Balance Sheet

4.2.1 Assets - Current Assets (\$30.05 million decrease) and Non-Current Assets (\$51.03 million increase)

Cash and cash equivalents include cash and investments such as cash held in the bank and in petty cash and the value of investments in deposits or other highly liquid investments with short term maturities of three months or less. Investments with a maturity greater than 3 months are classified as Other Financial Assets. These balances are projected to decrease by \$32.85 million during the year and are used to fund operations and the capital works program.

Trade and other receivables are monies owed to Council. This balance is projected to increase by \$2.8 million during the year. Short term debtors are not expected to change significantly in the budget. Council does not have any long term debtors.

Other Assets includes items such as prepayments for expenses that Council had paid in advance of service delivery, inventories or stocks held for sale or consumption in Council's services.

Property, infrastructure, plant and equipment is the largest component of Council's worth and represents the value of all the land, buildings, roads, vehicles, equipment, etc. which has been built up by Council over many years. The \$51.03 million increase in this balance is attributable to the net result of the capital works program new assets, depreciation of assets and the sale or disposal of assets.

4.2.2 Liabilities - Current Liabilities (\$2.91 million decrease) and Non-Current Liabilities (\$1.44 million decrease)

Trade and other payables are those to whom Council owes money as at 30 June. This balance is projected to decrease by \$2.99 million during the year. These liabilities are budgeted to remain within consistent levels.

Provisions include Cosgrove 2 landfill rehabilitation, and accrued long service leave, annual leave and rostered days off owing to employees. These liabilities are budgeted to remain within consistent levels.

Interest-bearing loans and borrowings are borrowings of Council. The Council is budgeting to repay loan principal of \$1.36 million over the year. Council has no borrowings proposed for 2019/2020.

4.2.3 Working Capital (\$27.14 million decrease)

Working capital is the excess of current assets above current liabilities. This calculation recognises that although Council has current assets, some of those assets are already committed to the future settlement of liabilities in the following 12 months, and are therefore not available for discretionary spending.

4.2.4 Equity (\$25.33 million increase)

Total Equity always equals net assets and is made up of the following components:

- Asset revaluation reserve which represents the difference between the previously recorded value of assets and their current valuations

- Accumulated surplus which is the value of all net assets less reserves that have accumulated over time. The increase in accumulated surplus of \$25.33 million results directly from the operating surplus for the year.

4.2.5 Statement of Borrowings

The table below shows information on borrowings specifically required by the Regulations.

	2018/19	2019/20
	\$	\$
Amount borrowed as at 30 June of the prior year	18,435	17,068
Amount proposed to be borrowed	0	0
Amount projected to be redeemed	(1,367)	(1,361)
Amount of borrowings as at 30 June	17,068	15,707

4.3 Statement of Cash Flows

4.3.1 Operating Activities (\$2.63 million increase)

Operating Activities refer to cash generated or used in the normal service delivery functions of Council. Cash remaining after paying for the provision of services to the community may be available for investment in capital works, or repayment of debt. The increase in cash inflows from operating activities is due mainly to \$16m of capital grant funding expected for the new Shepparton Art Museum in 2019/2020. This is partially offset by a reduction in operating grants due to 50% of the 2019/2020 Federal Financial Assistance funding being received in June 2019.

The net cash flows from operating activities does not equal the surplus (deficit) for the year in the Income Statement as the expected revenues and expenses of the Council include non-cash items which have been excluded from the Cash Flow Statement. The budgeted operating result is reconciled to budgeted cash flows available from operating activities as set out in the following table:

	Forecast Actual 2018/19 \$'000	Budget 2019/20 \$'000	Variance (Fav)/Unfav \$'000	Variance (Fav)/Unfav %
Surplus (deficit) for the year	25,928	25,326	602	2%
Depreciation	26,102	28,505	2,403	9%
Contributions - non-monetary - Capital	(13,031)	(6,412)	6,619	51%
Loss (gain) on disposal of property, infrastructure, plant & equipment	(150)	(155)	(5)	(4%)
Finance Costs	(1,002)	(995)	(7)	(1%)
Net Movement in current assets and liabilities	2,303	(3,486)	5,789	251%
Cash Flows available from operating activities	40,151	42,783	(2,632)	(7%)

4.3.2 Investing Activities (\$45.76 million increase)

Investing Activities refer to cash generated or used in the enhancement or creation of infrastructure and other assets. These activities also include the acquisition and sale of other assets such as vehicles, property, and equipment. The increase in cash outflows from investment activities represents the increase in the capital works program.

4.3.3 Financing Activities (\$0.01 million decrease)

Financing Activities refer to cash generated or used in the financing of Council functions and include borrowings from financial institutions and advancing of repayable loans to other organisations. These activities also include repayment of the principle component of loan repayments for the year.

4.3.4 Cash and Cash Equivalents at end of the year (\$30.13 million decrease)

Overall, total cash and investments is forecast to decrease by \$30.13 million to \$6.67 million as at 30 June 2020, reflecting Council's strategy of using existing cash and investments to enhance existing and create new infrastructure. This is consistent with Council's Strategic Resource Plan.

4.4 Restricted and unrestricted cash and investments

Cash and cash equivalents held by Council are restricted in part, and not fully available for Council's operations. The budgeted cash flow statement indicates that Council is estimating at 30 June 2020 it will have cash and investments of \$17.55 million, which has been restricted as shown in the following table.

	Ref	Forecast Actual 2018/19 \$'000	Budget 2019/20 \$'000	Variance (Fav)/Unfav \$'000	Variance (Fav)/Unfav %
Total cash and investments		50,399	17,550	32,849	65%
Restricted cash and investments					
- Statutory reserves	4.4.1	(3,047)	(3,497)	450	15%
- Cash held to carry forward capital works	4.4.2	(6,109)	0	(6,109)	(100%)
- Trust funds and deposits		(2,836)	(2,836)	0	0%
Unrestricted cash and investments	4.4.3	38,406	11,217	27,190	71%
- Discretionary reserves	4.4.4	(10,801)	(6,423)	(4,378)	(41%)
Unrestricted cash adjusted for discretionary	4.4.5	27,605	4,794	22,812	83%

4.4.1 Statutory reserves (\$3.5 million)

These funds must be applied for specified statutory purposes in accordance with various legislative requirements. While these funds earn interest revenues for Council, the funds are not available for other purposes.

4.4.2 Cash held to fund carry forward capital

There is no amount shown as cash held to fund carry forward works at 30 June 2020, as it expected that the capital works budget in the 2019/2020 financial year will be fully completed.

4.4.3 Unrestricted cash and investments (\$11.22 million)

The amount shown is in accordance with the definition of unrestricted cash included in the Regulations. These funds are free of statutory reserve funds and cash to be used to fund capital works expenditure from the previous financial year.

4.4.4 Discretionary reserves (\$6.42 million)

These funds are shown as discretionary reserves. Although not restricted by a statutory purpose Council has made decisions regarding the future use of these funds and unless there is a Council resolution these funds should be used for those earmarked purposes.

4.4.5 Unrestricted cash adjusted for discretionary reserves (\$4.79 million)

These funds are free of all specific Council commitments and represent funds available to meet daily cash flow requirements, unexpected short term needs and any budget commitments which will be expended in the following year such as grants and contributions. Council regards these funds as the minimum necessary to ensure that it can meet its commitments as and when they fall due without borrowing further funds. These funds also take into account Council's longer term capital works program.

4.5 Capital Works Program

This section presents a listing of the capital works projects that will be undertaken for the 2019/2020 year, classified by expenditure type and funding source. Works are also disclosed as new works or carried forward from 2018/2019.

4.5.1 Summary

	Forecast Actual 2018/19 \$'000	Budget 2019/20 \$'000	Change \$'000	%
Property	9,130	31,716	22,586	247.38%
Plant and equipment	4,743	5,001	259	5.46%
Infrastructure	29,210	36,959	7,749	26.53%
Total	43,082	73,676	30,594	71.01%

			Asset expen	diture types		S	Summary of Funding Sources			
	Project Cost	New	Renewal	Upgrade	Expansion	Grants	Contrib.	Council cash	Borrowings	
	\$'000	\$'000	\$'000	\$'000	\$'000	\$'000	\$'000	\$'000	\$'000	
Property	31,716	27,065	1,672	1,092	1,887	16,466	2,866	12,384	0	
Plant and equipment	5,001	1,795	2,805	282	119	720	30	4,251	0	
Infrastructure	36,959	4,802	15,220	12,141	4,796	3,522	645	32,792	0	
TOTAL CAPITAL WORKS	73,676	33,663	19,697	13,514	6,801	20,707	3,541	49,427	0	

*Projects marked with an asterisk contain contingency. The contingency allocation is developed through an assessment of each project's complexity and needs, and will be accessed (if required) through Council's Project Management Office governance arrangements. When a project is completed, any unspent portion of contingency will be returned to its source funding for further allocation by Council.

4.5.2 New Works

		Asset expenditure types				Summary of Funding Sources			
Capital Works Area	Project Cost	New	Renewal	Upgrade	Expansion	Grants	Contrib.	Council cash	Borrowings
	\$'000	\$'000	\$'000	\$'000	\$'000	\$'000	\$'000	\$'000	\$'000
PROPERTY									
Land Improvements									
Safer City Camera Network - Stage 2*	250				250	191		59	
Tatura Children's Centre Carpark	74			74				74	
Archer St Benalla Road Landscaping*	60	60						60	
Childcare Centre Hard Asset Management	5		5					5	
Total Land Improvements	389	60	5	74	250	191	0	198	0
Buildings									
New SAM (Shepparton Art Museum)	26,280	26,280				16,000	2,750	7,530	
Tatura Library Redevelopment*	1,606				1,606		116	1,490	
Building Renewals	970		970					970	
Public Toilet Replacement Program	500		500					500	
Maude Street Mall	419			419				419	
Installation of Solar on Council Buildings*	266	266						266	
Saleyards Remediation	100		100					100	
Caravan Park Remediation	50		50					50	
Animal Shelter Machinery Shed	20		20					20	
Total Buildings	30,211	26,546	1,640	419	1,606	16,000	2,866	11,345	0
TOTAL PROPERTY	30,600	26,606	1,645	493	1,856	16,191	2,866	11,543	0

			Asset expen	diture types		Summary of Funding Sources				
Capital Works Area	Project Cost	New	Renewal	Upgrade	Expansion	Grants	Contrib.	Council cash	Borrowings	
	\$'000	\$'000	\$'000	\$'000	\$'000	\$'000	\$'000	\$'000	\$'000	
PLANT AND EQUIPMENT										
Plant, Machinery and Equipment										
Motor Vehicles and Plant	2,249	299	1,950					2,249		
Total Station	40		40					40		
Electric Car Charging Points	22	22						22		
Total Plant, Machinery and Equipment	2,311	321	1,990	0	0	0	0	2,311	0	
Fixtures, Fittings and Furniture										
Riverlinks Eastbank - Sound System Upgrade*	238			238				238		
Christmas Decorations	69	69						69		
Riverlinks Monitor Speakers	39			39				39		
Shepparton Art Museum Acquisitions	30	30					30	0		
Riverlinks - Stage Communication Systems (Wireless)	21	21						21		
Total Fixtures, Fittings and Furniture	397	120	0	277	0	0	30	367	0	
Computers and Telecommunications										
Public Wi-Fi Project	1,000	1,000				720		280		
Desktop Virtualisation (Desktop Refresh)	550		550					550		
Networking	195	117	78					195		
Aurion BPA	50				50			50		
EventPro Upgrade	33				33			33		
Small Capital ICT Devices	25	25						25		
TRIM Licences	24				24			24		
Uninterrupted Power Supply	15		15					15		
Aurion On-Boarding	10				10			10		
KidsTown Projector	6	6						6		
Total Computers and Telecommunications	1,908	1,148	643	0	117	720	0	1,188	0	
TOTAL PLANT AND EQUIPMENT	4,616	1,589	2,633	277	117	720	30	3,866	0	

			Asset expen	diture types		S	Summary of	Funding Source	s
Capital Works Area	Project Cost	New	Renewal	Upgrade	Expansion	Grants	Contrib.	Council cash	Borrowings
	\$'000	\$ ' 000	\$'000	\$'000	\$'000	\$'000	\$ ' 000	\$'000	\$'000
INFRASTRUCTURE									
Roads									
Maude Street Upgrade	3,200			3,200				3,200	
Balaclava/Verney/Dookie Intersection Upgrade	3,076			3,076		600		2,476	
Asphalt Renewal	2,751		2,751			751		2,000	
Road Sealing Program	2,182		2,182					2,182	
Gravel Resheeting	2,040		2,040					2,040	
Kerb and Channel Renewal	1,100		1,100					1,100	
Channel Road	856		856			556		300	
MSTP Stabilisation Program	850		850					850	
Victoria Park Lake Intersection*	500			500				500	
Reseal Preparation Works	480		480					480	
Hawkins / GV Highway Intersection Design	435	435						435	
Rural Road Seal Program	300			300				300	
North East Growth Corridor - Intersection Design	250	250						250	
Hamilton Street Kerb Replacement	120		120			120		0	
Traffic Management Devices	60	60						60	
Accessible Parking Bay Program	40	40						40	
Vaughan St Parking Changes	30			30				30	
Marlboro Drive	0						81	(81)	
DCP Mooroopna West Growth Corridor	0						42	(42)	
Total Roads	18,270	785	10,379	7,106	0	2,027	123	16,120	0
Bridges									
Bridge Renewals	942		942					942	
Guardrails - Arcadia - Tamleugh Road	30			30				30	
Total Bridges	972	0	942	30	0	0	0	972	0
Footpaths and Cycleways									
Shared Path Extension - Route 3 The Flats and Route 5 Australian									
Botanic Gardens*	1,414				1,414	611		803	
Footpath Renewals	285		285					285	
Footpath Missing Links Program	200				200			200	
Midland Highway Recreational Path Shepparton East*	185	185						185	
DCP South Growth Corridor - Shared Path	180	180						180	

			Asset exper	diture types		Summary of Funding Sources				
Capital Works Area	Project Cost	New	Renewal	Upgrade	Expansion	Grants	Contrib.	Council cash	Borrowings	
	\$'000	\$'000	\$'000	\$'000	\$'000	\$ ' 000	\$'000	\$'000	\$'000	
Riverwood Shared Path	40	40						40		
Shared Path Renewal	31		31					31		
Tatura - 10km Walking/Cycling Loop - Stage 2*	26	26						26		
Pedestrian Facilities Program - DDA	20		20					20		
Safe Route to School Program	10				10			10		
Watson Street Footpath Works	10				10			10		
Marlboro Drive	0						46	(46)		
DCP Mooroopna West Growth Corridor	0						16	(16)		
Windsor Park Estate	0						24	(24)		
Total Footpaths and Cycleways	2,401	431	336	0	1,634	611	86	1,704	0	
Drainage										
Southdown Precinct YAKKA Basin Upgrade	1,213				1,213		85	1,128		
DCP North Growth Corridor - Drainage	600	600					20	580		
Katandra West Basin - Stage 2*	281			281				281		
Drainage Renewals	87		87					87		
Localised Drainage Upgrade	50			50				50		
DCP South Growth Corridor - Wetland Planting	50			50				50		
Drainage Brick Pit Renewals	30		30					30		
Southdown Precinct Hawkins Basin Landscaping	7	7						7		
Southdown Precinct YAKKA Basin Landscaping	0						16	(16)		
Marlboro Precinct - Drainage and Wetland	0						120	(120)		
DCP Mooroopna West Growth Corridor	0						154	(154)		
Total Drainage	2,318	607	117	381	1,213	0	395	1,923	0	
Recreational, Leisure & Community Facilities										
Sports Infrastructure Renewals	640		640					640		
Kialla Park Recreation Reserve Change Rooms - Female Friendly	561			561		103		458		
Facilities*	501			501		105		436		
Princess Park Masterplan Implementation - 200 LUX Lighting	433	433				250		183		
Upgrade*	400	433				230		103		
Aquamoves - 50m Pool Heating*	425			425		250	3	172		
Youth SPOTS*	396				396	250		146		
Vibert Reserve Sports Field Lighting*	384	384				21		362		
Aquamoves - 25m Pool Tile Renewal	250		250					250		

			Asset exper	diture types			Summary of	Funding Source	es
Capital Works Area	Project Cost	New	Renewal	Upgrade	Expansion	Grants	Contrib.	Council cash	Borrowings
	\$'000	\$'000	\$'000	\$'000	\$'000	\$'000	\$'000	\$'000	\$'000
Princess Park Masterplan Implementation - Facilities Precinct -	237			237				237	
Detailed Design	237			237				237	
Active Living Renewals	214		214					214	
Sports Precinct - Recirculation Pump*	168	168						168	
Vibert Reserve Masterplan Implementation - Stage 3 Extension	140				140			140	
Works - Detailed Design*	140				140			140	
Gym Equipment Cardio and Strength Renewal	105		105					105	
Irrigation Renewals	80		80					80	
Princess Park Irrigation	80			80				80	
BMX & Cycling Facility - Car Parking Area - Spray Seal*	77		77					77	
Aquamoves - External Pool Fence*	76		76					76	
Aquamoves - Accessibility - Pool Pod*	63	63				63			
Our Sporting Future Grant (Major)	60	60						60	
Vibert Reserve Masterplan Implementation - Refurbishment Works -	50	- 0							
Detailed Design	50	50						50	
Athletics' Track Irrigation Upgrade	45	45						45	
Princess Park Masterplan Implementation - Goyen Reserve Precinct -	25			25				25	
Detailed Design*	35			35				35	
DCP Mooroopna West Growth Corridor	0						38	(38)	
Total Recreational, Leisure & Community Facilities	4,519	1,203	1,442	1,338	536	874	41	3,604	0
Waste Management									
Cosgrove 3 Clay Pit Works	250		250					250	
Total Waste Management	250	0	250	0	0	0	0	250	0
Parks, Open Space and Streetscapes									
McLennan Street Landscaping*	256	256						256	
Mooroopna War Memorial Stage 1*	242				242	10 232			
Parks Renewal	200		200					200	
Playground and Border Renewals	200		200					200	
Playground Shade Structures - Arcadia, Merrigum & Kialla Lakes*	139	139						139	
Kialla Park Oval Reconstruction	110			110				110	
Australian Botanical Gardens	65	65						65	
Wetlands and Native Infrastructure Renewals	60		60					60	

			Asset expen	diture types		Summary of Funding Sources			
Capital Works Area	Project Cost	New	Renewal	Upgrade	Expansion	Grants	Contrib.	Council cash	Borrowings
	\$'000	\$'000	\$'000	\$'000	\$'000	\$'000	\$'000	\$'000	\$'000
DCP North Growth Corridor - Landscape	50	50						50	
Seven Creeks Half Basketball Court*	20	20						20	
Victoria Park Lake Pedestrian Lighting*	20			20				20	
Total Parks, Open Space and Streetscapes	1,362	530 460 130 242			10	0	1,352	0	
Off Street Car Parks									
Tom Collins Drive - Landscaping, Parking, Revegetation	275			275				275	
Off Street Car Park Renewal	140		140					140	
Total Off Street Car Parks	415	0	140	275	0	0	0	415	0
Other Infrastructure									
Street Trees	300	100	200					300	
Outdoor Furniture and Signage	110		110					110	
Bus Shelter Program	60	60						60	
Total Other Infrastructure	470	160	310	0	0	0	0	470	0
TOTAL INFRASTRUCTURE	30,977	3,716	14,376	9,260	3,625	3,522	645	26,810	0
Project Management Office	1,100	0 530 310 167 93			1,100				
TOTAL NEW CAPITAL WORKS 2019/2020	67,292	32,441	18,964	10,197	5,691	20,432	3,541	43,319	0

4.5.3 Works carried forward from the 2018/2019 year

			Asset expen	diture types		Summary of Funding Sources			
Capital Works Area	Project Cost	New	Renewal	Upgrade	Expansion	Grants	Contrib.	Council cash	Borrowings
	\$'000	\$ ' 000	\$'000	\$'000	\$'000	\$'000	\$ ' 000	\$'000	\$'000
PROPERTY									
Maude Street Mall	591			591				591	
Small Town Entry Signage	17	17						17	
TOTAL PROPERTY	608	17	0	591	0	0	0	608	0
PLANT AND EQUIPMENT									
Public Wi-Fi Project	180	180						180	
ICT Primary Compute & Storage Refresh	120		120					120	
Aquamoves - Gym and Cardio Equipment	9		9					9	
TOTAL PLANT AND EQUIPMENT	309	180	129	0	0	0	0	309	0
INFRASTRUCTURE									
Maude Street Upgrade	1,393			1,393				1,393	
Balaclava/Verney/Dookie Intersection	1,204			1,204				1,204	
North Growth Corridor - Drainage	530	530						530	
Dookie Rail Trail - Stage 2: Dookie to Conway Road	525				525	275		250	
Shepparton Aerodrome Plane Parking Area CASA Compliance	369				369			369	
Cosgrove 3 Site Infrastructure	250		250					250	
Marlboro Precinct - Drainage and Wetland	235	235						235	
Shared Path Extension - Route 3 The Flats and Route 5 Australian	216				210			21.6	
Botanical Gardens	216				216			216	
Sports Precinct Storage Compound	160	160						160	
Localised Drainage Upgrade	130			130				130	
Ferrari Park - Midland Highway Service Road Parking	100	100						100	
Bridge Renewals	90		90					90	
Skene Centre Road Car Parking	88		88					88	
Aquamoves - Replace 25m Indoor Pool Filtration System	72		72					72	
Merrigum Pool - Sand Filter and Pump	55		55					55	
MacIntosh St & Fitzjohn St - Design	50		50					50	
TOTAL INFRASTRUCTURE	5,468	1,025	605	2,727	1,110	275	0	5,193	0
TOTAL RE-BUDGETED WORKS 2018/2019	6,384	1,222	734	3,318	1,110	275	0	6,109	0
TOTAL CAPITAL WORKS PROGRAM	73,676	33,663	19,697	13,514	6,801	20,707	3,541	49,427	0

5. Financial Performance Indicators

The following table highlights Council's current and projected performance across a range of key financial performance indicators. These indicators provide a useful analysis of Council's financial position and performance and should be used in the context of the organisation's objectives.

te di este a	Management	Notes	A stored	Forecast	Devilent		ic Resourc		Trend
Indicator	Measure	Ž	Actual 2017/18	Actual 2018/19	Budget 2019/20		rojections 2021/22		+/o/-
Operating position									
Adjusted underlying result	Adjusted underlying surplus (deficit) / Adjusted underlying revenue	1	5.0%	1.7%	(2.7%)	2.4%	3.2%	4.1%	+
Liquidity									
Working Capital	Current assets / current liabilities	2	270.0%	249.9%	144.2%	102.8%	134.4%	173.7%	-
Unrestricted cash	Unrestricted cash / current liabilities		164.0%	157.0%	52.0%	22.0%	21.8%	21.5%	-
Obligations									
Loans and borrowings	Interest bearing loans and borrowings / rate revenue	3	25.0%	22.0%	19.5%	20.8%	18.2%	15.7%	ο
Loans and borrowings	Interest and principal repayments on interest bearing loans and borrowings / rate revenue		3.0%	3.1%	2.9%	2.9%	3.1%	3.0%	0
Indebtedness	Non-current liabilities / own source revenue		25.0%	22.4%	20.5%	21.1%	18.9%	16.7%	-
Asset renewal	Asset renewal expenditure / depreciation	4	76.0%	104.7%	69.1%	50.9%	40.7%	60.5%	ο
Stability									
Rates concentration	Rate revenue / adjusted underlying revenue	5	59.0%	60.4%	64.7%	63.2%	63.5%	63.7%	ο
Rates effort	Rate revenue / CIV of rateable properties in the municipality		0.8%	0.8%	0.7%	0.8%	0.8%	0.8%	ο
Efficiency									
Expenditure level	Total expenditure / no. of property assessments		\$3,867	\$4,095	\$4,092	\$4,061	\$4,088	\$4,114	+
Revenue level	Residential rate revenue / No. of residential property assessments		\$1,919	\$1,938	\$1,958	\$1,977	\$1,997	\$2,017	+
Workforce turnover	No. of permanent staff resignations & terminations / average no. of permanent staff for the financial year		11.0%	12.7%	7.4%	7.4%	7.4%	7.4%	+

Key to Forecast Trend:

+ Forecasts improvement in Council's financial performance/financial position indicator

o Forecasts that Council's financial performance/financial position indicator will be steady

- Forecasts deterioration in Council's financial performance/financial position indicator

Notes to indicators

1 Adjusted underlying result – An indicator of the sustainable operating result required to enable Council to continue to provide core services and meet its objectives. 2018/2019 and 2019/2020 results have been impacted by the early receipt of 50% of the 2018/2019 Federal Financial Assistant grant funds in June 2018 and 50% of the 2019/2020 Federal Financial Assistant grant funds in June 2019. Excluding the impact of early receipt of Federal Financial Assistance grants funds, the trend for the Adjusted Underlying Result is increasing, highlighting focus by Council on generating annual operating surplus.

2 Working Capital - The proportion of current liabilities represented by current assets. Working capital is forecast to decrease over the next two years largely due to Councils capital works program.

3 Debt compared to rates - Trend reflects pay back of existing debt along with proposed new borrowings in 2020/2021.

4 Asset renewal - This percentage indicates the extent of Council's renewals against its depreciation charge (an indication of the decline in value of its existing capital assets). A percentage greater than 100 indicates Council is maintaining its existing assets, while a percentage less than 100 means its assets are deteriorating faster than they are being renewed and future capital expenditure will be required to renew assets.

5 Rates concentration - Reflects extent of reliance on rate revenues to fund all of Council's on-going services. Trend indicates Council remains reliant on rate revenue compared to all other revenue sources.

Appendix A: 2019/2020 Fees and Charges Schedule

Fees and charges of a statutory and non-statutory nature which will be charged in respect to various goods and services provided during the 2019/2020 year.

Description of Fees and Charges	720	2018/2019	2019/2020	Variance
	GST	Fee	Fee	
	Y/N	Inc GST	Inc GST	(%)

Discretionary Fees and Charges (Fees and Charges set by Council)

AERODROME - Hangar Sites				
Landing Fee (Commercial/Charter) per tonne	Y	\$ -	\$ 11.00	
Landing Fee (General Aviation) per tonne	Υ	\$ -	\$ 11.00	
Access Fee Charge (Annual - Local Commercial) per tonne	Y	\$ -	\$ 252.00	
Access Fee Charge (Annual - Local Private/Aero Club) per tonne	Υ	\$ -	\$ 190.00	
Parking Charges (Annual - Local Private/Commercial)	Υ	\$ 365.00	\$ 380.00	3.9%
Overdue Payment Fee	Ν	\$ -	\$ 25.00	
AGED AND DISABILITY SERVICES - Shepparton Senior Citizens Centre Hire				
Community - Full day	Y	\$ 143.40	\$ 150.55	4.7%
Community - Half day	Υ	\$ 94.25	\$ 98.95	4.7%
Older person - Full day	Y	\$ 57.20	\$ 60.05	4.7%
Older person - Half day	Y	\$ 39.80	\$ 41.80	4.8%
ANIMALS - Animal Shelter/Pound Fees				
Surrender/Euthanasia Fee	Y	\$ 50.00	\$ 50.00	0.0%
Ranger Fee for Trapping Program - per week	Y	\$ 225.00	\$ 232.00	3.0%
Rehouse Cat	Y	\$ 100.00	\$ 100.00	0.0%
Rehouse Dog 6 months to 7 years	Y	\$ 320.00	\$ 330.00	3.0%
Rehouse Dog 7 years +	Y	\$ 100.00	\$ 100.00	0.0%
Rehouse Dog under 6 months	Y	\$ 412.00	\$ 425.00	3.1%
ANIMALS - Animal Shelter/Pound Fees - Fee Per Day				
Daily Fee - Large animal - per head (horse, cattle)	Y	\$ 40.00	\$ 41.00	2.4%
Daily Fee - Medium animal - per head (sheep, goat, pig)	Y	\$ 11.00	\$ 12.00	8.3%
Daily Fee - Dog or Cat - after first 1 full day	Y	\$ 25.30	\$ 26.00	2.7%
ANIMALS - Animal Shelter/Pound Fees - Release Fee				
Release Fee - Cattle (per head)	Y	\$ 85.00	\$ 88.00	3.4%
Release Fee - Horse (per head)	Y	\$ 215.00	\$ 220.00	2.3%
Release Fee - Registered Dog or Cat - First visit	Y	\$ -	\$ -	
Release Fee - Registered Dog or Cat - Second or subsequent visit	Y	\$ -	\$ 70.40	
Release Fee - Registered Dog or Cat - Second or subsequent visit -	Y	\$ -	\$ 35.20	
Release Fee - Unregistered Animal - Dog or Cat	Y	\$ 90.20	\$ 92.70	2.7%
Release Fee - Unregistered Animal - Dog or Cat - Pensioner	Y	\$ -	\$ 46.20	
ANIMALS - Permits				
Birds Livestock (Lifetime of Animal)	Y	\$ 67.00	\$ 70.00	4.3%
Droving of livestock - Bond (through municipality)	Y	\$ 815.00	\$ 840.00	3.0%
Droving of livestock (through municipality)	Y	\$ 375.00	\$ 386.00	2.8%
Extra Animal Permit (Lifetime of Animal)	Y	\$ 67.00	\$ 70.00	4.3%
Grazing Permit	Ν	\$ 70.00	\$ 70.00	0.0%

GS1 Fee Value Cost Value Cost	Description of Fees and Charges		2018/2019	2019/2020	
Inc CSI Inc CSI Inc CSI Animal Boarding Establishments Y \$ 290.00 \$ 300.00 3.3% Dog Training Establishments Y \$ 290.00 \$ 300.00 3.3% Dog Training Establishments Y \$ 290.00 \$ 300.00 3.3% Dog Training Establishments Y \$ 290.00 \$ 300.00 3.3% Pet Shops Y \$ 290.00 \$ 300.00 3.3% Pott Staff Compared Establishments Y \$ 290.00 \$ 300.00 3.3% Pott Staff Compared Establishments Y \$ 290.00 \$ 300.00 3.3% Pott Staff Staff Staff Staff 200.00 \$ 90.00 3.3% 20 Visit Staff Staff Staff Staff Staff 20.00 Staff 20.30 Staff 20.00 Staff 2.3% 20.00 2.4% 2.3% 2.4%		GST		Fee	Variance
Inimal Boarding Establishments Y § 290.00 § 300.00 3.3% Breeding Establishments Y \$ 290.00 \$ 300.00 3.3% Dog Training Establishments Y \$ 290.00 \$ 300.00 3.3% Pet Shops Y \$ 290.00 \$ 300.00 3.3% Pet Shops Y \$ 290.00 \$ 300.00 3.3% Pott Sin Group Sim Pass Y \$ 290.00 \$ 300.00 3.3% 20 Visit Sunday Group Swim Pass Y \$ 255.00 262.50 2.4% 20 Visit Child Swim Pass Y \$ 96.00 \$ 99.00 2.4% 20 Visit Pension Child Swim Pass Y \$ 66.150 2.4% 2.4% 20 Visit Pension Child Swim Pass Y \$ 61.50 2.4% 2.4% 20 Visit Swim Club Pass Y \$ 61.50 2.4% 2.4% 2.4% 2.4% 2.4%		Y/N	Inc GST	Inc GST	(%)
Breeding Establishment (per 5 animals over 3 months of age, male or Y \$ 290.00 \$ 300.00 3.3% Dog Training Establishments Y \$ 290.00 \$ 300.00 3.3% Pet Shops Y \$ 290.00 \$ 300.00 3.3% Foster Carer Registration (per person, expires 10 April each year) Y \$ > \$ 300.00 AQUATIC FACILITIES - Aquamoves Aquatic Entry T \$ 20.50.0 \$ 26.50 2.9% 20 Visit Group Swim Pass Y \$ 184.50 \$ 189.00 2.4% 20 Visit Hendy Group Swim Pass Y \$ 66.00 \$ 9.00 3.0% 20 Visit Hension Adult Swim Pass Y \$ 61.50 2.4% 2.0% 100.50 2.9% 20 Visit Shower Pass Y \$ 102.00 \$ 105.00 2.9% 20 Visit Sim Vin Pass Y \$ 115.00 \$ 160.50 2.9% 20 Visit Sim Child Swim Pass Y </td <td>ANIMALS - Premise Registrations - Domestic Animal Act 1994</td> <td></td> <td></td> <td></td> <td></td>	ANIMALS - Premise Registrations - Domestic Animal Act 1994				
Dog Training Establishments Y \$ 290.00 \$ 300.00 3.3% Pet Shops Y \$ 200.00 \$ 300.00 3.3% Poster Carer Registration (per person, expires 10 April each year) Y \$ </td <td>Animal Boarding Establishments</td> <td>Y</td> <td>\$ 290.00</td> <td>\$ 300.00</td> <td>3.3%</td>	Animal Boarding Establishments	Y	\$ 290.00	\$ 300.00	3.3%
Pet Shops Y S 290.00 S 300.00 3.3% Foster Carer Registration (per person, expires 10 April each year) Y \$ - 5 - Animal Shelter (other than Council operated facility) Y \$ - \$ 300.00 AQUATIC FACILITIES - Aquamoves Aquatic Entry - - 5 300.00 20 Visit Group Swim Pass Y \$ 95.00 \$ 262.50 2.9% 20 Visit Adult Swim Pass Y \$ 96.00 \$ 64.50 2.3% 20 Visit Pension Adult Swim Pass Y \$ 97.50 \$ 100.50 3.0% 20 Visit Pension Child Swim Pass Y \$ 60.00 \$ 61.50 2.4% 20 Visit Pension Child Swim Pass Y \$ 102.00 \$ 165.00 2.9% 20 Visit Swim/Spa/Sauna Pass Y \$ 110.50 \$ 63.00 2.4% 20 Visit Swim Club Pass Y \$ 115.00 \$ 43.0 2.3% <td>Breeding Establishment (per 5 animals over 3 months of age, male or</td> <td>Y</td> <td>\$ 290.00</td> <td>\$ 300.00</td> <td>3.3%</td>	Breeding Establishment (per 5 animals over 3 months of age, male or	Y	\$ 290.00	\$ 300.00	3.3%
Foster Carer Registration (per person, expires 10 April each year) Y S S - Animal Shelter (other than Council operated facility) Y S - S 300.00 20 Visit diroup Swim Pass Y S 262.50 2.9% 20 Visit diroup Swim Pass Y S 184.50 S 262.50 2.9% 20 Visit diroup Swim Pass Y S 66.00 S 99.00 3.0% 20 Visit Child Swim Pass Y S 66.00 S 61.50 2.4% 20 Visit Pension Child Swim Pass Y S 63.00 S 61.50 2.8% 20 Visit Pension Child Swim Pass Y S 97.50 S 100.50 3.0% 20 Visit Swim Club Pass Y S 91.50 S 63.00 2.4% 20 Visit Swim Club Pass Y S 91.50 S 63.00 2.9% 20 Visit Swim Club Pass Y S 91.50 S 63.00 2.9% 20	Dog Training Establishments	Y	\$ 290.00	\$ 300.00	3.3%
Animal Shelter (other than Council operated facility) Y S - S 300.00 AQUATIC FACILITIES - Aquamoves Aquatic Entry 20 255.00 \$ 262.50 2.9% 20 Visit Sunday Group Swim Pass Y \$ 184.50 \$ 189.00 2.4% 20 Visit Adult Swim Pass Y \$ 96.00 \$ 99.00 3.0% 20 Visit Hydro Swim Pass Y \$ 96.00 \$ 64.50 2.3% 20 Visit Pension Adult Swim Pass Y \$ 97.50 \$ 100.50 3.0% 20 Visit Pension Child Swim Pass Y \$ 102.00 \$ 61.50 2.4% 20 Visit Swim Club Pass Y \$ 102.00 \$ 16.50 2.8% 20 Visit Swim Pass Y \$ 91.50 \$ 94.50 3.2% 20 Visit Swim Pass Y \$ 160.00 2.8% 2.00 0.0% 20 Visit Swim Pass Y \$ 91.50 \$ <td>Pet Shops</td> <td>Y</td> <td>\$ 290.00</td> <td>\$ 300.00</td> <td>3.3%</td>	Pet Shops	Y	\$ 290.00	\$ 300.00	3.3%
AQUATIC FACILITIES - Aquamoves Aquatic Entry 20 Visit Group Swim Pass Y \$ 255.00 \$ 262.00 2.9% 20 Visit Group Swim Pass Y \$ 184.50 \$ 189.00 2.4% 20 Visit Adult Swim Pass Y \$ 96.00 \$ 99.00 3.0% 20 Visit Housd Swim Pass Y \$ 63.00 \$ 99.00 3.0% 20 Visit Hydro Swim Pass Y \$ 60.00 \$ 64.50 2.3% 20 Visit Pension Adult Swim Pass Y \$ 60.00 \$ 61.50 2.4% 20 Visit Pension Child Swim Pass Y \$ 39.75 \$ 40.50 1.9% 20 Visit Pension FSwim/Spa/Sauna Pass Y \$ 61.50 2.6% 2.4% 20 Visit Shower Pass Y \$ 1160.00 \$ 160.50 2.8% 20 Visit Swim Club Pass Y \$ 156.00 \$ 160.50 2.8% 20 Visit Swim Club Pass Y \$ 1160.50 2.8% 2.4% 20 Visit Swim Club Pass Y \$ 10.70 \$ 94.50 3.0% 20 Visit Swim SuparSauna Y \$ 64.00 \$ 10.	Foster Carer Registration (per person, expires 10 April each year)	Y	\$ -	\$ -	
20 Visit Group Swim Pass Y \$ 255.00 \$ 262.50 2.9% 20 Visit Sunday Group Swim Pass Y \$ 184.50 \$ 189.00 2.4% 20 Visit Alult Swim Pass Y \$ 96.00 \$ 99.00 3.0% 20 Visit Alult Swim Pass Y \$ 96.00 \$ 64.50 2.3% 20 Visit Pension Adult Swim Pass Y \$ 66.00 \$ 16.50 2.4% 20 Visit Pension Adult Swim Pass Y \$ 30.00 \$ 61.50 2.4% 20 Visit Pension Child Swim Pass Y \$ 61.50 2.4% 2.4% 20 Visit Swim/Spa/Sauna Pass Y \$ 91.50 \$ 94.50 3.2% 20 Visit Swim/Spa/Sauna Pass Y \$ 160.00 \$ 160.50 2.6% 3.0% Adurt Swim Y \$ 91.50 \$ 94.50 3.0% 3.0% Adult Swim/Spa/Sauna Pass Y \$ 10.40 \$ 10.6.00 2.9% 6.00 3.0% Adult Swim 3.0%	Animal Shelter (other than Council operated facility)	Y	\$ -	\$ 300.00	
20 Visit Sunday Group Swim Pass Y \$ 184.50 \$ 189.00 2.4% 20 Visit Adult Swim Pass Y \$ 96.00 \$ 99.00 3.0% 20 Visit Hydro Swim Pass Y \$ 97.50 \$ 100.50 3.0% 20 Visit Pension Adult Swim Pass Y \$ 97.50 \$ 100.50 3.0% 20 Visit Pension Adult Swim Pass Y \$ 97.50 \$ 100.50 2.4% 20 Visit Pensioner Swim/Spa/Sauna Pass Y \$ 102.00 \$ 105.00 2.9% 20 Visit Swim Club Pass Y \$ 115.00 \$ 94.50 3.2% 20 Visit Swim Club Pass Y \$ 115.00 \$ 160.50 2.8% 20 Visit Swim Club Pass Y \$ 115.00 \$ 160.50 2.8% 20 Visit Swim Club Pass Y \$ 115.00 \$ 13.00 2.9% 20 Visit Swim N/Spa/Sauna Pass Y \$ 10.40 \$	AQUATIC FACILITIES - Aquamoves Aquatic Entry				
20 Visit Adult Swim Pass Y \$ 96.00 \$ 99.00 3.0% 20 Visit Hydro Swim Pass Y \$ 63.00 \$ 64.50 2.3% 20 Visit Hydro Swim Pass Y \$ 97.50 \$ 100.50 3.0% 20 Visit Pension Adult Swim Pass Y \$ 60.00 \$ 61.50 2.4% 20 Visit Pension Adult Swim Pass Y \$ 102.00 \$ 105.00 2.9% 20 Visit Shower Pass Y \$ 61.50 \$ 63.00 2.4% 20 Visit Swim Club Pass Y \$ 91.50 \$ 94.50 3.2% 20 Visit Swim Club Pass Y \$ 11.20 \$ 63.00 2.9% 20 Visit Swim Club Pass Y \$ 11.20 \$ 63.00 2.9% 20 Visit Swim Club Pass Y \$ 10.70 \$ 94.50 3.0% 20 Visit Swim Club Pass Y \$ 10.40 \$ 10.70 2.8% <td>20 Visit Group Swim Pass</td> <td>Y</td> <td>255.00</td> <td>\$ 262.50</td> <td>2.9%</td>	20 Visit Group Swim Pass	Y	255.00	\$ 262.50	2.9%
ZO Visit Child Swim Pass Y \$ 63.00 \$ 64.50 2.3% 20 Visit Pension Adult Swim Pass Y \$ 97.05 \$ 100.50 3.0% 20 Visit Pension Adult Swim Pass Y \$ 60.00 \$ 61.50 2.4% 20 Visit Pension Child Swim Pass Y \$ 39.75 \$ 40.50 1.9% 20 Visit Pensioner Swim/Spa/Sauna Pass Y \$ 61.50 \$ 63.00 2.4% 20 Visit Swim/Spa/Sauna Pass Y \$ 156.00 \$ 160.50 2.8% 20 Visit Swim/Spa/Sauna Pass Y \$ 156.00 \$ 160.50 2.8% 20 Visit Swim/Spa/Sauna Y \$ 156.00 \$ 10.00 2.9% 6 Week Full Centre School of Rural Health Y \$ 10.10 \$ 9.4.50 3.0% Adult Swim Pas 2.00 \$ 2.00 0.0% 3.0% Adult Swim Y \$ 10.10 \$ 10.70	20 Visit Sunday Group Swim Pass	Y	\$ 184.50	\$ 189.00	2.4%
20 Visit Hydro Swim Pass Y \$ 97.50 \$ 100.50 3.0% 20 Visit Pension Adult Swim Pass Y \$ 60.00 \$ 61.50 2.4% 20 Visit Pension Child Swim Pass Y \$ 39.75 \$ 40.50 1.9% 20 Visit Pensioner Swim/Spa/Sauna Pass Y \$ 102.00 \$ 105.00 2.9% 20 Visit Shower Pass Y \$ 61.50 \$ 63.00 2.4% 20 Visit Swim/Spa/Sauna Pass Y \$ 91.50 \$ 94.50 3.2% 20 Visit Swim/Spa/Sauna Pass Y \$ 61.20 \$ 63.00 2.9% 4 Week Full Centre School of Rural Health Y \$ 91.70 \$ 94.50 3.0% Adult Swim Pe \$ 0.400 \$ 10.60 3.0% Adult Swim Y \$ 64.00 \$ 6.60 3.0% Adult Swim Y \$ 61.00 \$ 6.30 3.2% <td>20 Visit Adult Swim Pass</td> <td>Y</td> <td>\$ 96.00</td> <td>\$ 99.00</td> <td>3.0%</td>	20 Visit Adult Swim Pass	Y	\$ 96.00	\$ 99.00	3.0%
20 Visit Pension Adult Swim Pass Y \$ 60.00 \$ 61.50 2.4% 20 Visit Pension Child Swim Pass Y \$ 30.75 \$ 40.50 1.9% 20 Visit Pension Child Swim Pass Y \$ 61.50 \$ 63.00 2.9% 20 Visit Shower Pass Y \$ 61.50 \$ 63.00 2.4% 20 Visit Swim Club Pass Y \$ 91.50 \$ 94.50 3.2% 20 Visit Swim Club Pass Y \$ 161.60.50 \$ 160.50 2.8% 40 Week Full Centre School of Rural Health Y \$ 61.20 \$ 63.00 Adult Swim/Spa/Sauna Y \$ 64.04 \$ 66.00 3.0% Adult Swim/Spa/Sauna Y \$ 10.40 \$ 10.70 2.8% Child Swim Sim Glub Y \$ 6.40 \$ 6.60 3.0% Child Swim Sim Sim Fee 3.75 \$ 3.60 2.8% Child Swim Sim Sim Fee \$ 5.00 \$	20 Visit Child Swim Pass	Y	\$ 63.00	\$ 64.50	2.3%
20 Visit Pension Child Swim Pass Y \$ 39.75 \$ 40.50 1.9% 20 Visit Pensioner Swim/Spa/Sauna Pass Y \$ 161.50 \$ 63.00 2.9% 20 Visit Shower Pass Y \$ 161.50 \$ 63.00 2.4% 20 Visit Swim Club Pass Y \$ 91.50 \$ 94.50 3.2% 20 Visit Swim/Spa/Sauna Pass Y \$ 156.00 \$ 160.50 2.8% 20 Week Full Centre School of Rural Health Y \$ 91.70 \$ 94.50 3.0% Adult Swim Y \$ 10.40 \$ 10.70 2.8% Contrainty Group Adult Swim Y \$ 4.20 \$ 4.30 2.3% Community Group Adult Swim Y \$ 4.20 \$ 4.30 2.3% Community Group Hydro Pool Y \$ 5.40 \$ 5.60 3.6% Comporate - 20% 1 unit DD Y \$ 3.50 \$ 3.60	20 Visit Hydro Swim Pass	Y	\$ 97.50	\$ 100.50	3.0%
20 Visit Pensioner Swim/Spa/Sauna Pass Y \$ 102.00 \$ 105.00 2.9% 20 Visit Shower Pass Y \$ 61.50 \$ 63.00 2.4% 20 Visit Swim/Spa/Sauna Pass Y \$ 91.50 \$ 94.50 3.2% 20 Visit Swim/Spa/Sauna Pass Y \$ 156.00 \$ 160.50 2.8% 4 Week Full Centre School of Rural Health Y \$ 61.20 \$ 63.00 2.9% 6 Week Full Centre School of Rural Health Y \$ 64.00 \$ 6.60 3.0% Adult Swim Y \$ 64.00 \$ 6.60 3.0% Adult Swim/Spa/Sauna Y \$ 10.40 \$ 10.70 2.8% Community Group Adult Swim Y \$ 6.10 \$ 6.30 3.2% Community Group Adult Swim Y \$ 5.40 \$ 5.60 3.6% Community Group Lhidd Swim Y \$ 5.50 \$ 5.70	20 Visit Pension Adult Swim Pass	Y	\$ 60.00	\$ 61.50	2.4%
20 Visit Shower Pass Y \$ 61.50 \$ 63.00 2.4% 20 Visit Swim Club Pass Y \$ 91.50 \$ 94.50 3.2% 20 Visit Swim/Spa/Sauna Pass Y \$ 156.00 \$ 160.50 2.8% 20 Week Full Centre School of Rural Health Y \$ 91.70 \$ 94.50 3.0% Admitssion Fee Y \$ 2.00 \$ 2.00 0.0% Adult Swim/Spa/Sauna Y \$ 6.40 \$ 6.60 3.0% Adult Swim/Spa/Sauna Y \$ 10.40 \$ 10.70 2.8% Child Swim Y \$ 6.10 \$ 6.30 3.2% Community Group Adult Swim Y \$ 5.40 \$ 5.60 3.6% Community Group Child Swim Y \$ 3.50 \$ 3.60 2.8% Corporate - 20% 1 unit DD Y \$ 3.60 2.8% 2.9% 2.750 \$	20 Visit Pension Child Swim Pass	Y	\$ 39.75	\$ 40.50	1.9%
20 Visit Swim Club Pass Y \$ 91.50 \$ 94.50 3.2% 20 Visit Swim/Spa/Sauna Pass Y \$ 156.00 \$ 160.50 2.8% 4 Week Full Centre School of Rural Health Y \$ 91.70 \$ 94.50 3.0% Admission Fee Y \$ 2.00 \$ 2.00 0.0% Adult Swim Y \$ 6.40 \$ 6.60 3.0% Adult Swim/Spa/Sauna Y \$ 10.40 \$ 10.70 2.8% Child Swim Y \$ 6.10 \$ 6.30 3.2% Community Group Adult Swim Y \$ 5.40 \$ 5.60 3.6% Community Group Child Swim Y \$ 5.50 \$ 5.70 3.5% Community Group Jobun/Spa/Sauna Y \$ 8.80 \$ 9.00 2.2% Corporate - 20% 1 unit DD Y \$ 37.20 \$ 38.30 2.9% <t< td=""><td>20 Visit Pensioner Swim/Spa/Sauna Pass</td><td>Y</td><td>\$ 102.00</td><td>\$ 105.00</td><td>2.9%</td></t<>	20 Visit Pensioner Swim/Spa/Sauna Pass	Y	\$ 102.00	\$ 105.00	2.9%
20 Visit Swim/Spa/Sauna Pass Y \$ 156.00 \$ 160.50 2.8% 4 Week Full Centre School of Rural Health Y \$ 61.20 \$ 63.00 2.9% 6 Week Full Centre School of Rural Health Y \$ 91.70 \$ 94.50 3.0% Admission Fee Y \$ 2.00 \$ 2.00 0.0% Adult Swim Y \$ 6.40 \$ 6.60 3.0% Adult Swim Y \$ 6.40 \$ 6.60 3.0% Adult Swim/Spa/Sauna Y \$ 4.20 \$ 4.30 2.3% Community Group Adult Swim Y \$ 5.40 \$ 5.60 3.2% Community Group Child Swim Y \$ 3.50 \$ 3.60 2.8% Corporate - 20% 1 unit DD Y \$ 3.50 \$ 3.70 3.5% Corporate - 20% 2 unit DD Y \$ 37.20 \$ 38.30 2.9%	20 Visit Shower Pass	Y	\$ 61.50	\$ 63.00	2.4%
4 Week Full Centre School of Rural Health Y \$ 61.20 \$ 63.00 2.9% 6 Week Full Centre School of Rural Health Y \$ 91.70 \$ 94.50 3.0% Admission Fee Y \$ 2.00 \$ 2.00 0.0% Adult Swim Y \$ 6.40 \$ 6.60 3.0% Adult Swim/Spa/Sauna Y \$ 10.40 \$ 10.70 2.8% Child Swim Y \$ 4.10 \$ 6.30 3.2% Community Group Adult Swim Y \$ 5.40 \$ 5.60 3.6% Community Group Hydro Pool Y \$ 3.50 \$ 3.60 2.8% Corporate - 20% 1 unit DD Y \$ 3.50 \$ 3.60 2.8% Corporate - 20% 2 unit DD Y \$ 3.50 \$ 3.60 2.8% Corporate - 20% 3 unit DD Y \$ 33.60 3.9% 2.9% 2.750 2.9%	20 Visit Swim Club Pass	Y	\$ 91.50	\$ 94.50	3.2%
6 Week Full Centre School of Rural Health Y \$ 91.70 \$ 94.50 3.0% Admission Fee Y \$ 2.00 \$ 2.00 0.0% Adult Swim Y \$ 6.40 \$ 6.60 3.0% Adult Swim/Spa/Sauna Y \$ 10.40 \$ 10.70 2.8% Child Swim Y \$ 6.10 \$ 6.30 3.2% Community Group Adult Swim Y \$ 5.60 3.6% 5.60 3.6% Community Group Adult Swim Y \$ 5.50 \$ 5.70 3.5% Community Group Mydro Pool Y \$ 5.50 \$ 5.70 3.5% Community Group/Swim/Spa/Sauna Y \$ 8.80 \$ 9.00 2.2% Corporate - 20% 1 unit DD Y \$ 37.00 \$ 38.30 2.9% Corporate - 20% 3 unit DD Y \$ 43.70 \$ 45.00 2.9%	20 Visit Swim/Spa/Sauna Pass	Y	\$ 156.00	\$ 160.50	2.8%
Admission Fee Y \$ 2.00 \$ 2.00 0.0% Adult Swim Y \$ 6.40 \$ 6.60 3.0% Adult Swim/Spa/Sauna Y \$ 10.40 \$ 10.70 2.8% Child Swim Y \$ 4.20 \$ 4.30 2.3% Swim Club Y \$ 6.10 \$ 6.30 3.2% Community Group Adult Swim Y \$ 5.40 \$ 5.60 3.6% Community Group Hydro Pool Y \$ 5.50 \$ 5.70 3.5% Corporate - 20%1 unit DD Y \$ 30.60 \$ 31.50 2.9% Corporate - 20%2 unit DD Y \$ 37.20 \$ 38.30 2.9% Corporate - 20%3 unit DD Y \$ 37.20 \$ 38.30 2.9% Corporate - 30%1 unit DD Y \$ 37.20 \$ 38.30 2.9% Corporate - 30%3 unit DD Y	4 Week Full Centre School of Rural Health	Y	\$ 61.20	\$ 63.00	2.9%
Adult Swim Y \$ 6.40 \$ 6.60 3.0% Adult Swim/Spa/Sauna Y \$ 10.40 \$ 10.70 2.8% Child Swim Y \$ 4.20 \$ 4.30 2.3% Swim Club Y \$ 6.10 \$ 6.30 3.2% Community Group Adult Swim Y \$ 5.40 \$ 5.60 3.6% Community Group Hydro Pool Y \$ 3.50 \$ 3.60 2.8% Community Group/Swim/Spa/Sauna Y \$ 8.80 \$ 9.00 2.2% Corporate - 20% 1 unit DD Y \$ 30.60 \$ 31.50 2.9% Corporate - 20% 2 unit DD Y \$ 37.20 \$ 38.30 2.9% Corporate - 30% 1 unit DD Y \$ 37.00 \$ 38.30 2.9% Corporate - 30% 2 unit DD Y \$ 32.60 \$ 33.60 3.0% Corporate - 40% 1 unit	6 Week Full Centre School of Rural Health	Y	\$ 91.70	\$ 94.50	3.0%
Adult Swim/Spa/Sauna Y \$ 10.40 \$ 10.70 2.8% Child Swim Y \$ 4.20 \$ 4.30 2.3% Swim Club Y \$ 6.10 \$ 6.30 3.2% Community Group Adult Swim Y \$ 5.40 \$ 5.60 3.6% Community Group Adult Swim Y \$ 5.50 \$ 5.70 3.5% Community Group Hydro Pool Y \$ 5.50 \$ 5.70 3.5% Comporte - 20% 1 unit DD Y \$ 30.60 \$ 31.50 2.9% Corporate - 20% 2 unit DD Y \$ 33.60 3.0% 2.0% Corporate - 30% 2 unit DD Y \$ 45.00 2.9% 2.60 \$ 33.60 3.0% Corporate - 30% 2 unit DD Y \$ 26.70 \$ 27.50 2.9% Corporate - 30% 3 unit DD Y \$ 32.60 \$ 33.60 3.0% <tr< td=""><td>Admission Fee</td><td>Y</td><td>\$ 2.00</td><td>\$ 2.00</td><td>0.0%</td></tr<>	Admission Fee	Y	\$ 2.00	\$ 2.00	0.0%
Child Swim Y \$ 4.20 \$ 4.30 2.3% Swim Club Y \$ 6.10 \$ 6.30 3.2% Community Group Adult Swim Y \$ 5.40 \$ 5.60 3.6% Community Group Hydro Pool Y \$ 5.50 \$ 3.60 2.8% Community Group Hydro Pool Y \$ 5.50 \$ 5.70 3.5% Community Group Hydro Pool Y \$ 8.80 \$ 9.00 2.2% Corporate - 20% 2 unit DD Y \$ 30.60 \$ 31.50 2.9% Corporate - 20% 2 unit DD Y \$ 37.20 \$ 38.30 2.9% Corporate - 30% 1 unit DD Y \$ 26.70 \$ 27.50 2.9% Corporate - 30% 2 unit DD Y \$ 32.60 \$ 33.60 3.0% Corporate - 30% 3 unit DD Y \$ 22.90 \$ 23.60 3.0% Corpo	Adult Swim	Y	\$ 6.40	\$ 6.60	3.0%
Swim Club Y \$ 6.10 \$ 6.30 3.2% Community Group Adult Swim Y \$ 5.40 \$ 5.60 3.6% Community Group Child Swim Y \$ 3.50 \$ 3.60 2.8% Community Group Hydro Pool Y \$ 5.50 \$ 5.70 3.5% Community Group/Swim/Spa/Sauna Y \$ 8.80 \$ 9.00 2.2% Corporate - 20% 1 unit DD Y \$ 30.60 \$ 31.50 2.9% Corporate - 20% 2 unit DD Y \$ 37.20 \$ 38.30 2.9% Corporate - 30% 1 unit DD Y \$ 43.70 \$ 45.00 2.9% Corporate - 30% 1 unit DD Y \$ 32.60 \$ 33.60 3.0% Corporate - 30% 2 unit DD Y \$ 26.70 \$ 27.50 2.9% Corporate - 40% 3 unit DD Y \$ 32.60 \$ 33.80 3.0% <	Adult Swim/Spa/Sauna	Y	\$ 10.40	\$ 10.70	2.8%
Community Group Adult Swim Y \$ 5.40 \$ 5.60 3.6% Community Group Child Swim Y \$ 3.50 \$ 3.60 2.8% Community Group Hydro Pool Y \$ 5.50 \$ 5.70 3.5% Community Group/Swim/Spa/Sauna Y \$ 8.80 \$ 9.00 2.2% Corporate - 20% 1 unit DD Y \$ 30.60 \$ 31.50 2.9% Corporate - 20% 2 unit DD Y \$ 37.20 \$ 38.30 2.9% Corporate - 30% 1 unit DD Y \$ 43.70 \$ 45.00 2.9% Corporate - 30% 2 unit DD Y \$ 32.60 \$ 33.60 3.0% Corporate - 30% 3 unit DD Y \$ 32.60 \$ 33.60 3.0% Corporate - 40% 1 unit DD Y \$ 32.60 \$ 3.60 3.0% Corporate - 40% 2 unit DD Y \$ 22.90 \$ 23.60 3.0% <td>Child Swim</td> <td>Y</td> <td>\$ 4.20</td> <td>\$ 4.30</td> <td>2.3%</td>	Child Swim	Y	\$ 4.20	\$ 4.30	2.3%
Community Group Child SwimY\$3.50\$3.602.8%Community Group Hydro PoolY\$5.50\$5.703.5%Community Group/Swim/Spa/SaunaY\$8.80\$9.002.2%Corporate - 20% 1 unit DDY\$30.60\$31.502.9%Corporate - 20% 2 unit DDY\$37.20\$38.302.9%Corporate - 20% 3 unit DDY\$43.70\$45.002.9%Corporate - 30% 1 unit DDY\$32.60\$33.603.0%Corporate - 30% 2 unit DDY\$32.60\$33.603.0%Corporate - 30% 2 unit DDY\$38.20\$39.352.9%Corporate - 30% 2 unit DDY\$38.20\$39.352.9%Corporate - 40% 1 unit DDY\$32.60\$3.0%Corporate - 40% 1 unit DDY\$22.90\$23.603.0%Corporate - 40% 2 unit DDY\$32.80\$33.803.0%Corporate - 40% 3 unit DDY\$27.90\$28.702.8%Corporate - 50% 1 unit DDY\$32.80\$33.803.0%Corporate - 50% 2 unit DDY\$23.30\$24.002.9%Corporate - 50% 3 unit DDY\$27.30\$28.102.8%Corporate - 50% 3 unit DDY\$30.00\$50.000.0% <td>Swim Club</td> <td>Y</td> <td>\$ 6.10</td> <td>\$ 6.30</td> <td>3.2%</td>	Swim Club	Y	\$ 6.10	\$ 6.30	3.2%
Community Group Hydro PoolY\$5.50\$5.703.5%Community Group/Swim/Spa/SaunaY\$8.80\$9.002.2%Corporate - 20% 1 unit DDY\$30.60\$31.502.9%Corporate - 20% 2 unit DDY\$37.20\$38.302.9%Corporate - 20% 3 unit DDY\$43.70\$45.002.9%Corporate - 30% 1 unit DDY\$26.70\$27.502.9%Corporate - 30% 2 unit DDY\$32.60\$33.603.0%Corporate - 30% 3 unit DDY\$32.60\$33.603.0%Corporate - 40% 1 unit DDY\$22.90\$23.603.0%Corporate - 40% 1 unit DDY\$22.90\$23.603.0%Corporate - 40% 3 unit DDY\$22.90\$28.702.8%Corporate - 40% 2 unit DDY\$27.90\$28.702.8%Corporate - 40% 3 unit DDY\$32.80\$33.803.0%Corporate - 50% 1 unit DDY\$27.30\$28.102.8%Corporate - 50% 3 unit DDY\$27.30\$28.102.8%Corporate - 50% 3 unit DDY\$27.30\$28.102.8%Corporate - 50% 3 unit DDY\$50.000.0%62.9%Corporate - 50% 3 unit DDY\$27.30\$28.10 <td< td=""><td>Community Group Adult Swim</td><td>Y</td><td>\$ 5.40</td><td>\$ 5.60</td><td>3.6%</td></td<>	Community Group Adult Swim	Y	\$ 5.40	\$ 5.60	3.6%
Community Group/Swim/Spa/Sauna Y \$ 8.80 \$ 9.00 2.2% Corporate - 20% 1 unit DD Y \$ 30.60 \$ 31.50 2.9% Corporate - 20% 2 unit DD Y \$ 37.20 \$ 38.30 2.9% Corporate - 20% 3 unit DD Y \$ 43.70 \$ 45.00 2.9% Corporate - 30% 1 unit DD Y \$ 26.70 \$ 27.50 2.9% Corporate - 30% 2 unit DD Y \$ 32.60 \$ 33.60 3.0% Corporate - 30% 3 unit DD Y \$ 38.20 \$ 39.35 2.9% Corporate - 40% 1 unit DD Y \$ 38.20 \$ 33.60 3.0% Corporate - 40% 2 unit DD Y \$ 22.90 \$ 23.60 3.0% Corporate - 40% 3 unit DD Y \$ 27.90 \$ 28.70 2.8% Corporate - 50% 1 unit DD Y \$ 19.70 3.0% 20.00 2	Community Group Child Swim	Y	\$ 3.50	\$ 3.60	2.8%
Corporate - 20% 1 unit DDY\$30.60\$31.502.9%Corporate - 20% 2 unit DDY\$37.20\$38.302.9%Corporate - 20% 3 unit DDY\$43.70\$45.002.9%Corporate - 30% 1 unit DDY\$26.70\$27.502.9%Corporate - 30% 2 unit DDY\$32.60\$33.603.0%Corporate - 30% 3 unit DDY\$38.20\$39.352.9%Corporate - 40% 1 unit DDY\$22.90\$23.603.0%Corporate - 40% 1 unit DDY\$27.90\$28.702.8%Corporate - 40% 2 unit DDY\$27.90\$28.702.8%Corporate - 40% 3 unit DDY\$32.80\$33.803.0%Corporate - 50% 1 unit DDY\$19.10\$19.703.0%Corporate - 50% 2 unit DDY\$23.30\$24.002.9%Corporate - 50% 3 unit DDY\$27.30\$28.102.8%Direct Debit Joining FeeY\$50.000.0%60.0%General - 1 unit DDY\$32.15\$330.802.9%General - 1 unit 3 monthsY\$\$596.35\$614.302.9%General - 1 unit 12 monthsY\$\$\$944.302.9%	Community Group Hydro Pool	Y	\$ 5.50	\$ 5.70	3.5%
Corporate - 20% 2 unit DDY\$37.20\$38.302.9%Corporate - 20% 3 unit DDY\$43.70\$45.002.9%Corporate - 30% 1 unit DDY\$26.70\$27.502.9%Corporate - 30% 2 unit DDY\$32.60\$33.603.0%Corporate - 30% 3 unit DDY\$38.20\$39.352.9%Corporate - 40% 1 unit DDY\$22.90\$23.603.0%Corporate - 40% 3 unit DDY\$27.90\$28.702.8%Corporate - 40% 3 unit DDY\$27.90\$28.702.8%Corporate - 40% 3 unit DDY\$32.80\$33.803.0%Corporate - 50% 1 unit DDY\$19.10\$19.703.0%Corporate - 50% 2 unit DDY\$23.30\$24.002.9%Corporate - 50% 3 unit DDY\$27.30\$28.102.8%Direct Debit Joining FeeY\$50.00\$50.000.0%General - 1 unit DDY\$38.20\$39.403.0%General - 1 unit 3 monthsY\$\$96.35\$614.302.9%General - 1 unit 2 monthsY\$\$916.80\$\$944.302.9%	Community Group/Swim/Spa/Sauna	Y	\$ 8.80	\$ 9.00	2.2%
Corporate - 20% 3 unit DDY\$43.70\$45.002.9%Corporate - 30% 1 unit DDY\$26.70\$27.502.9%Corporate - 30% 2 unit DDY\$32.60\$33.603.0%Corporate - 30% 3 unit DDY\$38.20\$39.352.9%Corporate - 40% 1 unit DDY\$22.90\$23.603.0%Corporate - 40% 2 unit DDY\$22.90\$23.603.0%Corporate - 40% 2 unit DDY\$22.90\$28.702.8%Corporate - 40% 3 unit DDY\$32.80\$33.803.0%Corporate - 50% 1 unit DDY\$19.10\$19.703.0%Corporate - 50% 2 unit DDY\$23.30\$24.002.9%Corporate - 50% 3 unit DDY\$27.30\$28.102.8%Direct Debit Joining FeeY\$50.000.0%60.0%General - 1 unit DDY\$32.15\$33.802.9%General - 1 unit 3 monthsY\$596.35\$614.302.9%General - 1 unit 12 monthsY\$916.80\$944.302.9%	Corporate - 20% 1 unit DD	Y	\$ 30.60	\$ 31.50	2.9%
Corporate - 30% 1 unit DDY\$26.70\$27.502.9%Corporate - 30% 2 unit DDY\$32.60\$33.603.0%Corporate - 30% 3 unit DDY\$38.20\$39.352.9%Corporate - 40% 1 unit DDY\$22.90\$23.603.0%Corporate - 40% 2 unit DDY\$27.90\$28.702.8%Corporate - 40% 2 unit DDY\$32.80\$33.803.0%Corporate - 40% 3 unit DDY\$32.80\$33.803.0%Corporate - 50% 1 unit DDY\$19.10\$19.703.0%Corporate - 50% 2 unit DDY\$23.30\$24.002.9%Corporate - 50% 3 unit DDY\$27.30\$28.102.8%Direct Debit Joining FeeY\$50.00\$50.000.0%General - 1 unit DDY\$38.20\$39.403.0%General - 1 unit DDY\$32.15\$330.802.9%General - 1 unit 2 monthsY\$596.35\$614.302.9%General - 1 unit 12 monthsY\$916.80\$944.302.9%	Corporate - 20% 2 unit DD	Y	\$ 37.20	\$ 38.30	2.9%
Corporate - 30% 2 unit DDY\$32.60\$33.603.0%Corporate - 30% 3 unit DDY\$38.20\$39.352.9%Corporate - 40% 1 unit DDY\$22.90\$23.603.0%Corporate - 40% 2 unit DDY\$27.90\$28.702.8%Corporate - 40% 3 unit DDY\$32.80\$33.803.0%Corporate - 40% 3 unit DDY\$32.80\$33.803.0%Corporate - 50% 1 unit DDY\$19.10\$19.703.0%Corporate - 50% 2 unit DDY\$23.30\$24.002.9%Corporate - 50% 3 unit DDY\$27.30\$28.102.8%Direct Debit Joining FeeY\$50.00\$50.000.0%General - 1 unit DDY\$38.20\$39.403.0%General - 1 unit 3 monthsY\$596.35\$614.302.9%General - 1 unit 12 monthsY\$916.80\$944.302.9%	Corporate - 20% 3 unit DD	Y	\$ 43.70	\$ 45.00	2.9%
Corporate - 30% 3 unit DDY\$38.20\$39.352.9%Corporate - 40% 1 unit DDY\$22.90\$23.603.0%Corporate - 40% 2 unit DDY\$27.90\$28.702.8%Corporate - 40% 3 unit DDY\$32.80\$33.803.0%Corporate - 50% 1 unit DDY\$19.10\$19.703.0%Corporate - 50% 2 unit DDY\$23.30\$24.002.9%Corporate - 50% 3 unit DDY\$27.30\$28.102.8%Direct Debit Joining FeeY\$50.00\$50.000.0%General - 1 unit DDY\$38.20\$39.403.0%General - 1 unit 3 monthsY\$596.35\$614.302.9%General - 1 unit 12 monthsY\$916.80\$944.302.9%	Corporate - 30% 1 unit DD	Y	\$ 26.70	\$ 27.50	2.9%
Corporate - 40% 1 unit DDY\$22.90\$23.603.0%Corporate - 40% 2 unit DDY\$27.90\$28.702.8%Corporate - 40% 3 unit DDY\$32.80\$33.803.0%Corporate - 50% 1 unit DDY\$19.10\$19.703.0%Corporate - 50% 2 unit DDY\$23.30\$24.002.9%Corporate - 50% 3 unit DDY\$27.30\$28.102.8%Direct Debit Joining FeeY\$50.00\$50.000.0%General - 1 unit DDY\$38.20\$39.403.0%General - 1 unit 3 monthsY\$321.15\$330.802.9%General - 1 unit 12 monthsY\$916.80\$944.302.9%	Corporate - 30% 2 unit DD	Y	\$ 32.60	\$ 33.60	3.0%
Corporate - 40% 2 unit DDY\$27.90\$28.702.8%Corporate - 40% 3 unit DDY\$32.80\$33.803.0%Corporate - 50% 1 unit DDY\$19.10\$19.703.0%Corporate - 50% 2 unit DDY\$23.30\$24.002.9%Corporate - 50% 3 unit DDY\$27.30\$28.102.8%Direct Debit Joining FeeY\$50.00\$50.000.0%Group SwimY\$17.00\$17.502.9%General - 1 unit DDY\$38.20\$39.403.0%General - 1 unit 3 monthsY\$596.35\$614.302.9%General - 1 unit 12 monthsY\$916.80\$944.302.9%	Corporate - 30% 3 unit DD	Y	\$ 38.20	\$ 39.35	2.9%
Corporate - 40% 3 unit DDY\$32.80\$33.803.0%Corporate - 50% 1 unit DDY\$19.10\$19.703.0%Corporate - 50% 2 unit DDY\$23.30\$24.002.9%Corporate - 50% 3 unit DDY\$27.30\$28.102.8%Direct Debit Joining FeeY\$50.00\$50.000.0%Group SwimY\$17.00\$17.502.9%General - 1 unit DDY\$38.20\$39.403.0%General - 1 unit 3 monthsY\$596.35\$614.302.9%General - 1 unit 12 monthsY\$916.80\$944.302.9%	Corporate - 40% 1 unit DD	Y	\$ 22.90	\$ 23.60	3.0%
Corporate - 50% 1 unit DDY\$19.10\$19.703.0%Corporate - 50% 2 unit DDY\$23.30\$24.002.9%Corporate - 50% 3 unit DDY\$27.30\$28.102.8%Direct Debit Joining FeeY\$50.00\$50.000.0%Group SwimY\$17.00\$17.502.9%General - 1 unit DDY\$38.20\$39.403.0%General - 1 unit 3 monthsY\$321.15\$330.802.9%General - 1 unit 6 monthsY\$596.35\$614.302.9%General - 1 unit 12 monthsY\$916.80\$944.302.9%	Corporate - 40% 2 unit DD	Y	\$ 27.90	\$ 28.70	2.8%
Corporate - 50% 2 unit DDY\$23.30\$24.002.9%Corporate - 50% 3 unit DDY\$27.30\$28.102.8%Direct Debit Joining FeeY\$50.00\$50.000.0%Group SwimY\$17.00\$17.502.9%General - 1 unit DDY\$38.20\$39.403.0%General - 1 unit 3 monthsY\$321.15\$330.802.9%General - 1 unit 6 monthsY\$596.35\$614.302.9%General - 1 unit 12 monthsY\$916.80\$944.302.9%	Corporate - 40% 3 unit DD	Y	\$ 32.80	\$ 33.80	3.0%
Corporate - 50% 3 unit DDY\$27.30\$28.102.8%Direct Debit Joining FeeY\$50.00\$50.000.0%Group SwimY\$17.00\$17.502.9%General - 1 unit DDY\$38.20\$39.403.0%General - 1 unit 3 monthsY\$321.15\$330.802.9%General - 1 unit 6 monthsY\$596.35\$614.302.9%General - 1 unit 12 monthsY\$916.80\$944.302.9%	Corporate - 50% 1 unit DD	Y	\$ 19.10	\$ 19.70	3.0%
Direct Debit Joining FeeY\$50.00\$50.000.0%Group SwimY\$17.00\$17.502.9%General - 1 unit DDY\$38.20\$39.403.0%General - 1 unit 3 monthsY\$321.15\$330.802.9%General - 1 unit 6 monthsY\$596.35\$614.302.9%General - 1 unit 12 monthsY\$916.80\$944.302.9%	Corporate - 50% 2 unit DD	Y	\$ 23.30	\$ 24.00	2.9%
Group Swim Y \$ 17.00 \$ 17.50 2.9% General - 1 unit DD Y \$ 38.20 \$ 39.40 3.0% General - 1 unit 3 months Y \$ 321.15 \$ 330.80 2.9% General - 1 unit 6 months Y \$ 596.35 \$ 614.30 2.9% General - 1 unit 12 months Y \$ 916.80 \$ 944.30 2.9%	Corporate - 50% 3 unit DD	Y	\$ 27.30	\$ 28.10	2.8%
General - 1 unit DDY\$38.20\$39.403.0%General - 1 unit 3 monthsY\$321.15\$330.802.9%General - 1 unit 6 monthsY\$596.35\$614.302.9%General - 1 unit 12 monthsY\$916.80\$944.302.9%	Direct Debit Joining Fee	Y	\$ 50.00	\$ 50.00	0.0%
General - 1 unit 3 monthsY\$321.15\$330.802.9%General - 1 unit 6 monthsY\$596.35\$614.302.9%General - 1 unit 12 monthsY\$916.80\$944.302.9%	Group Swim	Y	\$ 17.00	\$ 17.50	2.9%
General - 1 unit 6 months Y \$ 596.35 \$ 614.30 2.9% General - 1 unit 12 months Y \$ 916.80 \$ 944.30 2.9%	General - 1 unit DD	Y	\$ 38.20	\$ 39.40	3.0%
General - 1 unit 6 months Y \$ 596.35 \$ 614.30 2.9% General - 1 unit 12 months Y \$ 916.80 \$ 944.30 2.9%	General - 1 unit 3 months	Y	321.15	\$ 330.80	2.9%
General - 1 unit 12 months Y \$ 916.80 \$ 944.30 2.9%	General - 1 unit 6 months	Y	596.35	\$ 614.30	2.9%
	General - 1 unit 12 months	Y		\$ 944.30	
	General - 2 units 3 months	Y	\$ 389.85	\$ 401.60	2.9%

Description of Fees and Charges	GST		2018/2019		2019/2020	Variance
	Y/N		Fee		Fee	(%)
	.,		Inc GST		Inc GST	
General - 2 units DD	Y	\$	46.45	\$	47.90	3.0%
General - 2 units 6 months	Y	\$	724.10	\$	745.80	2.9%
General - 2 units 12 months	Y	\$	1,114.05	\$	1,147.50	2.9%
General - 3 units DD	Y	\$	54.60	\$	56.30	3.0%
General - 3 units 3 months	Y	\$	458.75	\$	472.60	2.9%
General - 3 units 6 months	Y	\$	851.80	\$	877.40	2.9%
General - 3 units 12 months	Y	\$	1,310.65	\$	1,350.00	2.9%
Group booking > 100 people - additional lifeguard	Y	\$	40.00	\$	41.20	2.9%
Hydrotherapy Pool	Y	\$	6.50	\$	6.70	3.0%
Inflatable Hire - per hour	Y	\$	87.55	\$	90.00	2.7%
Lane Hire - per hour	Y	\$	64.90	\$	67.00	3.1%
Motel Adult Swim	Y	\$	5.20	\$	5.40	3.7%
Motel Child Swim	Y	\$	3.30	\$	3.40	2.9%
Motel Family Swim	Y	\$	13.50	\$	13.90	2.9%
Motel Hydro pool	Y	\$	5.25	\$	5.40	2.8%
Motel Swim/Spa/Sauna	Y	\$	8.35	\$	8.60	2.9%
Motel Swim/Spa/Sauna Upgrade	Y	\$	3.20	\$	3.30	3.0%
Off Peak - 1 unit DD	Y	\$	19.10	\$	19.70	3.0%
Off Peak - 1 unit 3 months	Y	\$	160.60	\$	165.40	2.9%
Off Peak - 1 unit 6 months	Y	\$	298.00	\$	307.10	3.0%
Off Peak - 1 unit 12 months	Y	\$	458.40	\$	472.20	2.9%
Off Peak - 2 units DD	Y	\$	23.20	\$	23.90	2.9%
Off Peak - 2 units 3 months	Y	\$	195.00	\$	200.80	2.9%
Off Peak - 2 units 6 months	Y	\$	362.00	\$	372.90	2.9%
Off Peak - 2 units 12 months	Y	\$	557.00	\$	573.70	2.9%
Off Peak - 3 units DD	Y	\$	27.30	\$	28.10	2.8%
Off Peak - 3 units 3 months	Y	\$	229.40	\$	236.30	2.9%
Off Peak - 3 units 6 months	Y	\$	425.90	\$	438.70	2.9%
Off peak - 3 units 12 months	Y	\$	655.20	\$	675.00	2.9%
Outdoor Pool Membership 1/2 price Child Swim	Y	\$	2.10	\$	2.20	4.5%
Outdoor Pool Membership 1/2 price Adult Swim	Y	\$	3.20	\$	3.30	3.0%
Outdoor Pool Membership 1/2 price Group Swim	Y	\$	8.50	\$	8.70	2.3%
Outdoor Pool Membership 1/2 price Hydro Pool Swim	Y	\$	3.30	\$	3.40	2.9%
Outdoor Pool Membership 1/2 price Swim/Spa/Sauna	Y	\$	5.20	\$	5.40	3.7%
Over 60s - 1 unit DD	Y	\$	22.95	\$	23.60	2.8%
Over 60s - 1 unit 3 months	Y	\$	192.70	\$	198.50	2.9%
Over 60s - 1 unit 6 months	Y	\$	357.80	\$	368.50	2.9%
Over 60s - 1 unit 12 months	Y	\$	550.10	\$	566.60	2.9%
Over 60s - 2 units DD	Y	\$	27.90	\$	28.70	2.8%
Over 60s - 2 units 3 months	Y	\$	233.90	\$	240.90	2.9%
Over 60s - 2 units 6 months	Y	\$	434.45	\$	447.50	2.9%
Over 60s - 2 units 12 months	Y	\$	668.35	\$	688.40	2.9%
Over 60s - 3 units DD	Y	\$	32.75	\$	33.70	2.8%
Over 60s - 3 units 3 months	Y	\$	275.00	\$	283.20	2.9%
Over 60s - 3 units 6 months	Y	\$	511.10	\$	526.40	2.9%
Over 60s - 3 units 12 months	Ŷ	\$	786.40	\$	810.00	2.9%
Pensioner Child Swim	Ŷ	\$	2.65	\$	2.70	1.9%
Pensioner Swim/Spa/Sauna Upgrade	Ŷ	\$	2.65	\$	2.70	1.9%
Pensioner Adult Swim	Ŷ	\$	4.00	\$	4.10	2.4%
		Ŷ		Ŷ		2.170

Description of Fees and Charges	CCT		2018/2019		2019/2020	Verience
	GST Y/N		Fee		Fee	Variance (%)
	1/1		Inc GST		Inc GST	(/0)
Pensioner Hydro Pool	Y	\$	4.10	\$	4.20	2.4%
Pensioner/Swim/Spa/Sauna	Y	\$	6.80	\$	7.00	2.9%
Pool Lifeguard - per hour	Y	\$	40.00	\$	41.20	2.9%
Promotional Joining Fee	Y	\$	10.00	\$	10.00	0.0%
Promotional Membership - DD	Y	\$	30.00	\$	30.90	2.9%
Promotional Membership - Up Front	Y	\$	50.00	\$	51.50	2.9%
Promotional Membership - Up Front	Y	\$	100.00	\$	103.00	2.9%
Promotional Membership - Up Front	Y	\$	69.70	\$	71.80	2.9%
Promotional Membership - Up Front	Y	\$	30.00	\$	30.90	2.9%
Promotional Membership - Up Front	Y	\$	40.00	\$	41.20	2.9%
Promotional Membership - Up Front	Y	\$	60.00	\$	61.80	2.9%
Rumbalara - 20 Full Centre	Y	\$	293.15	\$	302.00	2.9%
Rumbalara - 20 Swim/Spa/Sauna	Y	\$	179.20	\$	184.60	2.9%
Rumbalara - 3 units 3 months	Y	\$	412.90	\$	425.30	2.9%
Schools Recreation Swim	Y	\$	3.50	\$	3.60	2.8%
Shower	Y	\$	4.10	\$	4.20	2.4%
Student - 1 unit 3 months	Y	\$	128.00	\$	131.85	2.9%
Student - 2 units 3 months	Y	\$	155.90	\$	160.60	2.9%
Student- 3 units 3 months	Y	\$	183.50	\$	189.00	2.9%
Summer Family Pool Membership	Y	\$	250.00	\$	250.00	0.0%
Sunday Group Swim	Y	\$	12.30	\$	12.60	2.4%
Swim Club - 1 unit DD	Y	\$	19.90	\$	20.50	2.9%
Swim Club - 1 unit 12 months	Y	\$	405.50	\$	417.70	2.9%
Swim Club - 2 unit DD	Y	\$	28.35	\$	29.20	2.9%
Swim Club - 2 unit 12 months	Y	\$	680.90	\$	701.30	2.9%
Swim Club - 3 unit DD	Y	\$	32.95	\$	34.00	3.1%
Swim Club - 3 unit 12 months	Y	\$	790.95	\$	814.70	2.9%
Swim/Spa/Sauna Upgrade	Y	\$	4.10	\$	4.20	2.4%
AQUATIC FACILITIES - Aquamoves Elite						
20 Visit full Centre	Y	\$	385.50	\$	397.50	3.0%
20 Visit Gym	Y	\$	268.50	\$	276.00	2.7%
20 Visit Pensioner full Centre	Y	\$	249.00	\$	256.50	2.9%
20 visit Pensioner Gym	Y	\$	174.00	\$	180.00	3.3%
4 week Full Centre School of Rural Health	Y	\$	61.20	\$	63.00	2.9%
6 week Full Centre School of Rural Health	Y	\$	91.65	\$	94.50	3.0%
Community Group Full Centre	Y	\$	21.85	\$	22.50	2.9%
Corporate - 20% 1 unit DD	Y	\$	30.60	\$	31.50	2.9%
Corporate - 20% 2 unit DD	Y	\$	37.20	\$	38.30	2.9%
Corporate - 20% 3 unit DD	Y	\$	43.70	\$	45.00	2.9%
Corporate - 30% 1 unit DD	Y	\$	26.70	\$	27.50	2.9%
Corporate - 30% 2 unit DD	Y	\$	32.60	\$	33.60	3.0%
Corporate - 30% 3 unit DD	Y	\$	38.20	\$	39.35	2.9%
Corporate - 40% 1 unit DD	Y	\$	22.90	\$	23.60	3.0%
Corporate - 40% 2 unit DD	Y	\$	27.90	\$	28.70	2.8%
Corporate - 40% 3 unit DD	Ŷ	\$	32.80	\$	33.80	3.0%
Corporate - 50% 1 unit DD	Ŷ	\$	19.10	\$	19.70	3.0%
Corporate - 50% 2 unit DD	Ŷ	\$	23.30	\$	24.00	2.9%
Corporate - 50% 3 unit DD	Ŷ	\$	27.30	\$	28.10	2.8%
Corporate Joining Fee	Ŷ	\$	10.00	\$	10.00	0.0%
		Ŷ	10.00	Ŷ	10.00	0.075

Description of Fees and Charges	CCT		2018/2019		2019/2020	Marianaa
	GST Y/N		Fee		Fee	Variance
	T/IN		Inc GST		Inc GST	(%)
Direct Debit Joining Fee	Y	\$	50.00	\$	50.00	0.0%
Fitness Assessment	Y	\$	53.30	\$	55.00	3.1%
Full Centre Pass	Y	\$	25.75	\$	26.50	2.8%
General - 1 unit DD	Y	\$	38.20	\$	39.40	3.0%
General - 1 unit 3 months	Y	\$	321.15	\$	330.80	2.9%
General - 1 unit 6 months	Y	\$	596.35	\$	614.30	2.9%
General - 1 unit 12 months	Y	\$	916.80	\$	944.30	2.9%
General - 2 units DD	Y	\$	46.45	\$	47.90	3.0%
General - 2 units 3 months	Y	\$	389.85	\$	401.60	2.9%
General - 2 units 6 months	Y	\$	724.10	\$	745.80	2.9%
General - 2 units 12 months	Y	\$	1,114.05	\$	1,147.50	2.9%
General - 3 units DD	Y	\$	54.60	\$	56.30	3.0%
General - 3 units 3 months	Y	\$	458.75	\$	472.60	2.9%
General - 3 units 6 months	Y	\$	851.80	\$	877.40	2.9%
General - 3 units 12 months	Y	\$	1,310.65	\$	1,350.00	2.9%
Gym Pass	Y	\$	17.90	\$	18.40	2.7%
Gym Pass (community rate)	Y	\$	15.20	\$	15.60	2.6%
Lost Card	Y	\$	10.00	\$	10.00	0.0%
Measure and Weigh	Y	\$	26.50	\$	27.30	2.9%
Membership Upgrade Fee	Y	\$	8.00	\$	8.00	0.0%
Motel Full Centre	Y	\$	20.60	\$	21.20	2.8%
Motel Gym Pass	Y	\$	14.40	\$	14.90	3.4%
Off Peak - 1 unit DD	Y	\$	19.10	\$	19.70	3.0%
Off Peak - 1 unit 3 months	Y	\$	160.60	\$	165.40	2.9%
Off Peak - 1 unit 6 months	Y	\$	298.00	\$	307.10	3.0%
Off Peak - 1 unit 12 months	Y	\$	458.40	\$	472.20	2.9%
Off Peak - 2 units DD	Y	\$	23.20	\$	23.90	2.9%
Off Peak - 2 units 3 months	Y	\$	195.00	\$	200.80	2.9%
Off Peak - 2 units 6 months	Y	\$	362.00	\$	372.90	2.9%
Off Peak - 2 units 12 months	Y	\$	557.00	\$	573.70	2.9%
Off Peak - 3 units DD	Y	\$	27.30	\$	28.10	2.8%
Off Peak - 3 units 3 months	Ŷ	\$	229.40	\$	236.30	2.9%
Off Peak - 3 units 6 months	Ŷ	\$	425.90	\$	438.70	2.9%
Off Peak - 3 units 12 months	Ŷ	\$	655.20	\$	675.00	2.9%
Over 60s - 1 unit DD	Ŷ	\$	22.95	\$	23.60	2.8%
Over 60s - 1 unit 3 months	Ŷ	\$	192.70	\$	198.50	2.9%
Over 60s - 1 unit 6 months	Ŷ	\$	357.80	\$	368.50	2.9%
Over 60s - 1 unit 12 months	Ŷ	\$	550.15	\$	566.60	2.9%
Over 60s - 2 units DD	Ŷ	\$	27.90	\$	28.70	2.8%
Over 60s - 2 units 3 months	Ү	\$	233.90	\$	240.90	2.9%
Over 60s - 2 units 6 months	Ŷ	\$	434.45	\$	447.50	2.9%
Over 60s - 2 units 12 months	Ŷ	\$	668.35	\$	688.40	2.9%
Over 60s - 3 units DD	Ŷ	\$	32.75	\$	33.70	2.3%
Over 60s - 3 units 3 months	Ŷ	\$	275.00	\$	283.20	2.9%
Over 60s - 3 units 6 months	Y	\$	511.10	\$	526.40	2.9%
Over 60s - 3 units 12 months	Y	ې \$	786.40	ې \$	810.00	2.9%
Pensioner Full Centre	Y	ې \$	16.60	ې \$	17.10	2.9%
Pensioner Gym	Y	ې \$	11.65	\$ \$	12.00	2.9%
Promotional joining fee	Y	ې \$	10.00	\$ \$	10.30	2.9%
	I	ڔ	10.00	ڔ	10.20	2.3/0

Case Fee Fee Value Fee Value Value Promotional Membership - DD Y \$ 30.00 \$ 30.00 \$ 30.00 \$ 293.15 \$ 30.00 2.9% Rumbalara - 20 Full Centre Y \$ 293.15 \$ 425.20 2.9% Student - 1 unit 3 months Y \$ 1128.00 \$ 113.8 2.9% Student - 1 unit 3 months Y \$ 183.50 \$ 189.00 2.9% Student - 3 unit 3 months Y \$ 183.50 \$ 189.00 2.9% Swim Cub - 2 unit 20 Y \$ 283.5 \$ 29.29.29% \$ 30.00 2.9% Swim Cub - 3 unit 20 Y \$ 283.5 \$ 29.30 3.8% \$ 71.30 2.9% Swim Cub - 3 unit 20 Y \$ 385.50 \$ 337.50 3.0% 2.9% OVisit Group Fitness V \$ 235.50 \$ 397.50 3.0% 20 Visit Group Fitness Pass Y \$ 213.50 \$ 13.50 2.9% Community Group Fitness Pass Y \$ 13.50 \$ 13.80 2.9%	Description of Fees and Charges	CCT		2018/2019		2019/2020	Marianaa
Promotional Membership - DD Y S 30.00 \$ 30.20 2.9% Rumbalara - 20 Full Contre Y \$ 293.15 \$ 30.20 2.9% Student - 1 unit 3 months Y \$ 1128.00 \$ 131.85 2.9% Student - 2 unit 3 months Y \$ 1128.00 \$ 131.85 2.9% Student - 2 unit 3 months Y \$ 183.50 \$ 189.00 2.9% Swim Cub - 2 unit 12 month Y \$ 183.50 \$ 189.00 2.9% Swim Cub - 3 unit 12 month Y \$ 32.55 \$ 34.00 3.1% Swim Cub - 3 unit 12 month Y \$ 32.55 \$ 3.0% 2.9% 20 visit full Corte N \$ 31.45 2.9% 3.0% 2.0% 2.45.05 2.9% 2.0% 20 visit full Corte Y \$ 32.50 2.9% 3.0% 2.0% 2.45.05 2.9% 2.0% 2.45.05 2		GST		Fee		Fee	Variance (%)
Humbalara - 20 Full Centre Y \$ 293.15 \$ 302.00 2.9% Rumbalara - 3 units 3 months Y \$ 412.90 \$ 425.30 2.9% Student - 1 units 3 months Y \$ 138.85 2.9% Student - 2 units 3 months Y \$ 135.50 \$ 189.00 2.9% Student - 2 units 3 months Y \$ 183.50 \$ 189.00 2.9% Swim Club - 2 unit 12 month Y \$ 28.35 \$ 29.20 2.9% Swim Club - 3 unit 2 month Y \$ 38.1465 2.9% Transfer Fee N \$ 41.00 \$ 42.25 3.0% QVisit Croup Fitness Pass Y \$ 38.50 \$ 39.50 3.0% QVisit Croup Fitness Pass Y \$ 38.50 \$ 39.50 3.0% QVisit Fension full Centre Y \$ 13.50 \$ 13.50 \$ 3.00 2.9%				Inc GST		Inc GST	(/0)
Fumbalara - 3 units 3 months Y \$ 412.90 \$ 425.30 2.9% Student - 1 unit 3 months Y \$ 118.00 \$ 13.185 2.9% Student - 3 units 3 months Y \$ 118.50 \$ 160.60 2.9% Student - 3 units 3 months Y \$ 183.50 \$ 189.00 2.9% Swim Cub - 2 unit 12 month Y \$ 680.85 701.30 2.9% Swim Cub - 3 unit 12 month Y \$ 780.95 \$ 814.65 2.9% Yamsfer Fee N \$ 41.00 \$ 42.25 3.0% 20 Visit full Centre Y \$ 385.50 \$ 397.50 3.0% 20 Visit full Centre Y \$ 243.05 \$ 397.50 3.0% 20 Visit full Centre Y \$ 243.00 \$ 256.45 2.9% 20 Visit full Centre Y \$ 31.50 2.9% Community Group Flues Pass Y	Promotional Membership - DD	Y		30.00	\$	30.90	2.9%
Student - 1 unit 3 months Y \$ 128.00 \$ 131.85 2.9% Student - 2 unit 3 months Y \$ 155.90 \$ 180.00 2.9% Swim Club - 2 unit 10 Y \$ 183.50 \$ 180.00 2.9% Swim Club - 2 unit 10 Y \$ 283.55 \$ 21.00 2.9% Swim Club - 3 unit 12 month Y \$ 680.85 \$ 701.30 2.9% Swim Club - 3 unit 12 month Y \$ 709.95 \$ 814.65 2.9% AQUATC FACLITIES - Aquamoves Group Fitness Transfer Fee N \$ 41.00 \$ 42.25 3.0% 20 Visit forsion full Centre Y \$ 385.50 \$ 397.50 3.0% 20 264.50 2.9% 6 284.00 2.9% 6 284.50 2.9% 6 284.50 3.0% 20 131.85 2.9% 6 284.50 3.0% 2.9% 6 284.50 3.0% 2.9% <td>Rumbalara - 20 Full Centre</td> <td>Y</td> <td>-</td> <td>293.15</td> <td>\$</td> <td>302.00</td> <td>2.9%</td>	Rumbalara - 20 Full Centre	Y	-	293.15	\$	302.00	2.9%
Student - 2 units 3 months Y \$ 155.90 \$ 160.60 2.9% Student - 3 units 3 months Y \$ 183.50 \$ 189.00 2.9% Swim Club - 2 unit 12 month Y \$ 680.85 \$ 79.20 2.9% Swim Club - 3 unit 12 month Y \$ 680.85 \$ 71.30 2.9% Swim Club - 3 unit 12 month Y \$ 780.95 \$ 814.65 2.9% Transfer Fee N \$ 41.00 \$ 242.55 3.0% 20 Visit Group Fitness	Rumbalara - 3 units 3 months	Y		412.90	\$	425.30	2.9%
Student - 3 units 3 months Y \$ 183.50 \$ 189.00 2.9% Swim Club - 2 unit 1D Y \$ 28.35 \$ 29.20 2.9% Swim Club - 3 unit 1D Y \$ 28.05 \$ 701.30 2.9% Swim Club - 3 unit 1D Y \$ 32.95 \$ 34.00 3.1% Swim Club - 3 unit 12 month Y \$ 709.95 \$ 814.65 2.9% AQUATIC FACILITIES - Aquamoves Group Fitness	Student - 1 unit 3 months	Y	\$	128.00	\$	131.85	2.9%
Swim Club - 2 unit DD Y \$ 28.35 \$ 29.20 2.9% Swim Club - 2 unit 12 month Y \$ 680.85 \$ 701.30 2.9% Swim Club - 3 unit 12 month Y \$ 780.95 \$ 814.65 2.9% Transfer Fee N \$ 41.00 \$ 42.25 3.0% Z0 Visit Club - 2 unit 12 month Y \$ 385.50 \$ 397.50 3.0% Z0 Visit Croup Fitness Pass Y \$ 385.50 \$ 24.50 2.9% Z0 Visit Group Fitness Pass Y \$ 385.50 \$ 94.50 2.9% Quest Full Centre School of Rural Health Y \$ 61.20 \$ 63.00 2.9% Community Group Fitness Pass Y \$ 13.50 \$ 13.90 2.9% Community Group Fitness Pass Y \$ 13.50 \$ 31.50 2.9% Corporate - 20% 1 unit DD Y \$ 37.20 \$ 38.3	Student - 2 units 3 months	Y		155.90	\$	160.60	2.9%
Swim Club - 2 unit 12 month Y \$ 680.85 \$ 701.30 2.9% Swim Club - 3 unit 12 month Y \$ 32.95 \$ 34.00 3.1% Swim Club - 3 unit 12 month Y \$ 790.95 \$ 814.65 2.9% AQUATIC FACILITIES - Aquamoves Group Fitness Y \$ 385.50 \$ 397.50 3.0% 20 Visit Idl Centre Y \$ 385.50 \$ 397.50 3.0% 20 Visit Group Fitness Pass Y \$ 249.00 \$ 226.45 2.9% 20 Visit Group Fitness Pass Y \$ 213.50 \$ 13.90 2.9% Cormunity Group Fitness Pass Y \$ 91.65 \$ 94.50 3.0% Cormunity Group Fitness Pass Y \$ 91.65 \$ 94.50 3.0% Cormunity Group Fitness Pass Y \$ 91.65 \$ 34.00 2.9% Corporate - 20% 1 unit DD Y \$ 31.50	Student - 3 units 3 months	Y		183.50	\$	189.00	2.9%
Swim Club - 3 unit DD Y \$ 32.95 \$ 34.00 3.1% Swim Club - 3 unit DD Y \$ 790.95 \$ 814.65 2.9% AQUATIC FACILITES - Aquamoves Group Fitness Y \$ 385.50 \$ 397.50 3.0% AQUATIC FACILITES - Aquamoves Group Fitness Y \$ 385.50 \$ 397.50 3.0% 20 Visit Fourpor Fitness Pass Y \$ 247.90 \$ 226.45 2.9% 20 Visit Coup Fitness Pass Y \$ 249.00 \$ 256.45 2.9% 4 week Full Centre School of Rural Health Y \$ 61.20 \$ 63.00 2.9% Community Group Fitness Pass Y \$ 13.50 \$ 13.90 2.9% Community Group Fitness Pass Y \$ 13.50 \$ 13.90 2.9% Community Group Fitness Pass Y \$ 13.50 \$ 13.90 2.9% Community Group Fitness Pass Y \$ 21.85 2.2.50 2.9% Corporate - 20% 1 unit DD Y \$ 30.60 \$ 31.50 2.9% Corporate - 20% 1 unit DD Y \$ 32.60 \$ 33.60 3.0%<	Swim Club - 2 unit DD	Y		28.35		29.20	2.9%
Swim Club - 3 unit 12 month Y \$ 709.95 \$ 814.65 2.9% Transfer Fee N \$ 41.00 \$ 42.25 3.0% 20 Visit full Centre Y \$ 385.50 \$ 397.50 3.0% 20 Visit Group Fitness Pass Y \$ 237.90 \$ 245.05 2.9% 4 week Full Centre Y \$ 245.05 \$ 397.50 3.0% 6 week Full Centre School of Rural Health Y \$ 61.20 \$ 63.00 2.9% Cormmunity Group Fitness Pass Y \$ 13.50 \$ 13.90 2.9% Corporate 20% 1 unit DD Y \$ 31.60 \$ 31.50 2.9% Corporate 20% 2 unit DD Y \$ 33.70 \$ 45.00 2.9% Corporate - 20% 3 unit DD Y \$ 33.70 \$ 45.00 2.9% Corporate - 40% 2 unit DD Y \$ 32.60 3.0% 2.9% 2.	Swim Club - 2 unit 12 month	Y		680.85	\$	701.30	2.9%
Transfer Fee N \$ 41.00 \$ 42.25 3.0% AQUATIC FACILITIES - Aquamoves Group Fitness V \$ 385.50 \$ 397.50 3.0% 20 Visit ful Centre Y \$ 237.90 \$ 245.05 2.9% 20 Visit Group Fitness Pass Y \$ 237.90 \$ 245.05 2.9% 20 Visit I Centre School of Rural Health Y \$ 64.00 \$ 31.50 \$ 3.0% Community Group Fitness Pass Y \$ 13.50 \$ 31.30 2.9% Corporate - 20% 1 unit DD Y \$ 31.50 \$ 31.50 2.9% Corporate - 20% 2 unit DD Y \$ 31.50 2.9% 2.0% 2.0% 2.0% 2.0% 2.0% 2.0% 2.0% 2.9% 2.0% 2.9% 2.0% 2.9% 2.0% 2.9% 2.0% 2.9% 2.0% 3.3.60 3.0% 2.9% 2.0% 3.3.60 3.0% 2.9% 2.0%	Swim Club - 3 unit DD	Y		32.95	\$	34.00	3.1%
AQUATIC FACILITIES - Aquamoves Group Fitness 20 Visit froup Fitness Pass Y \$ 385.50 \$ 397.50 3.0% 20 Visit Pension full Centre Y \$ 249.00 \$ 225.45 2.9% 20 Visit Pension full Centre Y \$ 249.00 \$ 226.45 2.9% 4 week Full Centre School of Rural Health Y \$ 91.65 \$ 94.50 3.0% Community Group Fitness Pass Y \$ 13.50 2.9% Community Group Fitness Pass Y \$ 21.85 \$ 22.50 2.9% Corporate - 20% 1 unit DD Y \$ 31.50 2.9% Corporate - 20% 2 unit DD Y \$ 43.70 \$ 45.00 2.9% Corporate - 20% 2 unit DD Y \$ 32.60 \$ 33.60 3.0% Corporate - 30% 1 unit DD Y \$ 22.60 \$ 33.60 3.0% Corporate - 30% 2 unit DD Y \$ 22.60 \$ 33.60 3.0% Corporate - 30% 3 unit DD Y \$ 22.60 \$ 33.60 3.0% Corporate - 40% 1 unit DD Y \$ 22.79 \$ 23.60 3.0% Corpo	Swim Club - 3 unit 12 month	Y		790.95	\$	814.65	2.9%
20 Visit full Centre Y \$ 385.50 \$ 397.50 3.0% 20 Visit Group Fitness Pass Y \$ 237.90 \$ 245.05 2.9% 4 week Full Centre Y \$ 266.45 2.9% 6 256.45 2.9% 6 week Full Centre School of Rural Health Y \$ 61.20 \$ 63.00 2.9% 6 week Full Centre School of Rural Health Y \$ 91.55 \$ 94.50 3.0% Cormunity Group Fillees Pass Y \$ 13.50 2.1% Carporate - 20% 1 unit DD Y \$ 38.30 2.9% Corporate - 20% 1 unit DD Y \$ 37.20 \$ 38.30 2.9% Corporate - 30% 1 unit DD Y \$ 38.30 2.9% Corporate - 30% 1 unit DD Y \$ 38.20 2.9% Corporate - 30% 1 unit DD Y \$ 32.60 3.0% Corporate - 40% 1 unit DD Y \$ 32.80 3.9.35 2.9% Corporate - 40% 1 unit DD Y	Transfer Fee	Ν	\$	41.00	\$	42.25	3.0%
20 Visit Group Fitness Pass Y \$ 237.90 \$ 245.05 2.9% 20 Visit Pension full Centre Y \$ 249.00 \$ 256.45 2.9% 4 week Full Centre School of Rural Health Y \$ 61.20 \$ 63.00 2.9% 6 week Full Centre School of Rural Health Y \$ 91.65 \$ 94.50 3.0% Community Group Fitness Pass Y \$ 13.50 \$ 13.90 2.9% Corporate - 20% 1 unit DD Y \$ 30.60 \$ 31.50 2.9% Corporate - 20% 1 unit DD Y \$ 37.20 \$ 38.30 2.9% Corporate - 30% 1 unit DD Y \$ 26.70 \$ 27.50 2.9% Corporate - 30% 1 unit DD Y \$ 38.20 \$ 33.60 3.0% Corporate - 30% 2 unit DD Y \$ 27.90 \$ 28.70 2.8% Corporate - 40% 1 unit DD Y \$ 27.90 \$ <td>AQUATIC FACILITIES - Aquamoves Group Fitness</td> <td></td> <td></td> <td></td> <td></td> <td></td> <td></td>	AQUATIC FACILITIES - Aquamoves Group Fitness						
20 Visit Pension full Centre Y \$ 249.00 \$ 256.45 2.9% 4 week Full Centre School of Rural Health Y \$ 61.20 \$ 63.00 2.9% 6 week Full Centre School of Rural Health Y \$ 91.65 \$ 94.50 3.0% Cormunity Group Fitness Pass Y \$ 13.50 \$ 13.90 2.9% Corporate - 20% 1 unit DD Y \$ 30.60 \$ 31.50 2.9% Corporate - 20% 2 unit DD Y \$ 37.20 \$ 38.30 2.9% Corporate - 30% 3 unit DD Y \$ 37.20 \$ 38.30 2.9% Corporate - 30% 3 unit DD Y \$ 38.20 \$ 33.60 3.0% Corporate - 30% 2 unit DD Y \$ 38.20 \$ 33.60 3.0% Corporate - 40% 1 unit DD Y \$ 38.20 \$ 33.80 3.0% Corporate - 40% 1 unit DD Y \$ 31.90 \$	20 Visit full Centre	Y		385.50	\$	397.50	3.0%
4 week Full Centre School of Rural Health Y \$ 61.20 \$ 63.00 2.9% 6 week Full Centre School of Rural Health Y \$ 91.65 \$ 94.50 3.0% Community Group Fitness Pass Y \$ 13.50 \$ 13.90 2.9% Corporate - 20% 1 unit DD Y \$ 30.60 \$ 31.50 2.9% Corporate - 20% 2 unit DD Y \$ 37.20 \$ 38.30 2.9% Corporate - 20% 3 unit DD Y \$ 43.70 \$ 45.00 2.9% Corporate - 30% 1 unit DD Y \$ 32.60 \$ 33.60 3.0% Corporate - 30% 2 unit DD Y \$ 32.60 \$ 33.60 3.0% Corporate - 40% 1 unit DD Y \$ 22.90 \$ 23.60 3.0% Corporate - 40% 2 unit DD Y \$ 27.90 \$ 28.70 2.8% Corporate - 50% 3 unit DD Y \$ 19.10 \$	20 Visit Group Fitness Pass	Y		237.90	\$	245.05	2.9%
6 week Full Centre School of Rural Health Y \$ 91.65 \$ 94.50 3.0% Community Group Fitness Pass Y \$ 13.90 2.9% Community Group Full Centre Y \$ 21.85 \$ 22.50 2.9% Corporate - 20% 1 unit DD Y \$ 30.60 \$ 31.50 2.9% Corporate - 20% 2 unit DD Y \$ 37.20 \$ 38.30 2.9% Corporate - 20% 3 unit DD Y \$ 26.70 \$ 27.50 2.9% Corporate - 30% 1 unit DD Y \$ 32.60 \$ 33.60 3.0% Corporate - 30% 2 unit DD Y \$ 32.60 \$ 33.60 3.0% Corporate - 40% 2 unit DD Y \$ 32.80 \$ 33.80 3.0% Corporate - 40% 3 unit DD Y \$ 22.80 \$ 33.80 3.0% Corporate - 50% 1 unit DD Y \$ 19.10 \$ 19.70 3.0%	20 Visit Pension full Centre	Y	\$	249.00	\$	256.45	2.9%
Community Group Fitness Pass Y \$ 13.50 \$ 13.90 2.9% Community Group Full Centre Y \$ 21.85 \$ 22.50 2.9% Corporate - 20% 1 unit DD Y \$ 30.60 \$ 31.50 2.9% Corporate - 20% 2 unit DD Y \$ 37.20 \$ 38.30 2.9% Corporate - 20% 3 unit DD Y \$ 43.70 \$ 445.00 2.9% Corporate - 30% 1 unit DD Y \$ 26.70 \$ 27.50 2.9% Corporate - 30% 2 unit DD Y \$ 38.20 33.60 3.0% Corporate - 30% 3 unit DD Y \$ 38.20 \$ 39.35 2.9% Corporate - 40% 1 unit DD Y \$ 22.90 \$ 23.60 3.3.80 Corporate - 40% 2 unit DD Y \$ 27.90 \$ 28.70 2.8% Corporate - 40% 3 unit DD Y \$ 23.30 \$ 24.00 2.9% Corporate - 50% 2 unit DD Y \$ 23.30 \$ 24.00 2.9% Corporate - 50% 3 unit DD Y \$ 27.30 \$ 28.10 2.8% Corporate - 50% 3 unit DD <td>4 week Full Centre School of Rural Health</td> <td>Y</td> <td></td> <td>61.20</td> <td>\$</td> <td>63.00</td> <td>2.9%</td>	4 week Full Centre School of Rural Health	Y		61.20	\$	63.00	2.9%
Community Group Full Centre Y \$ 21.85 \$ 22.50 2.9% Corporate - 20% 1 unit DD Y \$ 30.60 \$ 31.50 2.9% Corporate - 20% 2 unit DD Y \$ 37.20 \$ 38.30 2.9% Corporate - 20% 3 unit DD Y \$ 43.70 \$ 45.00 2.9% Corporate - 30% 1 unit DD Y \$ 26.70 \$ 27.50 2.9% Corporate - 30% 3 unit DD Y \$ 32.60 \$ 33.60 3.0% Corporate - 40% 1 unit DD Y \$ 22.90 \$ 23.60 3.0% Corporate - 40% 2 unit DD Y \$ 22.90 \$ 23.60 3.0% Corporate - 40% 3 unit DD Y \$ 27.90 \$ 28.70 2.8% Corporate - 50% 3 unit DD Y \$ 19.10 \$ 19.70 3.0% Corporate - 50% 3 unit DD Y \$ 27.30 \$ 28.10 2.8%<	6 week Full Centre School of Rural Health	Y		91.65		94.50	3.0%
Corporate - 20% 1 unit DD Y \$ 30.60 \$ 31.50 2.9% Corporate - 20% 2 unit DD Y \$ 37.20 \$ 38.30 2.9% Corporate - 20% 3 unit DD Y \$ 43.70 \$ 45.00 2.9% Corporate - 20% 3 unit DD Y \$ 26.70 \$ 27.50 2.9% Corporate - 30% 2 unit DD Y \$ 32.60 \$ 33.60 3.0% Corporate - 30% 3 unit DD Y \$ 38.20 \$ 39.35 2.9% Corporate - 40% 1 unit DD Y \$ 22.90 \$ 23.60 3.0% Corporate - 40% 2 unit DD Y \$ 22.90 \$ 23.60 3.0% Corporate - 40% 3 unit DD Y \$ 22.90 \$ 23.60 3.0% Corporate - 40% 3 unit DD Y \$ 21.00 \$ 19.70 3.0% Corporate - 50% 1 unit DD Y \$ 19.10 \$ 19.70 3.0% Corporate - 50% 3 unit DD Y \$ 21.30 \$ 24.00 2.9% Corporate - 50% 3 unit DD Y \$ 25.75 \$ 26.50 2.8% General - 1 unit DD <	Community Group Fitness Pass	Y	\$	13.50	\$	13.90	2.9%
Corporate - 20% 2 unit DD Y \$ 37.20 \$ 38.30 2.9% Corporate - 20% 3 unit DD Y \$ 43.70 \$ 45.00 2.9% Corporate - 30% 1 unit DD Y \$ 26.70 \$ 27.50 2.9% Corporate - 30% 2 unit DD Y \$ 33.60 3.0% 3.60 \$ 3.60 3.0% Corporate - 40% 1 unit DD Y \$ 22.90 \$ 23.60 3.0% Corporate - 40% 2 unit DD Y \$ 22.90 \$ 23.60 3.0% Corporate - 50% 1 unit DD Y \$ 32.80 \$ 33.80 3.0% Corporate - 50% 2 unit DD Y \$ 27.30 \$ 28.10 2.8% Corporate - 50% 2 unit DD Y \$ 27.30 \$ 28.10 2.8% Corporate - 50% 3 unit DD Y \$ 27.30 \$ 28.10 2.8% Corporate - 50% 3 unit DD Y \$ 27.30 \$	Community Group Full Centre	Y		21.85	<u> </u>	22.50	2.9%
Corporate - 20% 3 unit DD Y \$ 43.70 \$ 45.00 2.9% Corporate - 30% 1 unit DD Y \$ 26.70 \$ 27.50 2.9% Corporate - 30% 2 unit DD Y \$ 32.60 \$ 33.60 3.0% Corporate - 40% 1 unit DD Y \$ 38.20 \$ 39.35 2.9% Corporate - 40% 1 unit DD Y \$ 22.90 \$ 23.60 3.0% Corporate - 40% 2 unit DD Y \$ 22.90 \$ 28.70 2.8% Corporate - 40% 3 unit DD Y \$ 32.80 \$ 33.80 3.0% Corporate - 50% 1 unit DD Y \$ 19.10 \$ 19.70 3.0% Corporate - 50% 3 unit DD Y \$ 23.30 \$ 24.00 2.9% Corporate - 50% 3 unit DD Y \$ 77.30 \$ 28.10 2.8% Corporate - 50% 3 unit DD Y \$ 20.00 \$ 50.00 0.0% <td>Corporate - 20% 1 unit DD</td> <td>Y</td> <td>\$</td> <td>30.60</td> <td>\$</td> <td>31.50</td> <td>2.9%</td>	Corporate - 20% 1 unit DD	Y	\$	30.60	\$	31.50	2.9%
Corporate - 30% 1 unit DD Y \$ 26.70 \$ 27.50 2.9% Corporate - 30% 2 unit DD Y \$ 32.60 \$ 33.60 3.0% Corporate - 30% 3 unit DD Y \$ 38.20 \$ 39.35 2.9% Corporate - 40% 1 unit DD Y \$ 22.90 \$ 23.60 3.0% Corporate - 40% 2 unit DD Y \$ 22.90 \$ 23.80 3.0% Corporate - 40% 3 unit DD Y \$ 32.80 \$ 33.80 3.0% Corporate - 50% 1 unit DD Y \$ 32.80 \$ 33.80 3.0% Corporate - 50% 2 unit DD Y \$ 23.30 \$ 24.00 2.9% Corporate - 50% 3 unit DD Y \$ 27.30 \$ 28.10 2.8% Corporate - 10ining Fee Y \$ 10.00 0.0% 0.00 0.0% Full Centre Pass Y \$ 25.75 \$ 26.50 2.8%	Corporate - 20% 2 unit DD	Y	\$	37.20	\$	38.30	2.9%
Corporate - 30% 2 unit DDY\$32.60\$33.603.0%Corporate - 30% 3 unit DDY\$38.20\$39.352.9%Corporate - 40% 1 unit DDY\$22.90\$23.603.0%Corporate - 40% 2 unit DDY\$27.90\$28.702.8%Corporate - 50% 1 unit DDY\$31.00\$7\$3.0%Corporate - 50% 1 unit DDY\$19.703.0%Corporate - 50% 2 unit DDY\$23.30\$24.002.9%Corporate - 50% 3 unit DDY\$23.30\$24.002.9%Corporate - 50% 3 unit DDY\$27.30\$28.102.8%Corporate - 50% 3 unit DDY\$\$27.30\$28.102.8%Corporate - 50% 3 unit DDY\$\$27.30\$28.102.8%Corporate - 50% 3 unit DDY\$\$26.502.8%2.9%General - 1 unit DY\$\$30.802.9%General - 1 unit 3 monthsY\$\$30.802.9%General - 1 unit 2 monthsY\$\$30.802.9%General - 2 units DDY\$\$38.80\$9.44.302.9%General - 2 units DDY\$\$38.85\$401.602.9%General - 2 units DDY\$\$38.85\$40.602.9%General	Corporate - 20% 3 unit DD	Y	\$	43.70	\$	45.00	2.9%
$\begin{array}{c c} \hline Corporate - 30\% 3 unit DD & Y & $ 38.20 & $ 39.35 & 2.9\% \\ \hline Corporate - 40\% 1 unit DD & Y & $ 22.90 & $ 23.60 & 3.0\% \\ \hline Corporate - 40\% 2 unit DD & Y & $ 22.90 & $ 23.60 & 3.0\% \\ \hline Corporate - 40\% 3 unit DD & Y & $ 27.90 & $ 28.70 & 2.8\% \\ \hline Corporate - 50\% 1 unit DD & Y & $ 19.10 & $ 19.70 & 3.0\% \\ \hline Corporate - 50\% 2 unit DD & Y & $ 23.30 & $ 24.00 & 2.9\% \\ \hline Corporate - 50\% 3 unit DD & Y & $ 23.30 & $ 24.00 & 2.9\% \\ \hline Corporate - 50\% 3 unit DD & Y & $ 27.30 & $ 28.10 & 2.8\% \\ \hline Corporate - 50\% 3 unit DD & Y & $ 27.30 & $ 28.10 & 2.8\% \\ \hline Corporate - 50\% 3 unit DD & Y & $ 27.30 & $ 28.10 & 2.8\% \\ \hline Corporate - 50\% 3 unit DD & Y & $ 27.30 & $ 28.10 & 2.8\% \\ \hline Corporate Joining Fee & Y & $ 10.00 & $ 10.00 & 0.0\% \\ \hline Direct Debit Joining Fee & Y & $ 50.00 & $ 50.00 & 0.0\% \\ \hline Full Centre Pass & Y & $ 25.75 & $ 26.50 & 2.8\% \\ \hline General - 1 unit D & Y & $ 38.20 & $ 39.40 & 3.0\% \\ \hline General - 1 unit D & Y & $ 38.20 & $ 39.40 & 3.0\% \\ \hline General - 1 unit D D & Y & $ 38.20 & $ 39.40 & 3.0\% \\ \hline General - 1 unit 3 months & Y & $ 596.35 & $ 614.30 & 2.9\% \\ \hline General - 2 units D D & Y & $ 46.45 & $ 47.90 & 3.0\% \\ \hline General - 2 units 3 months & Y & $ 389.85 & $ 401.60 & 2.9\% \\ \hline General - 2 units 12 months & Y & $ 389.85 & $ 401.60 & 2.9\% \\ \hline General - 2 units 12 months & Y & $ 389.85 & $ 401.60 & 2.9\% \\ \hline General - 3 units D D & Y & $ 45.80 & $ 56.30 & 3.0\% \\ \hline General - 3 units 12 months & Y & $ 1,114.05 & $ 1,147.50 & 2.9\% \\ \hline General - 3 units 12 months & Y & $ 458.75 & $ 472.60 & 2.9\% \\ \hline General - 3 units 12 months & Y & $ 458.75 & $ 472.60 & 2.9\% \\ \hline General - 3 units 3 months & Y & $ 1,130.65 & $ 1,350.00 & 2.9\% \\ \hline General - 3 units 12 months & Y & $ 1,350.00 & 2.9\% \\ \hline Group Fitness Pass & Y & $ 16.30 & $ 10.30 & 2.9\% \\ \hline $	Corporate - 30% 1 unit DD	Y	\$	26.70	\$	27.50	2.9%
Corporate - 40% 1 unit DD Y \$ 22.90 \$ 23.60 3.0% Corporate - 40% 2 unit DD Y \$ 27.90 \$ 28.70 2.8% Corporate - 40% 3 unit DD Y \$ 32.80 \$ 33.80 3.0% Corporate - 50% 1 unit DD Y \$ 19.10 \$ 19.70 3.0% Corporate - 50% 2 unit DD Y \$ 23.30 \$ 24.00 2.9% Corporate - 50% 3 unit DD Y \$ 27.30 \$ 28.10 2.8% Corporate Joining Fee Y \$ 10.00 \$ 10.00 0.0% Direct Debit Joining Fee Y \$ 10.00 \$ 10.00 0.0% General - 1 unit DD Y \$ 38.20 \$ 39.40 3.0% General - 1 unit 2 months Y \$ 38.20 \$ 39.40 3.0% General - 2 units 3 months Y \$ 916.80 \$ 944.30 2.9%	Corporate - 30% 2 unit DD	Y	\$	32.60	\$	33.60	3.0%
Corporate - 40% 2 unit DD Y \$ 27.90 \$ 28.70 2.8% Corporate - 40% 3 unit DD Y \$ 32.80 \$ 33.80 3.0% Corporate - 50% 1 unit DD Y \$ 19.10 \$ 19.70 3.0% Corporate - 50% 2 unit DD Y \$ 23.30 \$ 24.00 2.9% Corporate - 50% 3 unit DD Y \$ 27.30 \$ 28.10 2.8% Corporate Joining Fee Y \$ 10.00 \$ 10.00 0.0% Direct Debit Joining Fee Y \$ 50.00 \$ 50.00 0.0% General - 1 unit DD Y \$ 38.20 \$ 39.40 3.0% General - 1 unit 3 months Y \$ 38.20 \$ 39.40 3.0% General - 1 unit 12 months Y \$ 38.20 \$ 39.40 3.0% General - 2 units DD Y \$ 38.20 \$ 39.40 3.0%	Corporate - 30% 3 unit DD	Y	\$	38.20	\$	39.35	2.9%
Corporate - 40% 3 unit DDY\$ 32.80 \$ 33.80 3.0% Corporate - 50% 1 unit DDY\$ 19.10 \$ 19.70 3.0% Corporate - 50% 2 unit DDY\$ 23.30 \$ 24.00 2.9% Corporate - 50% 3 unit DDY\$ 27.30 \$ 28.10 2.8% Corporate Joining FeeY\$ 10.00 0.0% Direct Debit Joining FeeY\$ 50.00 \$ 50.00 0.0% Full Centre PassY\$ 25.75 \$ 26.50 2.8% General - 1 unit DDY\$ 321.15 \$ 330.80 2.9% General - 1 unit 3 monthsY\$ 596.35 \$ 614.30 2.9% General - 2 units 0DY\$ 39.40 3.0% General - 2 units DDY\$ 389.85 \$ 401.60 2.9% General - 2 units DDY\$ 389.85 \$ 401.60 2.9% General - 2 units 12 monthsY\$ 389.85 \$ 401.60 2.9% General - 2 units 12 monthsY\$ 54.60 \$ 56.30 3.0% General - 3 units 3DDY\$ 458.75 \$ 47.20 2.9% General - 3 units 12 monthsY\$ 51.60 \$ 2.9% General - 3 units 12 monthsY\$ 851.80 \$ 877.40 2.9% General - 3 units 12 monthsY\$ 16.30 \$ </td <td>Corporate - 40% 1 unit DD</td> <td>Y</td> <td>\$</td> <td>22.90</td> <td>\$</td> <td>23.60</td> <td>3.0%</td>	Corporate - 40% 1 unit DD	Y	\$	22.90	\$	23.60	3.0%
Corporate - 50% 1 unit DDY\$19.10\$19.703.0%Corporate - 50% 2 unit DDY\$23.30\$24.002.9%Corporate - 50% 3 unit DDY\$27.30\$28.102.8%Corporate Joining FeeY\$10.00\$10.000.0%Direct Debit Joining FeeY\$50.00\$50.000.0%Full Centre PassY\$25.75\$26.502.8%General - 1 unit DDY\$38.20\$39.403.0%General - 1 unit 3 monthsY\$321.15\$330.802.9%General - 1 unit 6 monthsY\$\$916.80\$944.302.9%General - 2 units DDY\$\$46.45\$47.903.0%General - 2 units DDY\$\$389.85\$401.602.9%General - 2 units DDY\$\$389.85\$401.602.9%General - 2 units DDY\$\$389.85\$401.602.9%General - 3 units 12 monthsY\$\$1,114.05\$1,147.502.9%General - 3 units DDY\$\$56.303.0%3.0%3.0%3.9%General - 3 units DDY\$\$\$56.303.0%3.0%General - 3 units DDY\$\$\$\$56.303.0%General - 3 units 12 months </td <td>Corporate - 40% 2 unit DD</td> <td>Y</td> <td>\$</td> <td>27.90</td> <td>\$</td> <td>28.70</td> <td>2.8%</td>	Corporate - 40% 2 unit DD	Y	\$	27.90	\$	28.70	2.8%
Corporate - 50% 2 unit DDY\$23.30\$24.002.9%Corporate - 50% 3 unit DDY\$27.30\$28.102.8%Corporate Joining FeeY\$10.00\$10.000.0%Direct Debit Joining FeeY\$50.00\$50.000.0%Full Centre PassY\$25.75\$26.502.8%General - 1 unit DDY\$38.20\$39.403.0%General - 1 unit 3 monthsY\$\$321.15\$330.802.9%General - 1 unit 6 monthsY\$\$596.35\$614.302.9%General - 1 unit 12 monthsY\$\$916.80\$944.302.9%General - 2 units DDY\$46.45\$47.903.0%General - 2 units DDY\$\$389.85\$401.602.9%General - 2 units 0 DY\$\$389.85\$401.602.9%General - 2 units 12 monthsY\$\$\$56.303.0%General - 3 units 12 monthsY\$\$\$56.303.0%General - 3 units 3 monthsY\$\$\$\$\$Y\$\$\$\$\$\$\$\$General - 3 units 12 monthsY\$\$\$\$\$\$Y\$\$\$\$\$\$\$\$\$ </td <td>Corporate - 40% 3 unit DD</td> <td>Y</td> <td></td> <td>32.80</td> <td>\$</td> <td>33.80</td> <td>3.0%</td>	Corporate - 40% 3 unit DD	Y		32.80	\$	33.80	3.0%
Corporate - 50% 3 unit DDY\$27.30\$28.102.8%Corporate Joining FeeY\$10.00\$10.000.0%Direct Debit Joining FeeY\$50.00\$50.000.0%Full Centre PassY\$25.75\$26.502.8%General - 1 unit DDY\$38.20\$39.403.0%General - 1 unit 3 monthsY\$321.15\$330.802.9%General - 1 unit 6 monthsY\$596.35\$614.302.9%General - 1 unit 12 monthsY\$916.80\$944.302.9%General - 2 units DDY\$46.45\$47.903.0%General - 2 units DDY\$389.85\$401.602.9%General - 2 units DDY\$389.85\$401.602.9%General - 2 units DDY\$389.85\$401.602.9%General - 2 units 0 monthsY\$724.10\$745.802.9%General - 3 units 0 DDY\$54.60\$56.303.0%General - 3 units DDY\$\$458.75\$472.602.9%General - 3 units 12 monthsY\$\$1310.65\$1,350.002.9%General - 3 units 12 monthsY\$\$16.30\$16.752.7%Lost CardY\$16.30\$16.752.7% <td>Corporate - 50% 1 unit DD</td> <td>Y</td> <td>\$</td> <td>19.10</td> <td>\$</td> <td>19.70</td> <td>3.0%</td>	Corporate - 50% 1 unit DD	Y	\$	19.10	\$	19.70	3.0%
Corporate Joining FeeY\$10.00\$10.000.0%Direct Debit Joining FeeY\$50.00\$50.000.0%Full Centre PassY\$25.75\$26.502.8%General - 1 unit DDY\$38.20\$39.403.0%General - 1 unit 3 monthsY\$321.15\$330.802.9%General - 1 unit 6 monthsY\$596.35\$614.302.9%General - 1 unit 12 monthsY\$916.80\$944.302.9%General - 2 units DDY\$46.45\$47.903.0%General - 2 units DDY\$389.85\$401.602.9%General - 2 units 3 monthsY\$389.85\$401.602.9%General - 2 units 12 monthsY\$54.60\$56.303.0%General - 3 units DDY\$458.75\$472.602.9%General - 3 units 3 monthsY\$\$851.80\$877.402.9%General - 3 units 12 monthsY\$\$1,310.65\$1,350.002.9%General - 3 units 12 monthsY\$\$16.30\$16.752.7%Lost CardY\$16.30\$16.752.7%10.00\$10.302.9%	Corporate - 50% 2 unit DD	Y	\$	23.30	\$	24.00	2.9%
Direct Debit Joining Fee Y \$ 50.00 \$ 50.00 0.0% Full Centre Pass Y \$ 25.75 \$ 26.50 2.8% General - 1 unit DD Y \$ 38.20 \$ 39.40 3.0% General - 1 unit 3 months Y \$ 321.15 \$ 330.80 2.9% General - 1 unit 6 months Y \$ 596.35 \$ 614.30 2.9% General - 1 unit 12 months Y \$ 916.80 \$ 944.30 2.9% General - 2 units DD Y \$ 46.45 \$ 47.90 3.0% General - 2 units DD Y \$ 389.85 \$ 401.60 2.9% General - 2 units 6 months Y \$ 389.85 \$ 401.60 2.9% General - 2 units 12 months Y \$ 389.85 \$ 401.60 2.9% General - 3 units DD Y \$ 54.60 \$ 56.30 3.0%	Corporate - 50% 3 unit DD	Y		27.30	\$	28.10	2.8%
Full Centre PassY\$25.75\$26.502.8%General - 1 unit DDY\$38.20\$39.403.0%General - 1 unit 3 monthsY\$321.15\$330.802.9%General - 1 unit 6 monthsY\$596.35\$614.302.9%General - 1 unit 12 monthsY\$916.80\$944.302.9%General - 2 units DDY\$46.45\$47.903.0%General - 2 units 3 monthsY\$389.85\$401.602.9%General - 2 units 6 monthsY\$389.85\$401.602.9%General - 2 units 12 monthsY\$\$745.802.9%General - 2 units 12 monthsY\$\$745.802.9%General - 3 units 12 monthsY\$\$56.303.0%General - 3 units 3 monthsY\$\$56.303.0%General - 3 units 4Y\$\$1.147.502.9%General - 3 units 5MonthsY\$\$56.303.0%General - 3 units 6 monthsY\$\$56.303.0%General - 3 units 12 monthsY\$\$1.310.65\$1.350.00Group Fitness PassY\$16.30\$16.752.7%Lost CardY\$10.00\$10.302.9%	Corporate Joining Fee	Y	\$	10.00	\$	10.00	0.0%
General - 1 unit DDY\$38.20\$39.403.0%General - 1 unit 3 monthsY\$321.15\$330.802.9%General - 1 unit 6 monthsY\$596.35\$614.302.9%General - 1 unit 12 monthsY\$916.80\$944.302.9%General - 2 units DDY\$46.45\$47.903.0%General - 2 units DDY\$389.85\$401.602.9%General - 2 units 3 monthsY\$389.85\$401.602.9%General - 2 units 12 monthsY\$54.60\$745.802.9%General - 2 units 12 monthsY\$\$1,147.502.9%General - 3 units 12 monthsY\$\$458.75\$472.602.9%General - 3 units 3 monthsY\$\$54.60\$56.303.0%General - 3 units 4 monthsY\$\$458.75\$472.602.9%General - 3 units 5 monthsY\$\$\$53.002.9%General - 3 units 12 monthsY\$\$\$50.002.9%Group Fitness PassY\$1.310.65\$1.350.002.9%Lost CardY\$16.30\$16.752.7%	Direct Debit Joining Fee	Y	\$	50.00	\$	50.00	0.0%
General - 1 unit 3 monthsY\$321.15\$330.802.9%General - 1 unit 6 monthsY\$596.35\$614.302.9%General - 1 unit 12 monthsY\$916.80\$944.302.9%General - 2 units DDY\$46.45\$47.903.0%General - 2 units 3 monthsY\$389.85\$401.602.9%General - 2 units 6 monthsY\$724.10\$745.802.9%General - 2 units 12 monthsY\$1,114.05\$1,147.502.9%General - 3 units 12 monthsY\$\$56.303.0%General - 3 units 5 monthsY\$\$56.303.0%General - 3 units 6 monthsY\$\$458.75\$472.60General - 3 units 6 monthsY\$\$351.80\$877.402.9%General - 3 units 12 monthsY\$\$1,310.65\$1,350.002.9%General - 3 units 12 monthsY\$\$16.30\$16.752.7%Lost CardY\$16.30\$16.752.7%	Full Centre Pass	Y	\$	25.75	\$	26.50	2.8%
General - 1 unit 6 monthsY\$596.35\$614.302.9%General - 1 unit 12 monthsY\$916.80\$944.302.9%General - 2 units DDY\$46.45\$47.903.0%General - 2 units 3 monthsY\$389.85\$401.602.9%General - 2 units 6 monthsY\$724.10\$745.802.9%General - 2 units 12 monthsY\$724.10\$745.802.9%General - 2 units 12 monthsY\$54.60\$56.303.0%General - 3 units DDY\$54.60\$56.303.0%General - 3 units 3 monthsY\$458.75\$472.602.9%General - 3 units 12 monthsY\$1,310.65\$1,350.002.9%General - 3 units 12 monthsY\$1,310.65\$1,350.002.9%Group Fitness PassY\$16.30\$16.752.7%Lost CardY\$10.00\$10.302.9%	General - 1 unit DD	Y	\$	38.20	\$	39.40	3.0%
General - 1 unit 12 monthsY\$916.80\$944.302.9%General - 2 units DDY\$46.45\$47.903.0%General - 2 units 3 monthsY\$389.85\$401.602.9%General - 2 units 6 monthsY\$724.10\$745.802.9%General - 2 units 12 monthsY\$1,114.05\$1,147.502.9%General - 3 units DDY\$54.60\$56.303.0%General - 3 units DDY\$\$458.75\$472.602.9%General - 3 units 3 monthsY\$\$51.80\$877.402.9%General - 3 units 12 monthsY\$\$1,310.65\$1,350.002.9%General - 3 units 6 monthsY\$\$16.30\$16.752.7%Lost CardY\$10.00\$10.302.9%	General - 1 unit 3 months	Y	\$	321.15	\$	330.80	2.9%
General - 2 units DDY\$46.45\$47.903.0%General - 2 units 3 monthsY\$389.85\$401.602.9%General - 2 units 6 monthsY\$724.10\$745.802.9%General - 2 units 12 monthsY\$1,114.05\$1,147.502.9%General - 3 units DDY\$54.60\$56.303.0%General - 3 units 3 monthsY\$458.75\$472.602.9%General - 3 units 6 monthsY\$\$458.75\$472.602.9%General - 3 units 12 monthsY\$\$851.80\$877.402.9%General - 3 units 12 monthsY\$\$1,310.65\$1,350.002.9%Group Fitness PassY\$16.30\$16.752.7%Lost CardY\$10.00\$10.302.9%	General - 1 unit 6 months	Y	\$	596.35	\$	614.30	2.9%
General - 2 units 3 monthsY\$389.85\$401.602.9%General - 2 units 6 monthsY\$724.10\$745.802.9%General - 2 units 12 monthsY\$1,114.05\$1,147.502.9%General - 3 units DDY\$54.60\$56.303.0%General - 3 units 3 monthsY\$458.75\$472.602.9%General - 3 units 6 monthsY\$\$851.80\$877.402.9%General - 3 units 12 monthsY\$\$1,310.65\$1,350.002.9%Group Fitness PassY\$16.30\$16.752.7%Lost CardY\$10.00\$10.302.9%	General - 1 unit 12 months	Y	\$	916.80	\$	944.30	2.9%
General - 2 units 6 monthsY\$724.10\$745.802.9%General - 2 units 12 monthsY\$1,114.05\$1,147.502.9%General - 3 units DDY\$54.60\$56.303.0%General - 3 units 3 monthsY\$458.75\$472.602.9%General - 3 units 6 monthsY\$851.80\$877.402.9%General - 3 units 12 monthsY\$1,310.65\$1,350.002.9%Group Fitness PassY\$16.30\$16.752.7%Lost CardY\$10.00\$10.302.9%	General - 2 units DD	Y	\$	46.45	\$	47.90	3.0%
General - 2 units 12 monthsY\$1,114.05\$1,147.502.9%General - 3 units DDY\$54.60\$56.303.0%General - 3 units 3 monthsY\$458.75\$472.602.9%General - 3 units 6 monthsY\$851.80\$877.402.9%General - 3 units 12 monthsY\$1,310.65\$1,350.002.9%Group Fitness PassY\$16.30\$16.752.7%Lost CardY\$10.00\$10.302.9%	General - 2 units 3 months	Y	\$	389.85	\$	401.60	2.9%
General - 3 units DDY\$54.60\$56.303.0%General - 3 units 3 monthsY\$458.75\$472.602.9%General - 3 units 6 monthsY\$851.80\$877.402.9%General - 3 units 12 monthsY\$1,310.65\$1,350.002.9%Group Fitness PassY\$16.30\$16.752.7%Lost CardY\$10.00\$10.302.9%	General - 2 units 6 months	Y	\$	724.10	\$	745.80	2.9%
General - 3 units 3 monthsY\$458.75\$472.602.9%General - 3 units 6 monthsY\$851.80\$877.402.9%General - 3 units 12 monthsY\$1,310.65\$1,350.002.9%Group Fitness PassY\$16.30\$16.752.7%Lost CardY\$10.00\$10.302.9%	General - 2 units 12 months	Y	\$	1,114.05	\$	1,147.50	2.9%
General - 3 units 6 monthsY\$851.80\$877.402.9%General - 3 units 12 monthsY\$1,310.65\$1,350.002.9%Group Fitness PassY\$16.30\$16.752.7%Lost CardY\$10.00\$10.302.9%	General - 3 units DD	Y	\$	54.60	\$	56.30	3.0%
General - 3 units 12 monthsY\$1,310.65\$1,350.002.9%Group Fitness PassY\$16.30\$16.752.7%Lost CardY\$10.00\$10.302.9%	General - 3 units 3 months	Y	\$	458.75	\$	472.60	2.9%
Group Fitness Pass Y \$ 16.30 \$ 16.75 2.7% Lost Card Y \$ 10.00 \$ 10.30 2.9%	General - 3 units 6 months	Y	\$	851.80	\$	877.40	2.9%
Lost Card Y \$ 10.00 \$ 10.30 2.9%	General - 3 units 12 months	Y	\$	1,310.65	\$	1,350.00	2.9%
Lost Card Y \$ 10.00 \$ 10.30 2.9%	Group Fitness Pass	Y	\$	16.30	\$	16.75	2.7%
Membership Upgrade Fee Y \$ 8.00 \$ 8.00 0.0%	Lost Card	Y		10.00	\$	10.30	2.9%
	Membership Upgrade Fee	Y	\$	8.00	\$	8.00	0.0%

Description of Fees and Charges	007		2018/2019	2019/2020	
	GST		Fee	Fee	Variance
	Y/N		Inc GST	Inc GST	(%)
Motel Full Centre	Y	\$	20.60	\$ 21.20	2.8%
Motel Group Fitness Pass	Y	\$	12.65	\$ 13.05	3.1%
Off Peak - 1 unit DD	Y	\$	19.10	\$ 19.70	3.0%
Off Peak - 1 unit 3 months	Y	\$	160.60	\$ 165.40	2.9%
Off Peak - 1 unit 6 months	Y	\$	298.00	\$ 307.10	3.0%
Off Peak - 1 unit 12 months	Y	\$	458.40	\$ 472.20	2.9%
Off Peak - 2 units DD	Y	\$	23.20	\$ 23.90	2.9%
Off Peak - 2 units 3 months	Y	\$	195.00	\$ 200.80	2.9%
Off Peak - 2 units 6 months	Y	\$	362.00	\$ 372.90	2.9%
Off Peak - 2 units 12 months	Y	\$	557.00	\$ 573.70	2.9%
Off Peak - 3 units DD	Y	\$	27.30	\$ 28.10	2.8%
Off Peak - 3 units 3 months	Y	\$	229.40	\$ 236.30	2.9%
Off Peak - 3 units 6 months	Y	\$	425.90	\$ 438.70	2.9%
Off peak - 3 units 12 months	Y	\$	655.20	\$ 675.00	2.9%
Over 60s - 1 unit DD	Y	\$	22.95	\$ 23.60	2.8%
Over 60s - 1 unit 3 months	Y	\$	238.95	\$ 246.15	2.9%
Over 60s - 1 unit 6 months	Y	\$	357.80	\$ 368.50	2.9%
Over 60s - 1 unit 12 months	Y	\$	682.05	\$ 566.60	(20.4%)
Over 60s - 2 units DD	Y	\$	27.90	\$ 28.70	2.8%
Over 60s - 2 units 3 months	Y	\$	233.90	\$ 240.90	2.9%
Over 60s - 2 units 6 months	Y	\$	538.75	\$ 554.90	2.9%
Over 60s - 2 units 12 months	Y	\$	668.35	\$ 688.40	2.9%
Over 60s - 3 units DD	Y	\$	32.75	\$ 33.70	2.8%
Over 60s - 3 units 3 months	Y	\$	275.00	\$ 283.20	2.9%
Over 60s - 3 units 6 months	Y	\$	511.10	\$ 526.40	2.9%
Over 60s - 3 units 12 months	Y	\$	786.40	\$ 810.00	2.9%
Over 60s Group Fitness Pass	Y	\$	10.00	\$ 10.30	2.9%
Pensioner Full Centre	Y	\$	16.60	\$ 17.10	2.9%
Pensioner Group Fitness Pass	Y	\$	10.00	\$ 10.30	2.9%
Promotional joining fee	Y	\$	10.00	\$ 10.30	2.9%
Promotional Membership - DD	Y	\$	30.00	\$ 30.90	2.9%
Promotional Membership - Up Front	Y	\$	30.00	\$ 30.90	2.9%
Promotional Membership - Up Front	Y	\$	40.00	\$ 41.20	2.9%
Promotional Membership - Up Front	Y	\$	50.00	\$ 51.50	2.9%
Promotional Membership - Up Front	Y	\$	60.00	\$ 61.80	2.9%
Promotional Membership - Up Front	Y	\$	70.00	\$ 72.10	2.9%
Promotional Membership - Up Front	Y	\$	100.00	\$ 103.00	2.9%
Rumbalara - 20 Full Centre	Y	\$	293.15	\$ 302.00	2.9%
Rumbalara - 3 units 3 months	Y	\$	412.90	\$ 425.30	2.9%
Student - 1 unit 3 months	Y	\$	128.00	\$ 131.85	2.9%
Student - 2 units 3 months	Y	\$	155.90	\$ 160.60	2.9%
Student - 3 units 3 months	Y	\$	183.50	\$ 189.00	2.9%
Swim Club - 2 unit DD	Y	\$	28.35	\$ 29.20	2.9%
Swim Club - 2 unit 12 months	Y	\$	680.85	\$ 701.25	2.9%
Swim Club - 3 unit DD	Ŷ	\$	32.95	\$ 34.00	3.1%
Swim Club - 3 unit 12 months	Ŷ	\$	790.95	\$ 814.70	2.9%
Transfer Fee	N	\$	41.00	\$ 42.00	2.4%
		r			

AQUATIC FACILITIEs - Aquamoves LTS (per lesson) Adult Fitness N \$ 22.50 \$ 23.00 2.2% Beginner Adult or Intermediate N \$ 18.50 \$ 19.00 2.6% Teenage Fitness N \$ 20.00 \$ 20.50 2.4% Express Lessons N \$ 15.50 \$ 16.00 3.1% Bronze N \$ 17.50 \$ 2.850 3.5% Swim School N \$ 15.50 \$ 16.00 3.1% Learn to Swim Private Lessons 1:1 N \$ 36.00 \$ 37.00 2.7% Learn to Swim Private Lessons 1:2 DD N \$ 47.50 \$ 48.00 3.1% Learn to Swim Private Lessons 1:2 DD N \$ 47.50 \$ 48.00 3.1% Gyaud 1 hour N \$ 2.65.0 3.8% Squad 1 hour \$ 2.45.0 2.0% Squad 0 D N \$	Description of Fees and Charges	GST Y/N	2	2018/2019 Fee Inc GST		2019/2020 Fee Inc GST	Variance (%)
Beginner Adult or Intermediate N \$ 18.50 \$ 19.00 2.6% Teenage Fitness N \$ 20.00 \$ 20.50 2.4% Express Lessons N \$ 31.50 \$ 32.50 3.1% Bronze N \$ 17.50 \$ 18.00 2.8% Swim School N \$ 17.50 \$ 28.50 3.5% Swim School N \$ 15.50 \$ 16.00 3.1% Learn to Swim Private Lessons 1:1 N \$ 36.00 \$ 37.00 2.7% Learn to Swim Private Lessons 1:2 N \$ 46.50 \$ 48.00 3.1% Learn to Swim Private Lessons 1:2 DD N \$ 25.50 \$ 26.50 3.8% PWD 1:1 N \$ 27.50 \$ 28.50 3.5% Squad 1 hour N \$ 17.50 \$ 18.00 2.8% Squad 0 D N <th>AQUATIC FACILITIES - Aquamoves LTS (per lesson)</th> <th></th> <th></th> <th></th> <th></th> <th></th> <th></th>	AQUATIC FACILITIES - Aquamoves LTS (per lesson)						
Teenage Fitness N \$ 20.00 \$ 20.50 2.4% Teenage Fitness N \$ 31.50 \$ 32.50 3.1% Bronze N \$ 11.50 \$ 16.00 3.1% Bronze N \$ 17.50 \$ 18.00 2.8% Bronze N \$ 27.50 \$ 28.50 3.5% Swim School N \$ 24.00 \$ 24.50 2.0% Learn to Swim Private Lessons 1:1 DD N \$ 37.00 2.7% 18.00 2.8% PWD 1:1 N \$ 37.50 \$ 7.5.50 2.6% Learn to Swim Private Lessons 1:2 DD N \$ 7.5.50 \$ 2.6% PWD 1:1 N \$ 25.50 \$ 2.6.50 3.8% Gaud DD N \$ 17.50 \$ 18.00 2.4% Squad DD N \$ 27.50 \$	Adult Fitness	Ν		22.50	\$	23.00	2.2%
Teenage Fitness N \$ 31.50 \$ 32.50 3.1% Express Lessons N \$ 17.50 \$ 16.00 3.1% Bronze N \$ 17.50 \$ 18.00 2.8% Bronze N \$ 27.50 \$ 28.50 3.5% Swim School N \$ 27.50 \$ 28.50 3.5% Learn to Swim Private Lessons 1:1 N \$ 24.00 \$ 37.00 2.7% Learn to Swim Private Lessons 1:1 DD N \$ 57.00 \$ 58.50 2.6% Learn to Swim Private Lessons 1:2 DD N \$ 75.50 \$ 75.50 2.650 3.8% PWD 1:1 N \$ 25.50 \$ 26.50 3.8% Squad 1 hour N \$ 17.50 \$ 18.00 2.4% Squad 1 hour N \$ 27.50 \$ 28.50 2.6% Active Kids Membership- Term N \$ 24.00 \$ 24.00 \$ 24.00 \$ 24.00 \$ 24.00 \$ 24.00 \$ 32.00 3.1% Bootcamp - 8 Week - Member N \$ 21.500 \$ 28.50 2.6% <td>Beginner Adult or Intermediate</td> <td>Ν</td> <td>-</td> <td>18.50</td> <td></td> <td>19.00</td> <td>2.6%</td>	Beginner Adult or Intermediate	Ν	-	18.50		19.00	2.6%
Express Lessons N \$ 15.50 \$ 16.00 3.1% Bronze N \$ 17.50 \$ 18.00 2.8% Swim School N \$ 27.50 \$ 18.00 2.8% Swim School N \$ 15.50 \$ 16.00 3.1% Learn to Swim Private Lessons 1:1 N \$ 24.50 2.0% Learn to Swim Private Lessons 1:2 N \$ 46.00 \$ 37.00 2.7% Learn to Swim Private Lessons 1:2 N \$ 46.00 \$ 37.00 2.7% Learn to Swim Private Lessons 1:2 DD N \$ 74.50 \$ 48.00 3.1% Learn to Swim Private Lessons 1:2 DD N \$ 74.50 \$ 28.50 3.8% PWD 1:1 DD N \$ 47.50 \$ 28.50 3.5% Transition Squad DD N \$ 21.50 \$ 28.50 3.5% Active Kids Membership- Term	Teenage Fitness	Ν		20.00	\$	20.50	2.4%
Bronze N \$ 17.50 \$ 18.00 2.8% Bronze N \$ 27.50 \$ 28.50 3.5% Swim School N \$ 15.50 \$ 16.00 3.1% Learn to Swim Private Lessons 1:1 N \$ 24.00 \$ 24.00 \$ 24.00 \$ 24.00 \$ 24.00 \$ 24.00 \$ 24.00 \$ 24.00 \$ 27.50 \$ 28.50 2.0% Learn to Swim Private Lessons 1:1 N \$ 37.00 2.7% Learn to Swim Private Lessons 1:2 N \$ 46.50 \$ 48.00 3.1% Learn to Swim Private Lessons 1:2 N \$ 73.50 \$ 75.50 2.6% PWD 1:1 D N \$ 17.50 \$ 18.00 2.8% 5 3.16.00 4.4% 5 14.00 2.4% 5 3.5% Transition Squad DD N \$ 15.00 \$ 3.50 <td< td=""><td>Teenage Fitness</td><td>Ν</td><td></td><td></td><td>-</td><td></td><td></td></td<>	Teenage Fitness	Ν			-		
Bronze N \$ 27.50 \$ 28.50 3.5% Swim School N \$ 15.50 \$ 16.00 3.1% Learn to Swim Private Lessons 1:1 N \$ 36.00 \$ 24.00 \$ 24.50 2.0% Learn to Swim Private Lessons 1:1 DD N \$ 57.00 \$ 58.50 2.6% Learn to Swim Private Lessons 1:2 DD N \$ 73.50 \$ 75.50 2.6% Learn to Swim Private Lessons 1:2 DD N \$ 73.50 \$ 75.50 2.6% PWD 1:1 DD N \$ 27.50 \$ 28.50 3.5% Squad 1 hour N \$ 17.50 \$ 18.00 2.8% Squad DD N \$ 27.50 \$ 28.50 3.5% Active Kids Membership - Term Y \$ 15.00 \$ 15.00 3.2% Active Kids Membership - DD Y \$ 150.00 \$ 32.00	Express Lessons	Ν	-	15.50	\$	16.00	3.1%
Swim School N \$ 15.50 \$ 16.00 3.1% Learn to Swim Private Lessons 1:1 N \$ 36.00 \$ 37.00 2.7% Learn to Swim Private Lessons 1:1 DD N \$ 36.00 \$ 37.00 2.7% Learn to Swim Private Lessons 1:2 DD N \$ 46.50 \$ 48.00 3.1% Learn to Swim Private Lessons 1:2 DD N \$ 27.50 \$ 26.50 3.6% PWD 1:1 DD N \$ 27.50 \$ 26.50 3.8% Squad DD N \$ 17.50 \$ 18.00 2.4% Transition Squad 0.5 hour N \$ 21.53 \$ 16.00 4.4% Transition Squad DD N \$ 215.30 \$ 16.00 4.4% Active Kids Membership- Term Y \$ 150.00 \$ 155.00 3.2% Active Kids Membership - DD Y \$ 25.00 \$ 26.00 3.8%	Bronze	Ν		17.50	_	18.00	2.8%
Learn to Swim Private Lessons 1:1 N \$ 24.00 \$ 24.50 2.0% Learn to Swim Private Lessons 1:1 DD N \$ 57.00 \$ 58.50 2.6% Learn to Swim Private Lessons 1:2 DD N \$ 46.50 \$ 48.00 3.1% Learn to Swim Private Lessons 1:2 DD N \$ 73.50 \$ 75.50 2.6% PWD 1:1 DD N \$ 21.00 \$ 44.00 \$ 41.00 2.4% Squad 1 hour N \$ 17.50 \$ 18.00 2.8% Squad DD N \$ 27.50 \$ 28.50 3.5% Transition Squad DD N \$ 27.50 \$ 28.50 3.8% Active Kids Membership- Term Y \$ 150.00 \$ 155.00 3.2% Active Kids Membership - DD Y \$ 25.00 \$ 26.00 3.8% Bootcamp - 8 week - Non Member Y \$ 310.00 3.30	Bronze	Ν		27.50	-	28.50	3.5%
Learn to Swim Private Lessons 1:1 N \$ 36.00 \$ 37.00 2.7% Learn to Swim Private Lessons 1:1 DD N \$ 57.00 \$ 58.50 2.6% Learn to Swim Private Lessons 1:2 DD N \$ 73.50 \$ 75.50 2.6% PWD 1:1 N \$ 25.50 \$ 26.50 3.8% PWD 1:1 DD N \$ 41.00 2.4% 5 3.1% Squad DD N \$ 47.50 \$ 18.00 2.8% Squad DD N \$ 15.30 \$ 16.00 4.4% Transition Squad D.5 hour N \$ 21.50 \$ 26.50 3.5% Transition Squad DD N \$ 21.50 \$ 16.00 4.4% Active Kids Membership-Term Y \$ 150.00 \$ 155.00 3.2% Active Kids Membership - DD Y \$ 25.00 \$ 26.00 3.8% Boot		Ν		15.50	\$	16.00	3.1%
Learn to Swim Private Lessons 1:1 DD N \$ 57.00 \$ 58.50 2.6% Learn to Swim Private Lessons 1:2 N \$ 46.50 \$ 48.00 3.1% Learn to Swim Private Lessons 1:2 DD N \$ 73.50 \$ 75.50 2.6% PWD 1:1 N \$ 25.50 \$ 2.650 3.8% PWD 1:1 DD N \$ 41.00 2.4% Squad 1 hour N \$ 17.50 \$ 18.00 2.8% Squad 0.5 hour N \$ 17.50 \$ 28.50 3.5% Transition Squad 0.5 hour N \$ 15.30 \$ 16.00 4.4% Transition Squad DD N \$ 24.00 \$ 24.50 2.0% AQUATIC FACILITIES - Aquamoves Program - - - - Active Kids Membership - Term Y \$ 150.00 \$ 130.00 3.8% Bootcamp - 8 Week - Member Y \$ 130.00 \$ 320.00 3.1% Bootcamp - 6 week - Member Y \$ 255.00 \$ 265.00 3.5% Bootcamp - 4 week Extension - Non Member Y \$ 55.	Learn to Swim - DD	Ν		24.00	\$	24.50	2.0%
Learn to Swim Private Lessons 1:2 N \$ 46.50 \$ 48.00 3.1% Learn to Swim Private Lessons 1:2 DD N \$ 73.50 \$ 75.50 2.6% PWD 1:1 N \$ 25.50 \$ 26.50 3.8% PWD 1:1 DD N \$ 40.00 \$ 41.00 2.4% Squad 1 hour N \$ 17.50 \$ 18.00 2.8% Squad DD N \$ 27.50 \$ 28.50 3.5% Transition Squad D.5 hour N \$ 15.30 \$ 16.00 4.4% Transition Squad DD N \$ 24.50 2.0% 24.50 2.0% Active Kids Membership-Term Y \$ 150.00 \$ 150.00 3.8% Bootcamp - 8 week - Member Y \$ 125.00 \$ 130.00 3.8% Bootcamp - 6 week - Non Member Y \$ 95.00 \$ 100.00 5.0%	Learn to Swim Private Lessons 1:1	Ν	\$	36.00	\$	37.00	2.7%
Learn to Swim Private Lessons 1:2 DD N \$ 73.50 \$ 75.50 2.6% PWD 1:1 N \$ 25.50 \$ 26.50 3.8% PWD 1:1 DD N \$ 40.00 \$ 41.00 2.4% Squad 1 hour N \$ 17.50 \$ 18.00 2.8% Squad DD N \$ 27.50 \$ 28.50 3.5% Transition Squad 0.5 hour N \$ 15.30 \$ 16.00 4.4% Transition Squad DD N \$ 24.00 \$ 24.50 2.0% ACtive Kids Membership - Term Y \$ 150.00 \$ 155.00 3.2% Active Kids Membership - DD Y \$ 25.00 \$ 26.00 3.8% Bootcamp - 8 Week - Member Y \$ 130.00 3.20.00 3.1% Bootcamp - 6 week - Non Member Y \$ 95.00 \$ 100.00 5.0% Bootcamp - 6 week - Non m	Learn to Swim Private Lessons 1:1 DD	Ν		57.00	\$	58.50	2.6%
PWD 1:1 N \$ 25.50 \$ 26.50 3.8% PWD 1:1 DD N \$ 40.00 \$ 41.00 2.4% Squad 1 hour N \$ 17.50 \$ 18.00 2.8% Squad DD N \$ 27.50 \$ 28.50 3.5% Transition Squad 0.5 hour N \$ 15.30 \$ 16.00 4.4% Transition Squad DD N \$ 24.00 \$ 24.50 2.0% AQUATIC FACILITIES - Aquamoves Program -<	Learn to Swim Private Lessons 1:2	N		46.50	\$	48.00	3.1%
PWD 1:1 DD N \$ 40.00 \$ 41.00 2.4% Squad 1 hour N \$ 17.50 \$ 18.00 2.8% Squad DD N \$ 27.50 \$ 28.50 3.5% Transition Squad DD N \$ 15.30 \$ 16.00 4.4% Transition Squad DD N \$ 24.50 2.0% Active Kids Membership- Term Y \$ 150.00 \$ 155.00 3.2% Active Kids Membership - DD Y \$ 25.00 \$ 26.00 3.8% Bootcamp - 8 Week - Member Y \$ 125.00 \$ 130.00 3.8% Bootcamp - 6 week - Non Member Y \$ 275.00 \$ 285.00 3.5% Bootcamp - 6 week - Non member Y \$ 275.00 \$ 285.00 3.5% Bootcamp - 4 week Extension - Member Y \$ 275.00 \$ 250.00 0.0% Bootcamp - 4 week Extension - Non Member	Learn to Swim Private Lessons 1:2 DD	Ν	\$	73.50	\$	75.50	2.6%
Squad 1 hour N \$ 17.50 \$ 18.00 2.8% Squad DD N \$ 27.50 \$ 28.50 3.5% Transition Squad D.5 hour N \$ 15.30 \$ 16.00 4.4% Transition Squad DD N \$ 24.00 \$ 24.50 2.0% AQUATIC FACILITIES - Aquamoves Program -	PWD 1:1	Ν		25.50	\$	26.50	3.8%
Squad DD N \$ 27.50 \$ 28.50 3.5% Transition Squad 0.5 hour N \$ 15.30 \$ 16.00 4.4% Transition Squad DD N \$ 24.00 \$ 24.50 2.0% AQUATIC FACILITIES - Aquamoves Program Transition Squad DD Y \$ 150.00 \$ 155.00 3.2% Active Kids Membership - Term Y \$ 150.00 \$ 155.00 3.2% Active Kids Membership - DD Y \$ 25.00 \$ 26.00 3.8% Bootcamp - 8 week - Member Y \$ 130.00 \$ 320.00 3.1% Bootcamp - 6 week - Non Member Y \$ 95.00 \$ 100.00 5.0% Bootcamp - 6 week - Non member Y \$ 255.00 \$ 55.00 0.0% Bootcamp - 4 week Extension - Non Member Y \$ 95.00 \$ 100.00 5.0% Community Child Group Fitness Y \$	PWD 1:1 DD	Ν	\$	40.00	\$	41.00	2.4%
Transition Squad 0.5 hour N \$ 15.30 \$ 16.00 4.4% Transition Squad DD N \$ 24.00 \$ 24.50 2.0% AQUATIC FACILITIES - Aquamoves Program - </td <td>Squad 1 hour</td> <td>Ν</td> <td>\$</td> <td>17.50</td> <td>\$</td> <td>18.00</td> <td>2.8%</td>	Squad 1 hour	Ν	\$	17.50	\$	18.00	2.8%
Transition Squad DD N \$ 24.00 \$ 24.50 2.0% AQUATIC FACILITIES - Aquamoves Program X \$ 150.00 \$ 155.00 3.2% Active Kids Membership - DD Y \$ 25.00 \$ 26.00 3.8% Bootcamp - 8 Week - Member Y \$ 125.00 \$ 130.00 3.8% Bootcamp - 8 week - Non Member Y \$ 95.00 \$ 130.00 3.8% Bootcamp - 6 week - Member Y \$ 95.00 \$ 100.00 5.0% Bootcamp - 6 week - Non Member Y \$ 95.00 \$ 100.00 5.0% Bootcamp - 6 week - Non member Y \$ 95.00 \$ 100.00 5.0% Bootcamp - 4 week Extension - Member Y \$ 95.00 \$ 100.00 5.0% Community Child Group Fitness Y \$ 8.10 \$ 8.50 4.7% Extreme Measures - 6 week Program - Member Y \$ 105.00<	Squad DD	Ν	\$	27.50	\$	28.50	3.5%
AQUATIC FACILITIES - Aquamoves Program Active Kids Membership- Term Y \$ 150.00 \$ 155.00 3.2% Active Kids Membership - DD Y \$ 25.00 \$ 26.00 3.8% Bootcamp - 8 Week - Member Y \$ 125.00 \$ 130.00 3.8% Bootcamp - 8 week - Non Member Y \$ 310.00 \$ 320.00 3.1% Bootcamp - 6 week - Non Member Y \$ 95.00 \$ 100.00 5.0% Bootcamp - 6 week - Non member Y \$ 275.00 \$ 285.00 3.5% Bootcamp - 4 week Extension - Member Y \$ 25.00 \$ 55.00 0.0% Bootcamp - 4 Week Extension - Non Member Y \$ 95.00 \$ 100.00 5.0% Community Child Group Fitness Y \$ 95.00 \$ 110.00 4.5% Extreme Measures - 6 Week Program - Member Y \$ 185.00 \$ 190.00 2.6% <	Transition Squad 0.5 hour	Ν	\$	15.30	\$	16.00	4.4%
Active Kids Membership- Term Y \$ 150.00 \$ 155.00 3.2% Active Kids Membership - DD Y \$ 25.00 \$ 26.00 3.8% Bootcamp - 8 Week - Member Y \$ 125.00 \$ 130.00 3.8% Bootcamp - 8 week - Non Member Y \$ 310.00 \$ 320.00 3.1% Bootcamp - 6 week - Member Y \$ 310.00 \$ 320.00 3.1% Bootcamp - 6 week - Non member Y \$ 95.00 \$ 100.00 5.0% Bootcamp - 4 week Extension - Member Y \$ 275.00 \$ 285.00 3.5% Bootcamp - 4 week Extension - Non Member Y \$ 95.00 \$ 100.00 5.0% Bootcamp - 4 week Extension - Non Member Y \$ 95.00 \$ 100.00 5.0% Community Child Group Fitness Y \$ 8.10 \$ 8.50 4.7% Extreme Measures - 6 week Program - Member Y \$ 105.00 \$ 110.00 4.5% Extreme Measures - 4	Transition Squad DD	Ν	\$	24.00	\$	24.50	2.0%
Active Kids Membership - DD Y \$ 25.00 \$ 26.00 3.8% Bootcamp - 8 Week - Member Y \$ 125.00 \$ 130.00 3.8% Bootcamp - 8 week - Non Member Y \$ 310.00 \$ 320.00 3.1% Bootcamp - 6 week - Member Y \$ 95.00 \$ 100.00 5.0% Bootcamp - 6 week - Non member Y \$ 275.00 \$ 285.00 3.5% Bootcamp - 6 week - Non member Y \$ 55.00 \$ 55.00 0.0% Bootcamp - 4 week Extension - Member Y \$ 95.00 \$ 100.00 5.0% Bootcamp - 4 Week Extension - Non Member Y \$ 95.00 \$ 100.00 5.0% Community Child Group Fitness Y \$ 8.50 4.7% Extreme Measures - 6 week Program - Member Y \$ 105.00 \$ 110.00 4.5% Extreme Measures - 6 week Extension - Member Y \$ 185.00 \$ 190.00 2.6% Extreme Measures - 4 week Extension - Member	AQUATIC FACILITIES - Aquamoves Program						
Bootcamp - 8 Week - Member Y \$ 125.00 \$ 130.00 3.8% Bootcamp - 8 week - Non Member Y \$ 310.00 \$ 320.00 3.1% Bootcamp - 6 week - Member Y \$ 95.00 \$ 100.00 5.0% Bootcamp - 6 week - Non member Y \$ 275.00 \$ 285.00 3.5% Bootcamp - 4 week Extension - Member Y \$ 55.00 \$ 55.00 0.0% Bootcamp - 4 Week Extension - Non Member Y \$ 95.00 \$ 100.00 5.0% Community Child Group Fitness Y \$ 8.10 \$ 8.50 4.7% Extreme Measures - 6 week Program - Member Y \$ 105.00 \$ 110.00 4.5% Extreme Measures - 6 Week Program - Non Member Y \$ 185.00 \$ 190.00 2.6% Extreme Measures - 4 week Extension - Non Member Y \$ 180.00 \$ 3.8% Happy Steps Y \$	Active Kids Membership- Term	Y	\$	150.00	\$	155.00	3.2%
Bootcamp - 8 week - Non Member Y \$ 310.00 \$ 320.00 3.1% Bootcamp - 6 week - Member Y \$ 95.00 \$ 100.00 5.0% Bootcamp - 6 week - Non member Y \$ 275.00 \$ 285.00 3.5% Bootcamp - 4 week Extension - Member Y \$ 55.00 \$ 55.00 0.0% Bootcamp - 4 week Extension - Nember Y \$ 95.00 \$ 100.00 5.0% Bootcamp - 4 week Extension - Nember Y \$ 95.00 \$ 100.00 5.0% Bootcamp - 4 Week Extension - Non Member Y \$ 95.00 \$ 100.00 5.0% Community Child Group Fitness Y \$ 8.10 \$ 8.50 4.7% Extreme Measures - 6 week Program - Member Y \$ 105.00 \$ 110.00 4.5% Extreme Measures - 6 Week Program - Non Member Y \$ 185.00 \$ 190.00 2.6% Extreme Measures - 4 week Extension - Non Member Y \$ 185.00 \$ 130.00 3.8% Happy Steps Y \$ 8.10 \$ 8.40 3.6% Purchase of Councils Public Liability Insurance Y<	Active Kids Membership - DD	Y	\$	25.00	\$	26.00	3.8%
Bootcamp - 6 week - Member Y \$ 95.00 \$ 100.00 5.0% Bootcamp - 6 week - Non member Y \$ 275.00 \$ 285.00 3.5% Bootcamp - 4 week Extension - Member Y \$ 55.00 \$ 55.00 0.0% Bootcamp - 4 Week Extension - Non Member Y \$ 95.00 \$ 100.00 5.0% Bootcamp - 4 Week Extension - Non Member Y \$ 95.00 \$ 100.00 5.0% Bootcamp - 4 Week Extension - Non Member Y \$ 95.00 \$ 100.00 5.0% Community Child Group Fitness Y \$ 8.10 \$ 8.50 4.7% Extreme Measures - 6 week Program - Non Member Y \$ 105.00 \$ 110.00 4.5% Extreme Measures - 4 week Extension - Member Y \$ 185.00 \$ 190.00 2.6% Extreme Measures - 4 week Extension - Non Member Y \$ 130.00 3.8% Happy Steps Y \$	Bootcamp - 8 Week - Member	Y	\$	125.00	\$	130.00	3.8%
Bootcamp - 6 week - Non member Y \$ 275.00 \$ 285.00 3.5% Bootcamp - 4 week Extension - Member Y \$ 55.00 \$ 55.00 0.0% Bootcamp - 4 Week Extension - Non Member Y \$ 95.00 \$ 100.00 5.0% Bootcamp - 4 Week Extension - Non Member Y \$ 8.10 \$ 8.50 4.7% Community Child Group Fitness Y \$ 105.00 \$ 110.00 4.5% Extreme Measures - 6 week Program - Member Y \$ 105.00 \$ 190.00 2.6% Extreme Measures - 6 Week Program - Non Member Y \$ 185.00 \$ 190.00 2.6% Extreme Measures - 4 week Extension - Member Y \$ 185.00 \$ 130.00 3.8% Happy Steps Y \$ 8.10 \$ 8.40 3.6% Personal Training Weekly Facility Hire Y \$ 8.10 \$ 8.40 3.6% Purchase of Councils Public Liability Insu	Bootcamp - 8 week - Non Member	Y	\$	310.00	\$	320.00	3.1%
Bootcamp - 4 week Extension - Member Y \$ 55.00 \$ 55.00 0.0% Bootcamp - 4 Week Extension - Non Member Y \$ 95.00 \$ 100.00 5.0% Community Child Group Fitness Y \$ 8.10 \$ 8.50 4.7% Extreme Measures - 6 week Program - Member Y \$ 105.00 \$ 110.00 4.5% Extreme Measures - 6 Week Program - Non Member Y \$ 185.00 \$ 190.00 2.6% Extreme Measures - 4 week Extension - Member Y \$ 75.00 \$ 75.00 0.0% Extreme Measures - 4 week Extension - Non Member Y \$ 125.00 \$ 130.00 3.8% Happy Steps Y \$ 8.10 \$ 8.40 3.6% Purchase of Councils Public Liability Hire Y \$ 216.30 \$ 200.00 (8.2%) Purchase of Councils Public Liability Insurance Y \$ 30.00 \$ 31.00 3.2% Room Hire -	Bootcamp - 6 week - Member	Y	\$	95.00	\$	100.00	5.0%
Bootcamp - 4 Week Extension - Non Member Y \$ 95.00 \$ 100.00 5.0% Community Child Group Fitness Y \$ 8.10 \$ 8.50 4.7% Extreme Measures - 6 week Program - Member Y \$ 105.00 \$ 110.00 4.5% Extreme Measures - 6 Week Program - Non Member Y \$ 185.00 \$ 190.00 2.6% Extreme Measures - 4 week Extension - Member Y \$ 75.00 \$ 75.00 0.0% Extreme Measures - 4 week Extension - Non Member Y \$ 125.00 \$ 130.00 3.8% Happy Steps Y \$ 8.10 \$ 8.40 3.6% Huff n Puff Program Y \$ 8.10 \$ 8.40 3.6% Purchase of Councils Public Liability Insurance Y \$ 30.00 \$ 31.00 3.2% Room Hire - Der hour Y \$ 35.50 \$ 36.50 2.7% Room Hire - per hour Y <td< td=""><td>Bootcamp - 6 week - Non member</td><td>Y</td><td>\$</td><td>275.00</td><td>\$</td><td>285.00</td><td>3.5%</td></td<>	Bootcamp - 6 week - Non member	Y	\$	275.00	\$	285.00	3.5%
Community Child Group FitnessY\$ 8.10 \$ 8.50 4.7% Extreme Measures - 6 week Program - MemberY\$ 105.00 \$ 110.00 4.5% Extreme Measures - 6 Week Program - Non MemberY\$ 185.00 \$ 190.00 2.6% Extreme Measures - 4 week Extension - MemberY\$ 75.00 \$ 75.00 0.0% Extreme Measures - 4 week Extension - Non MemberY\$ 125.00 \$ 130.00 3.8% Happy StepsY\$ 8.10 \$ 8.40 3.6% Huff n Puff ProgramY\$ 8.10 \$ 8.40 3.6% Personal Training Weekly Facility HireY\$ 216.30 \$ 200.00 (8.2%) Purchase of Councils Public Liability InsuranceY\$ 35.50 \$ 36.50 2.7% Room Hire - per hourY\$ 47.50 \$ 49.00 3.1% Room Hire - per dayY\$ 227.50 \$ 234.50 3.0%	Bootcamp - 4 week Extension - Member	Y	\$	55.00	\$	55.00	0.0%
Extreme Measures - 6 week Program - MemberY\$105.00\$110.004.5%Extreme Measures - 6 Week Program - Non MemberY\$185.00\$190.002.6%Extreme Measures - 4 week Extension - MemberY\$75.00\$75.000.0%Extreme Measures - 4 week Extension - Non MemberY\$125.00\$130.003.8%Happy StepsY\$8.10\$8.403.6%Huff n Puff ProgramY\$8.10\$8.403.6%Personal Training Weekly Facility HireY\$216.30\$200.00(8.2%)Purchase of Councils Public Liability InsuranceY\$30.00\$31.003.2%Room Hire - Community Group - per hourY\$47.50\$49.003.1%Room Hire - per dayY\$227.50\$234.503.0%	Bootcamp - 4 Week Extension - Non Member	Y	\$	95.00	\$	100.00	5.0%
Extreme Measures - 6 Week Program - Non MemberY\$185.00\$190.002.6%Extreme Measures - 4 week Extension - MemberY\$75.00\$75.000.0%Extreme Measures - 4 week Extension - Non MemberY\$125.00\$130.003.8%Happy StepsY\$8.10\$8.403.6%Huff n Puff ProgramY\$8.10\$8.403.6%Personal Training Weekly Facility HireY\$216.30\$200.00(8.2%)Purchase of Councils Public Liability InsuranceY\$35.50\$36.502.7%Room Hire - per hourY\$47.50\$49.003.1%Room Hire - per dayY\$227.50\$234.503.0%	Community Child Group Fitness	Y	\$	8.10	\$	8.50	4.7%
Extreme Measures - 4 week Extension - Member Y \$ 75.00 \$ 8.40 3.6% 75.00 \$ 8.40 3.6% 75.00 \$ 8.40 3.6% 75.00 \$ 75.00 \$ 75.00 \$ 75.00 \$ 75.00 \$ 75.00 \$ 75.00 \$ 75.00 \$ 75.00 \$ 75.00 \$ 75.00	Extreme Measures - 6 week Program - Member	Y	\$	105.00	\$	110.00	4.5%
Extreme Measures - 4 week Extension - Non MemberY\$ 125.00 \$ 130.00 3.8% Happy StepsY\$ 8.10 \$ 8.40 3.6% Huff n Puff ProgramY\$ 8.10 \$ 8.40 3.6% Personal Training Weekly Facility HireY\$ 216.30 \$ 200.00 (8.2%) Purchase of Councils Public Liability InsuranceY\$ 30.00 \$ 31.00 3.2% Room Hire - Community Group - per hourY\$ 35.50 \$ 36.50 2.7% Room Hire - per hourY\$ 47.50 \$ 49.00 3.1% Room Hire - per dayY\$ 227.50 \$ 234.50 3.0%	Extreme Measures - 6 Week Program - Non Member	Y	\$	185.00	\$	190.00	2.6%
Happy Steps Y \$ 8.10 \$ 8.40 3.6% Huff n Puff Program Y \$ 8.10 \$ 8.40 3.6% Personal Training Weekly Facility Hire Y \$ 216.30 \$ 200.00 (8.2%) Purchase of Councils Public Liability Insurance Y \$ 30.00 \$ 31.00 3.2% Room Hire - Community Group - per hour Y \$ 35.50 \$ 36.50 2.7% Room Hire - per hour Y \$ 47.50 \$ 49.00 3.1% Room Hire - per day Y \$ 227.50 \$ 234.50 3.0%	Extreme Measures - 4 week Extension - Member	Y	\$	75.00	\$	75.00	0.0%
Huff n Puff Program Y \$ 8.10 \$ 8.40 3.6% Personal Training Weekly Facility Hire Y \$ 216.30 \$ 200.00 (8.2%) Purchase of Councils Public Liability Insurance Y \$ 30.00 \$ 31.00 3.2% Room Hire - Community Group - per hour Y \$ 35.50 \$ 36.50 2.7% Room Hire - per hour Y \$ 47.50 \$ 49.00 3.1% Room Hire - per day Y \$ 227.50 \$ 234.50 3.0%	Extreme Measures - 4 week Extension - Non Member	Y	\$	125.00	\$	130.00	3.8%
Personal Training Weekly Facility Hire Y \$ 216.30 \$ 200.00 (8.2%) Purchase of Councils Public Liability Insurance Y \$ 30.00 \$ 31.00 3.2% Room Hire - Community Group - per hour Y \$ 35.50 \$ 36.50 2.7% Room Hire - per hour Y \$ 47.50 \$ 49.00 3.1% Room Hire - per day Y \$ 227.50 \$ 234.50 3.0%	Happy Steps	Y	\$	8.10	\$	8.40	3.6%
Purchase of Councils Public Liability Insurance Y \$ 30.00 \$ 31.00 3.2% Room Hire - Community Group - per hour Y \$ 35.50 \$ 36.50 2.7% Room Hire - per hour Y \$ 47.50 \$ 49.00 3.1% Room Hire - per day Y \$ 227.50 \$ 234.50 3.0%	Huff n Puff Program	Y	\$	8.10	\$	8.40	3.6%
Room Hire - Community Group - per hour Y \$ 35.50 \$ 36.50 2.7% Room Hire - per hour Y \$ 47.50 \$ 49.00 3.1% Room Hire - per day Y \$ 227.50 \$ 234.50 3.0%	Personal Training Weekly Facility Hire	Y	\$	216.30	\$	200.00	(8.2%)
Room Hire - per hour Y \$ 47.50 \$ 49.00 3.1% Room Hire - per day Y \$ 227.50 \$ 234.50 3.0%	Purchase of Councils Public Liability Insurance	Y	\$	30.00	\$	31.00	3.2%
Room Hire - per day Y \$ 227.50 \$ 234.50 3.0%	Room Hire - Community Group - per hour	Y	\$	35.50	\$	36.50	2.7%
	Room Hire - per hour	Y	\$	47.50	\$	49.00	3.1%
Allied Health Suites - 4 Hours Y \$ 51.50 \$ 55.00 6.4%	Room Hire - per day	Y	\$	227.50	\$	234.50	3.0%
	Allied Health Suites - 4 Hours	Y	\$	51.50	\$	55.00	6.4%
Allied Health Suites - Full day Y \$ 103.00 \$ 105.00 1.9%	Allied Health Suites - Full day	Y	\$	103.00	\$	105.00	1.9%

V/N Fee Inc GST Inc GST Inc GST (%) AQUATC FACILITIEs - Aquamoves Schools Wet Area	Description of Fees and Charges	CCT		2018/2019		2019/2020	Verience	
AduAtic FACILITIES - Aquamoves Schools Wet Area Inic CS1 50m Pool Hire - parl day Y \$ 1,359.60 \$ 1,400.00 2.9%. 50m Pool Hire - half day Y \$ 450.00 \$ 465.00 3.23%. Group booking > 100 people - additional lifeguard Y \$ 39.80 \$ 41.00 2.9%. Inflatable Hire - per hour Y \$ 87.50 \$ 90.00 2.8%. Lane Hire - per hour Y \$ 87.50 \$ 90.00 2.8%. Swim Instructor Hire 10.5 hour N \$ 24.00 \$ 24.50 2.0%. Swim Instructor Hire 10.5 hour N \$ 24.00 \$ 31.00 3.2%. Room Hire - community Group - pen hour Y \$ 47.50 \$ 49.50 3.0% Room Hire - per hour Y \$ 47.50 \$ 49.00 3.1%. Room Hire - per hour Y \$ 47.50 \$ 49.00 3.1%. Room Hire - per day Y \$ 21.50 \$ 3.30.2 2.4%. School Group Fitness Pass Y \$ 8.10 \$ 8.30 2.4%. School Group Fitness Pass		GST Y/N					Variance (%)	
Som Pool Hire - per day Y \$ 1,359.60 \$ 1,400.00 2.9% Som Pool Hire - half day Y \$ 450.00 \$ 465.00 3.2% Group booking > 100 people - additional lifeguard Y \$ 39.80 \$ 41.00 2.9% Inflatable Hire - per hour Y \$ 87.50 \$ 90.00 2.8% Swim Instructor Hire 0.5 hour N \$ 24.00 \$ 24.50 2.0% Swim Instructor Hire 1 hour N \$ 48.00 \$ 31.00 3.2% ROUMLIC Exclusion Schools Dry Area				Inc GST		Inc GST	(~~)	
SDm Pool Hire - half day Y \$ 450.00 \$ 465.00 3.2% Aquatic Education Child N \$ 4.00 \$ 4.00 0.0% Group booking > 100 people - additional lifeguard Y \$ 39.80 \$ 41.00 2.9% Inflatable Hire - per hour Y \$ 87.50 \$ 90.00 2.8% Lane Hire - per hour Y \$ 64.30 \$ 45.00 3.1% Swim Instructor Hire 1 hour N \$ 48.00 \$ 49.50 3.0% AQUATIC FACILITES - Aquamoves Schools Dry Area Purchase of Councils Public Liability Insurance Y \$ 31.00 3.2% Room Hire - per day Y \$ 27.50 \$ 34.50 3.0% School Group Fitness Pass Y \$ 8.10 \$ 8.30 2.4% School Sorger Fitness - bulk booking Y \$ 8.10 \$ 3.3% Child Casual Y \$ 3.70 \$ 3.	· · · · · · · · · · · · · · · · · · ·							
Aquatic Education Child N \$ 4.00 \$ 4.00 \$ 4.00 0.0% Group booking > 100 people - additional lifeguard Y \$ 38.00 \$ 41.00 2.9% Inflatable Hire - per hour Y \$ 87.50 \$ 90.00 2.8% Lane Hire - per hour Y \$ 64.90 \$ 67.00 3.1% Swim Instructor Hire 0.5 hour N \$ 24.00 \$ 24.50 2.0% AQUATIC FACILITIES - Aquamoves Schools Dry Area 48.00 \$ 49.50 3.1.00 3.2% Room Hire - per hour Y \$ 35.50 \$ 31.00 3.2% Room Hire - per hour Y \$ 35.50 \$ 3.00 3.3.00 \$ 3.6.50 2.7% Room Hire - per hour Y \$ 8.10 \$ 8.30 2.4% School Group Fitness Pass Y \$ 8.10 \$ 8.30 2.4% S				-				
Group booking > 100 people - additional lifeguard Y \$ 39.80 \$ 41.00 2.9% Inflatable Hire - per hour Y \$ 87.50 \$ 90.00 2.8% Swim Instructor Hire 0.5 hour Y \$ 64.90 \$ 67.00 3.1% Swim Instructor Hire 1 hour N \$ 24.00 \$ 24.50 2.0% AQUATIC FACILITIES - Aquamoves Schools Dry Area T \$ 30.00 \$ 31.00 3.2% Room Hire - per hour Y \$ 37.50 \$ 36.50 2.7% Room Hire - per hour Y \$ 47.50 \$ 49.00 3.1% Room Hire - per hour Y \$ 47.50 \$ 49.00 3.1% School Group Fitness Pass Y \$ 8.10 \$ 8.30 2.4% Schools Group Fitness - bulk booking Y \$ 5.20 \$ 5.40 3.3% Child Casual Y \$ 3.80 2.6%	· · · · · · · · · · · · · · · · · · ·	-	-		<u> </u>			
Inflatable Hire - per hour Y \$ 87.50 \$ 90.00 2.8% Lane Hire - per hour Y \$ 66.00 3.1% Swim Instructor Hire 1 hour N \$ 24.00 \$ 24.50 24.50 24.50 24.50 3.0% AQUATIC FACILITIES - Aquamoves Schools Dry Area N \$ 48.00 \$ 49.50 3.100 3.2% Room Hire - Community Group - per hour Y \$ 31.00 3.2% 80.00 \$ 31.00 3.2% Room Hire - per hour Y \$ 47.50 \$ 49.00 3.1% Room Hire - per hour Y \$ 47.50 \$ 49.00 3.1% School Group Fitness Pass Y \$ 8.10 \$ 8.30 2.4% School S Group Fitness - bulk booking Y \$ 5.20 \$ 5.40 3.7% Aduit Casual Y \$ 5.20 \$ 5.40 3.7% Child Casual Y		Ν						
Lane Hire - per hour Y \$ 64.90 \$ 67.00 3.1% Swim Instructor Hire 0.5 hour N \$ 24.00 \$ 24.50 2.0% Swim Instructor Hire 1 hour N \$ 24.00 \$ 24.50 2.0% Mom Hire - CAULTIES - Aquamoves Schools Dry Area 49.50 30.00 \$ 31.00 3.2% Room Hire - Community Group - per hour Y \$ 35.50 \$ 36.50 2.7% Room Hire - per hour Y \$ 47.50 \$ 43.00 3.1% School Group Fitness Pass Y \$ 8.10 \$ 8.30 2.4% School Group Fitness - bulk booking Y \$ 6.50 \$ 6.70 3.0% Adult Casual Y \$ 5.20 \$ 5.40 3.7% Child Casual Y \$ 3.70 \$ 3.80 2.6% Over 60s Casual Y \$ 2.00 \$ 2.1.00					-			
Swim Instructor Hire 0.5 hour N \$ 24.00 \$ 24.50 2.0% Swim Instructor Hire 1 hour N \$ 448.00 \$ 49.50 3.0% AQUATIC FACILITIES - Aquamoves Schools Dry Area Purchase of Councils Public Liability Insurance Y \$ 30.00 \$ 31.00 3.2% Room Hire - per hour Y \$ 35.50 \$ 36.50 2.7% Room Hire - per hour Y \$ 47.50 \$ 49.00 3.1% Room Hire - per day Y \$ 227.50 \$ 234.50 3.0% School Group Fitness Pass Y \$ 8.10 \$ 8.30 2.4% School Group Fitness - bulk booking Y \$ 6.50 \$ 6.70 3.0% AQUATC FACILITIES - Outdoor Pools					_			
Swim Instructor Hire 1 hour N \$ 48.00 \$ 49.50 3.0% AQUATIC FACILITIES - Aquamoves Schools Dry Area					<u> </u>			
AQUATIC FACILITIES - Aquamoves Schools Dry Area Purchase of Councils Public Liability Insurance Y \$ 30.00 \$ 31.00 3.2% Room Hire - Community Group - per hour Y \$ 35.50 \$ 36.50 2.7% Room Hire - per hour Y \$ 47.50 \$ 49.00 3.1% Room Hire - per day Y \$ 227.50 \$ 234.50 3.0% School Group Fitness Pass Y \$ 8.10 \$ 8.30 2.4% School Group Fitness Pass Y \$ 6.50 \$ 6.70 3.0% AQUATIC FACILITIES - Outdoor Pools	Swim Instructor Hire 0.5 hour						2.0%	
Purchase of Councils Public Liability Insurance Y \$ 30.00 \$ 31.00 3.2% Room Hire - Community Group - per hour Y \$ 35.50 \$ 36.50 2.7% Room Hire - per hour Y \$ 277.50 \$ 240.00 3.1% Room Hire - per day Y \$ 227.50 \$ 234.50 3.0% School Group Fitness Pass Y \$ 8.10 \$ 8.30 2.4% School Group Fitness - bulk booking Y \$ 8.10 \$ 8.30 2.4% School Group Fitness - bulk booking Y \$ 8.10 \$ 8.30 2.4% School Group Fitness - bulk booking Y \$ 8.30 2.4% School Scaual Y \$ 5.40 3.7% Adult Casual Y \$ 3.70 \$ 3.80 2.6% Over 60s Casual Y \$ 4.450 \$ 4.60 3.3% Family Casual Y \$		Ν	\$	48.00	\$	49.50	3.0%	
Room Hire - Community Group - per hour Y \$ 35.50 \$ 36.50 2.7% Room Hire - per hour Y \$ 47.50 \$ 49.00 3.1% Room Hire - per day Y \$ 227.50 \$ 224.50 3.0% School Group Fitness Pass Y \$ 8.10 \$ 8.30 2.4% School Group Fitness - bulk booking Y \$ 6.50 \$ 6.70 3.0% AQUATIC FACILITIES - Outdoor Pools ////////////////////////////////////								
Room Hire - per hour Y \$ 47.50 \$ 49.00 3.1% Room Hire - per day Y \$ 227.50 \$ 234.50 3.0% School Group Fitness Pass Y \$ 8.10 \$ 8.30 2.4% School Group Fitness - bulk booking Y \$ 6.50 \$ 6.70 3.0% AQUATIC FACILITIES - Outdoor Pools -	Purchase of Councils Public Liability Insurance	Y		30.00	\$	31.00	3.2%	
Room Hire - per day Y \$ 227.50 \$ 234.50 3.0% School Group Fitness Pass Y \$ 8.10 \$ 8.30 2.4% School Gym Pass Y \$ 8.10 \$ 8.30 2.4% School Gym Pass Y \$ 6.50 \$ 6.70 3.0% AQUATC FACILITIES - Outdoor Pools 4 5 5.40 3.7% Child Casual Y \$ 5.20 \$ 5.40 3.7% Over 60s Casual Y \$ 3.70 \$ 3.80 2.6% Over 60s Casual Y \$ 14.40 \$ 14.50 3.3% Schools Programs - per child Y \$ 2.00 \$ 2.10 4.8% S Visit Multi Adult Swim Pass - Special Events Y \$ 14.80 \$ 15.30 3.3% 5 Visit Multi Adult Swim Pass Special Events Y \$ 56.00 \$ 57.70 2.9% <		Y			_	36.50	2.7%	
School Group Fitness Pass Y \$ 8.10 \$ 8.30 2.4% School Gym Pass Y \$ 8.10 \$ 8.30 2.4% School Group Fitness - bulk booking Y \$ 6.50 \$ 6.70 3.0% AQUATIC FACILITIES - Outdoor Pools Y \$ 5.20 \$ 5.40 3.7% Child Casual Y \$ 5.20 \$ 5.40 3.3% Over 60S Casual Y \$ 4.45 \$ 4.60 3.3% Schools Programs - per child Y \$ 14.00 \$ 14.50 3.4% Schools Programs - per child Y \$ 2.00 \$ 2.10 4.8% S Visit Multi Adult Swim Pass - Special Events Y \$ 14.80 \$ 15.30 3.3% 5 Visit Multi Adult Swim Pass Special Events Y \$ 56.00 \$ 57.70 2.9% 15 Visit Multi Adult Swim Pass Yes 44.50	Room Hire - per hour	Y	-	47.50	\$	49.00	3.1%	
School Gym Pass Y \$ 8.10 \$ 8.30 2.4% Schools Group Fitness - bulk booking Y \$ 6.50 \$ 6.70 3.0% Adult Casual Y \$ 5.20 \$ 5.40 3.7% Child Casual Y \$ 3.70 \$ 3.80 2.6% Over 60s Casual Y \$ 4.45 \$ 4.60 3.3% Family Casual Y \$ 4.45 \$ 4.60 3.3% Schools Programs - per child Y \$ 14.50 3.4% Schools Programs - per child Y \$ 20.00 \$ 2.10 4.8% 5 Visit Multi Adult Swim Pass - Special Events Y \$ 20.80 \$ 21.60 3.7% 5 Visit Multi Adult Swim Pass - Special Events Y \$ 4.80 \$ 3.30 3.3% 5 Visit Multi Adult Swim Pass Special Events Y \$ 52.00 \$ 54.00 3.7% <tr< td=""><td>Room Hire - per day</td><td>Y</td><td>-</td><td>227.50</td><td>\$</td><td>234.50</td><td>3.0%</td></tr<>	Room Hire - per day	Y	-	227.50	\$	234.50	3.0%	
Schools Group Fitness - bulk booking Y \$ 6.50 \$ 6.70 3.0% AQUATIC FACILITIES - Outdoor Pools	School Group Fitness Pass	Y		8.10	\$	8.30	2.4%	
AQUATIC FACILITIES - Outdoor Pools Adult Casual Y \$ 5.20 \$ 5.40 3.7% Child Casual Y \$ 3.70 \$ 3.80 2.6% Over 60s Casual Y \$ 4.45 \$ 4.60 3.3% Family Casual Y \$ 14.00 \$ 14.50 3.4% Schools Programs - per child Y \$ 2.10 4.8% Schools Programs - per child Y \$ 2.10 4.8% S Visit Multi Adult Swim Pass - Special Events Y \$ 2.160 3.7% 5 Visit Multi Child Swim Pass - Special Events Y \$ 14.80 \$ 15.30 3.3% 5 Visit Multi Adult Swim Pass Special Events Y \$ 56.00 \$ 57.70 2.9% 15 Visit Multi Adult Swim Pass Y \$ 52.00 \$ 54.00 3.7% 15 Visit Multi Over 60s Swim Pass Y \$ 37.00 \$ 38.00 2.6% 15 Visit Multi Child Swim Pass Y \$ 445.0 \$ 4.5.0 2.2% 15 Visit Multi Child Swim Pass Y \$ 140.00 \$ 145.00 3.4% <t< td=""><td>School Gym Pass</td><td>Y</td><td>\$</td><td>8.10</td><td>\$</td><td>8.30</td><td>2.4%</td></t<>	School Gym Pass	Y	\$	8.10	\$	8.30	2.4%	
Adult Casual Y \$ 5.20 \$ 5.40 3.7% Child Casual Y \$ 3.70 \$ 3.80 2.6% Over 60s Casual Y \$ 4.45 \$ 4.60 3.3% Family Casual Y \$ 14.00 \$ 14.50 3.4% Schools Programs - per child Y \$ 14.00 \$ 14.50 3.4% Schools Programs - per child Y \$ 2.00 \$ 2.10 4.8% 5 Visit Multi Adult Swim Pass - Special Events Y \$ 14.80 \$ 15.30 3.3% 5 Visit Multi Child Swim Pass - Special Events Y \$ 14.80 \$ 15.30 3.3% 5 Visit Multi Child Swim Pass Special Events Y \$ 15.00 3.7% 15 Visit Multi Adult Swim Pass Y \$ 15.30 3.3% 15 Visit Multi Child Swim Pass Y \$ 15.00 \$ 57.70 2.9% 15 Visit Multi Child Swim Pass Y \$ 37.00 \$ 38.00 2.6% <td>Schools Group Fitness - bulk booking</td> <td>Y</td> <td>\$</td> <td>6.50</td> <td>\$</td> <td>6.70</td> <td>3.0%</td>	Schools Group Fitness - bulk booking	Y	\$	6.50	\$	6.70	3.0%	
Child Casual Y \$ 3.70 \$ 3.80 2.6% Over 60s Casual Y \$ 4.45 \$ 4.60 3.3% Family Casual Y \$ 14.00 \$ 14.50 3.4% Schools Programs - per child Y \$ 2.00 \$ 2.10 4.8% 5 Visit Multi Adult Swim Pass - Special Events Y \$ 20.00 \$ 2.10 4.8% 5 Visit Multi Child Swim Pass - Special Events Y \$ 20.80 \$ 21.60 3.7% 5 Visit Multi Child Swim Pass - Special Events Y \$ 14.80 \$ 15.30 3.3% 5 Visit Multi Child Swim Pass Special Events Y \$ 56.00 \$ 57.70 2.9% 15 Visit Multi Child Swim Pass Y \$ 37.00 \$ 38.00 2.6% 15 Visit Multi Ovie 60S Swim Pass Y \$ 37.00 \$ 38.00 2.6% 15 Visit Multi Family Child Swim Pass Y \$ 44.50 \$ 45.50 2.2% 15 Visit Multi Family Child S	AQUATIC FACILITIES - Outdoor Pools							
Over 60s Casual Y \$ 4.45 \$ 4.60 3.3% Family Casual Y \$ 14.00 \$ 14.50 3.4% Schools Programs - per child Y \$ 2.00 \$ 2.10 4.8% 5 Visit Multi Adult Swim Pass - Special Events Y \$ 20.80 \$ 21.60 3.7% 5 Visit Multi Child Swim Pass - Special Events Y \$ 14.80 \$ 15.30 3.3% 5 Visit Multi Adult Swim Pass - Special Events Y \$ 56.00 \$ 57.70 2.9% 15 Visit Multi Child Swim Pass - Special Events Y \$ 56.00 \$ 57.70 2.9% 15 Visit Multi Child Swim Pass Y \$ 37.00 \$ 38.00 2.6% 15 Visit Multi Over 60s Swim Pass Y \$ 37.00 \$ 38.00 2.6% 15 Visit Multi Family Child Swim Pass Y \$ 44.50 \$ 45.50 2.2% 15 Visit Multi Family Child Swim Pass		Y	\$	5.20	\$	5.40	3.7%	
Family Casual Y \$ 14.00 \$ 14.50 3.4% Schools Programs - per child Y \$ 2.00 \$ 2.10 4.8% 5 Visit Multi Adult Swim Pass - Special Events Y \$ 20.80 \$ 21.60 3.7% 5 Visit Multi Child Swim Pass - Special Events Y \$ 14.80 \$ 15.30 3.3% 5 Visit Multi Adult Swim Pass - Special Events Y \$ 56.00 \$ 57.70 2.9% 15 Visit Multi Adult Swim Pass - Special Events Y \$ 56.00 \$ 57.70 2.9% 15 Visit Multi Child Swim Pass Y \$ 52.00 \$ 54.00 3.7% 15 Visit Multi Child Swim Pass Y \$ 37.00 \$ 38.00 2.6% 15 Visit Multi Child Swim Pass Y \$ 37.00 \$ 38.00 2.6% 15 Visit Multi Child Swim Pass Y \$ 44.50 \$ 45.50 2.2% 15 Visit Multi Pamily Child Swim Pass Y \$ 440.00 \$ 45.00 3.4%	Child Casual	Y	\$	3.70	\$	3.80	2.6%	
Schools Programs - per child Y \$ 2.00 \$ 2.10 4.8% 5 Visit Multi Adult Swim Pass - Special Events Y \$ 20.80 \$ 21.60 3.7% 5 Visit Multi Child Swim Pass - Special Events Y \$ 14.80 \$ 15.30 3.3% 5 Visit Multi Adult Swim Pass - Special Events Y \$ 56.00 \$ 57.70 2.9% 15 Visit Multi Adult Swim Pass Special Events Y \$ 52.00 \$ 54.00 3.7% 15 Visit Multi Child Swim Pass Y \$ 37.00 \$ 38.00 2.6% 15 Visit Multi Over 60s Swim Pass Y \$ 37.00 \$ 38.00 2.6% 15 Visit Multi Family Child Swim Pass Y \$ 140.00 \$ 145.00 3.4% Membership - Adult Y \$ 90.00 \$ 93.00 3.2% Membership - Over 60s Y \$ 83.00 \$ 85.00 2.4% Membership - Family <td< td=""><td>Over 60s Casual</td><td>Y</td><td>\$</td><td>4.45</td><td>\$</td><td>4.60</td><td>3.3%</td></td<>	Over 60s Casual	Y	\$	4.45	\$	4.60	3.3%	
5 Visit Multi Adult Swim Pass - Special Events Y \$ 20.80 \$ 21.60 3.7% 5 Visit Multi Child Swim Pass - Special Events Y \$ 14.80 \$ 15.30 3.3% 5 Visit Multi Adult Swim Pass - Special Events Y \$ 56.00 \$ 57.70 2.9% 15 Visit Multi Adult Swim Pass Y \$ 52.00 \$ 54.00 3.7% 15 Visit Multi Child Swim Pass Y \$ 52.00 \$ 54.00 3.7% 15 Visit Multi Child Swim Pass Y \$ 37.00 \$ 38.00 2.6% 15 Visit Multi Over 60s Swim Pass Y \$ 44.50 \$ 45.50 2.2% 15 Visit Multi Family Child Swim Pass Y \$ 140.00 \$ 145.00 3.4% Membership - Adult Y \$ 90.00 \$ 93.00 3.2% Membership - Child Y \$ 77.00 2.6% Membership - Family Y \$ 83.00 \$ 85.00 2.4% Membership - Family Y \$ 83.00 <td< td=""><td>Family Casual</td><td>Y</td><td>\$</td><td>14.00</td><td>\$</td><td>14.50</td><td>3.4%</td></td<>	Family Casual	Y	\$	14.00	\$	14.50	3.4%	
5 Visit Multi Child Swim Pass - Special Events Y \$ 14.80 \$ 15.30 3.3% 5 Visit Multi Family Child Swim Pass - Special Events Y \$ 56.00 \$ 57.70 2.9% 15 Visit Multi Adult Swim Pass Y \$ 52.00 \$ 54.00 3.7% 15 Visit Multi Child Swim Pass Y \$ 37.00 \$ 38.00 2.6% 15 Visit Multi Child Swim Pass Y \$ 37.00 \$ 38.00 2.6% 15 Visit Multi Family Child Swim Pass Y \$ 37.00 \$ 38.00 2.6% 15 Visit Multi Family Child Swim Pass Y \$ 140.00 \$ 145.00 3.4% Membership - Adult Y \$ 90.00 \$ 93.00 3.2% Membership - Child Y \$ 75.00 \$ 77.00 2.6% Membership - Over 60s Y \$ 83.00 \$ 85.00 2.4% Membership - Family Y \$ 182.00 \$ 187.00 2.7% Rural Outdoor Pool Swim Schoo	Schools Programs - per child	Y	\$	2.00	\$	2.10	4.8%	
5 Visit Multi Family Child Swim Pass- Special EventsY\$56.00\$57.702.9%15 Visit Multi Adult Swim PassY\$52.00\$54.003.7%15 Visit Multi Child Swim PassY\$37.00\$38.002.6%15 Visit Multi Over 60s Swim PassY\$44.50\$45.502.2%15 Visit Multi Family Child Swim PassY\$140.00\$145.003.4%Membership - AdultY\$90.00\$93.003.2%Membership - ChildY\$75.00\$77.002.6%Membership - Over 60sY\$83.00\$85.002.4%Membership - FamilyY\$182.00\$187.002.7%Rural Outdoor Pool Swim SchoolY\$83.00\$9.007.8%BICYCLE RACK BILBOARD - AdvertisingW\$495.00\$510.002.9%1 Year Advertising PermitY\$90.00\$100.0010.0%BULDINGUV\$440.00\$453.202.9%Dependant Relative Unit - Removal/Re-erectionY\$440.00\$453.202.9%	5 Visit Multi Adult Swim Pass - Special Events	Y	\$	20.80	\$	21.60	3.7%	
15 Visit Multi Adult Swim Pass Y \$ 52.00 \$ 54.00 3.7% 15 Visit Multi Child Swim Pass Y \$ 37.00 \$ 38.00 2.6% 15 Visit Multi Over 60s Swim Pass Y \$ 44.50 \$ 45.50 2.2% 15 Visit Multi Family Child Swim Pass Y \$ 140.00 \$ 145.00 3.4% Membership - Adult Y \$ 90.00 \$ 93.00 3.2% Membership - Child Y \$ 90.00 \$ 93.00 3.2% Membership - Child Y \$ 75.00 \$ 77.00 2.6% Membership - Child Y \$ 75.00 \$ 77.00 2.6% Membership - Family Y \$ 83.00 \$ 85.00 2.4% Membership - Family Y \$ 182.00 \$ 187.00 2.7% Rural Outdoor Pool Swim School Y \$ 8.30 \$ 9.00 7.8% Installation and 3 Year Advertising Permit Y \$ 495.00 \$	5 Visit Multi Child Swim Pass - Special Events	Y	\$	14.80	\$	15.30	3.3%	
15 Visit Multi Child Swim Pass Y \$ 37.00 \$ 38.00 2.6% 15 Visit Multi Over 60s Swim Pass Y \$ 44.50 \$ 45.50 2.2% 15 Visit Multi Family Child Swim Pass Y \$ 140.00 \$ 145.00 3.4% Membership - Adult Y \$ 90.00 \$ 93.00 3.2% Membership - Child Y \$ 90.00 \$ 93.00 3.2% Membership - Child Y \$ 75.00 \$ 77.00 2.6% Membership - Over 60s Y \$ 83.00 \$ 85.00 2.4% Membership - Family Y \$ 182.00 \$ 187.00 2.7% Rural Outdoor Pool Swim School Y \$ 83.00 \$ 9.00 7.8% BICYCLE RACK BILLBOARD - Advertising Permit Y \$ 495.00 \$ 510.00 2.9% 1 Year Advertising Permit Y \$ 90.00 \$ 100.00 10.0% BUILDING <td td=""> Demolition/Removal Permits Y</td> <td>5 Visit Multi Family Child Swim Pass - Special Events</td> <td>Y</td> <td>\$</td> <td>56.00</td> <td>\$</td> <td>57.70</td> <td>2.9%</td>	Demolition/Removal Permits Y	5 Visit Multi Family Child Swim Pass - Special Events	Y	\$	56.00	\$	57.70	2.9%
15 Visit Multi Over 60s Swim Pass Y \$ 44.50 \$ 45.50 2.2% 15 Visit Multi Family Child Swim Pass Y \$ 140.00 \$ 145.00 3.4% Membership - Adult Y \$ 90.00 \$ 93.00 3.2% Membership - Child Y \$ 90.00 \$ 93.00 3.2% Membership - Child Y \$ 90.00 \$ 93.00 3.2% Membership - Child Y \$ 75.00 \$ 77.00 2.6% Membership - Over 60s Y \$ 83.00 \$ 85.00 2.4% Membership - Family Y \$ 182.00 \$ 187.00 2.7% Rural Outdoor Pool Swim School Y \$ 8.30 \$ 9.00 7.8% BICYCLE RACK BILLBOARD - Advertising Permit Y \$ 495.00 \$ 510.00 2.9% 1 Year Advertising Permit Y \$ 90.00 \$ 100.00 10.0% BUILDING Demolition/Removal Permits Y \$ 4	15 Visit Multi Adult Swim Pass	Y	\$	52.00	\$	54.00	3.7%	
15 Visit Multi Family Child Swim Pass Y \$ 140.00 \$ 145.00 3.4% Membership - Adult Y \$ 90.00 \$ 93.00 3.2% Membership - Child Y \$ 75.00 \$ 77.00 2.6% Membership - Over 60s Y \$ 83.00 \$ 85.00 2.4% Membership - Family Y \$ 182.00 \$ 187.00 2.7% Rural Outdoor Pool Swim School Y \$ 8.30 \$ 9.00 7.8% BICYCLE RACK BILLBOARD - Advertising Installation and 3 Year Advertising Permit Y \$ 495.00 \$ 510.00 2.9% 1 Year Advertising Permit Y \$ 90.00 \$ 100.00 10.0% BUILDING U V \$ 440.00 \$ 453.20 2.9% Dependant Relative Unit - Removal/Re-erection Y \$ 440.00 \$ 453.20 2.9%	15 Visit Multi Child Swim Pass	Y	\$	37.00	\$	38.00	2.6%	
Membership - Adult Y \$ 90.00 \$ 93.00 3.2% Membership - Child Y \$ 75.00 \$ 77.00 2.6% Membership - Over 60s Y \$ 83.00 \$ 85.00 2.4% Membership - Family Y \$ 182.00 \$ 187.00 2.7% Rural Outdoor Pool Swim School Y \$ 8.30 \$ 9.00 7.8% BICYCLE RACK BILLBOARD - Advertising Y \$ 8.30 \$ 9.00 7.8% BILOYCLE RACK BILLBOARD - Advertising Permit Y \$ 495.00 \$ 510.00 2.9% 1 Year Advertising Permit Y \$ 90.00 \$ 100.00 10.0% BUILDING U U \$ 440.00 \$ 453.20 2.9% Dependant Relative Unit - Removal/Re-erection Y \$ 440.00 \$ 453.20 2.9%	15 Visit Multi Over 60s Swim Pass	Y	\$	44.50	\$	45.50	2.2%	
Membership - Child Y \$ 75.00 \$ 77.00 2.6% Membership - Over 60s Y \$ 83.00 \$ 85.00 2.4% Membership - Family Y \$ 182.00 \$ 187.00 2.7% Rural Outdoor Pool Swim School Y \$ 182.00 \$ 187.00 2.7% BICYCLE RACK BILLBOARD - Advertising Y \$ 8.30 \$ 9.00 7.8% Installation and 3 Year Advertising Permit Y \$ 495.00 \$ 510.00 2.9% 1 Year Advertising Permit Y \$ 90.00 \$ 100.00 10.0% BULDING Demolition/Removal Permits Y \$ 440.00 \$ 453.20 2.9% Dependant Relative Unit - Removal/Re-erection Y \$ 440.00 \$ 453.20 2.9%	15 Visit Multi Family Child Swim Pass	Y	\$	140.00	\$	145.00	3.4%	
Membership - Over 60s Y \$ 83.00 \$ 85.00 2.4% Membership - Family Y \$ 182.00 \$ 187.00 2.7% Rural Outdoor Pool Swim School Y \$ 8.30 \$ 9.00 7.8% BICYCLE RACK BILLBOARD - Advertising Y \$ 8.30 \$ 9.00 7.8% Installation and 3 Year Advertising Permit Y \$ 495.00 \$ 510.00 2.9% 1 Year Advertising Permit Y \$ 90.00 \$ 100.00 10.0% BUILDING V \$ 440.00 \$ 453.20 2.9% Dependant Relative Unit - Removal/Re-erection Y \$ 440.00 \$ 453.20 2.9%	Membership - Adult	Y	\$	90.00	\$	93.00	3.2%	
Membership - Family Y \$ 182.00 \$ 187.00 2.7% Rural Outdoor Pool Swim School Y \$ 8.30 \$ 9.00 7.8% BICYCLE RACK BILLBOARD - Advertising Permit Y \$ 495.00 \$ 510.00 2.9% Installation and 3 Year Advertising Permit Y \$ 90.00 \$ 100.00 10.0% BUILDING U \$ 440.00 \$ 453.20 2.9% Dependant Relative Unit - Removal/Re-erection Y \$ 440.00 \$ 453.20 2.9%	Membership - Child	Y	\$	75.00	\$	77.00	2.6%	
Rural Outdoor Pool Swim School Y \$ 8.30 \$ 9.00 7.8% BICYCLE RACK BILLBOARD - Advertising Installation and 3 Year Advertising Permit Y \$ 495.00 \$ 510.00 2.9% 1 Year Advertising Permit Y \$ 90.00 \$ 100.00 10.0% BUILDING V \$ 440.00 \$ 453.20 2.9% Dependant Relative Unit - Removal/Re-erection Y \$ 440.00 \$ 453.20 2.9%	Membership - Over 60s	Y	\$	83.00	\$	85.00	2.4%	
BICYCLE RACK BILLBOARD - Advertising Installation and 3 Year Advertising Permit Y \$ 495.00 \$ 510.00 2.9% 1 Year Advertising Permit Y \$ 90.00 \$ 100.00 10.0% BUILDING V \$ 440.00 \$ 453.20 2.9% Dependant Relative Unit - Removal/Re-erection Y \$ 440.00 \$ 453.20 2.9%	Membership - Family	Y	\$	182.00	\$	187.00	2.7%	
Installation and 3 Year Advertising Permit Y \$ 495.00 \$ 510.00 2.9% 1 Year Advertising Permit Y \$ 90.00 \$ 100.00 10.0% BUILDING Y \$ 440.00 \$ 453.20 2.9% Dependant Relative Unit - Removal/Re-erection Y \$ 440.00 \$ 453.20 2.9%	Rural Outdoor Pool Swim School	Y	\$	8.30	\$	9.00	7.8%	
1 Year Advertising Permit Y \$ 90.00 \$ 100.00 10.0% BUILDING Y \$ 940.00 \$ 453.20 2.9% Demolition/Removal Permits Y \$ 440.00 \$ 453.20 2.9% Dependant Relative Unit - Removal/Re-erection Y \$ 440.00 \$ 453.20 2.9%	BICYCLE RACK BILLBOARD - Advertising							
BUILDINGDemolition/Removal PermitsY\$440.00\$453.202.9%Dependant Relative Unit - Removal/Re-erectionY\$440.00\$453.202.9%	Installation and 3 Year Advertising Permit	Y	\$	495.00	\$	510.00	2.9%	
BUILDING Y \$ 440.00 \$ 453.20 2.9% Dependant Relative Unit - Removal/Re-erection Y \$ 440.00 \$ 453.20 2.9%	1 Year Advertising Permit	Y	\$	90.00	\$	100.00	10.0%	
Dependant Relative Unit - Removal/Re-erectionY\$440.00\$453.202.9%								
Dependant Relative Unit - Removal/Re-erectionY\$440.00\$453.202.9%	Demolition/Removal Permits	Y	\$	440.00	\$	453.20	2.9%	
		Y						
	Restump/Underpinning Permits		\$	440.00	· ·	453.20	2.9%	

Description of Fees and Charges	007		2018/2019		2019/2020	
	GST Y/N		Fee		Fee	Variance (%)
			Inc GST		Inc GST	(70)
BUILDING - All other Classes + Applicable Levies						
Change of Use - 1 inspection	Y	\$	411.95	\$	424.35	2.9%
Change of Use - 2 inspections	Y	\$	515.20	\$	530.65	2.9%
Fee for all extra inspections other than those specified	Y	\$	120.10	\$	123.70	2.9%
Fee for inspections associated with building works	Y	\$	132.10	\$	136.05	2.9%
Inspections for other Municipalities	Y	\$	198.40	\$	204.40	2.9%
Minimum fee to \$60,000	Y	\$	835.85	\$	860.90	2.9%
\$60,000 to \$100,000	Y	(V	alue / 100)	•	'alue / 100)	-
			+ \$50.00		+ \$50.00	
			[(Value /		[(Value /	
\$100,001 to \$500,000	Y		2000) + sqr		2000) + sqr	-
<i>4100,001 to 4000,000</i>	•	roc	ot of Value]	roo	ot of Value]	
			x 4		x 4	
\$500,001 +	Y		/ quotation		y quotation	-
Miscellaneous - 3 inspections	Y	\$	647.35	\$	666.75	2.9%
Miscellaneous - 4 inspections	Y	\$	704.95	\$	726.05	2.9%
BUILDING - Class 1 Dwelling (Additions) + Applicable Levies						
\$50,001 to \$100,000	Y	\$	790.10	\$	813.80	2.9%
Greater than \$100,001	Y	\$	968.60	\$	997.65	2.9%
Minimum fee up to \$50,000	Y	\$	720.60	\$	742.25	2.9%
Minor Internal Alterations + Applicable Levies - minimum fee	Y	\$	466.80	\$	480.80	2.9%
BUILDING - Class 1 Dwelling (New) + Applicable Levies						
\$100,001 to \$125,000	Y	\$	1,141.30	\$	1,175.50	2.9%
\$125,001 to \$150,000	Y	\$	1,370.05	\$	1,411.15	2.9%
\$150,001 to \$200,000	Y	\$	1,553.25	\$	1,599.85	2.9%
\$200,001 to \$250,000	Y	\$	1,687.45	\$	1,738.05	2.9%
\$250,001 to \$325,000	Y	\$	1,826.35	\$	1,881.10	2.9%
\$325,001 to \$500,000	Y	\$	2,099.40	\$	2,162.40	2.9%
\$500,001 +	Y	\$	2,450.70	\$	2,524.25	2.9%
Building - Class 1 Dwellings - New + Applicable Levies - Multi-Unit	Y	ć	1,197.35	\$	1,233.25	2.9%
Development - 2 Dwellings/Units	ľ	\$	1,197.55	Ş	1,255.25	2.9%
Minimum fee up to \$100,000	Y	\$	996.80	\$	1,026.75	2.9%
Re-erection of Dwelling - into municipality	Y	\$	480.35	\$	494.80	2.9%
BUILDING - Class 10a Out Buildings + Applicable Levies						
Under \$5,000	Y	\$	354.30	\$	364.95	2.9%
\$5,001 to \$10,000	Y	\$	434.10	\$	447.15	2.9%
\$10,001 to \$40,000	Y	\$	584.65	\$	602.25	2.9%
Over \$40,001	Y	\$	761.40	\$	784.25	2.9%
BUILDING - Front Fences on Corner Allotments						
Under \$5,000	Y	\$	314.65	\$	324.10	2.9%
Over \$5,001	Y	\$	400.25	\$	412.25	2.9%
BUILDING - Misc. Service Fees						
Amendment / Variation to a Building Permit	Y	\$	110.00	\$	113.30	2.9%
Assess the suitability of a relocated dwelling for transportation	Y	\$	300.25	\$	309.25	2.9%
Pool Compliance	Y	\$	124.65	\$	128.35	2.9%
Building - Title Searches (as requested by Clients)	Y	\$	61.60	\$	63.50	3.0%
Building - Title Searches (as requested by Clients) - Plan/Covenant Only	Y	\$	22.00	\$	23.50	6.4%
Copy of Building Permits/Occupancy Permits/CFI (photocopying and file						
retrieval)	Y	\$	61.60	\$	63.50	3.0%

Description of Fees and Charges			2018/2019		2019/2020	
	GST		Fee		Fee	Variance
	Y/N		Inc GST		Inc GST	(%)
Crossing Fee	Y	\$	110.00	\$	113.30	2.9%
Extension of Time for Building Permit	Y	\$	217.80	\$	224.35	2.9%
Inspections on Lapsed Permits	Y	\$	120.10	\$	123.75	2.9%
Liquor Licence Report (patron calculations)	Y	\$	198.40	\$	204.40	2.9%
Partial Compliance (Regulation 608)	Y	\$	180.15	\$	185.55	2.9%
Performance Assessment/Combined Allotment/Change of Use	Y	\$	168.15	\$	173.20	2.9%
Place of Public Entertainment (POPE)	Y	\$	249.25	\$	256.75	2.9%
Prescribed Temporary Structure	Y	\$	198.30	\$	204.20	2.9%
Project Housing Specification Booklets	Y	\$	16.50	\$	17.05	3.2%
Retrieval of Commercial Plans (photocopying and file retrieval)	Y	\$	105.60	\$	108.90	3.0%
Structure for Building Regulation Compliance Report from Council -	v	~	405 40	~	400.05	2.00/
Inspection to provide evidence for a Building Regulation compliance report	Y	\$	185.40	\$	190.95	2.9%
Structure for Building Regulation Compliance Report from Council -		~	226.60		222.42	2.00/
Administration costs to produce a Building Regulation report	Y	\$	226.60	\$	233.40	2.9%
Structure for Building Regulation Compliance Report from Council - Further						
inspections to confirm any rectification works required and conducted	Y	\$	185.40	\$	190.95	2.9%
under a Building Order				•		
Structure for Building Regulation Compliance Report from Council -		4		4		0.00/
Administrative cost to issue a letter stating illegal work can remain	Y	\$	51.50	\$	53.00	2.8%
Retrieval of House Plans (photocopying and file retrieval)	Y	\$	83.60	\$	86.90	3.8%
BUILDING - Swimming Pools		·		·		
Under \$5,000 (minimum fee)	Y	\$	320.65	\$	330.30	2.9%
\$5,001 to \$20,000	Y	\$	572.90	\$	590.10	2.9%
Over \$20,000	Y	\$	682.40	\$	702.85	2.9%
BUSINESS CENTRE - Office Rental Per month - Established Business Rate		-				
These fees apply to the initial licence period of 12 months, after which incre	ased f	ees	will apply, u	ıp t	o a maximun	n of 25%
each year						
Shed 1 - Anchor Rate	Y	\$	633.00	\$	652.00	2.9%
Shed 2 - Anchor Rate	Y	\$	633.00	\$	652.00	2.9%
Shed 3 - Anchor Rate	Y	\$	633.00	\$	652.00	2.9%
Shed 4 - Anchor Rate	Y	\$	633.00	\$	652.00	2.9%
Shed 5 - Anchor Rate	Y	\$	1,015.00	\$	1,045.00	2.9%
Shed 6 - Anchor Rate	Y	\$	1,015.00	\$	1,045.00	2.9%
Suite 1 - Anchor Rate	Y	\$	791.00	\$	815.00	2.9%
Suite 2 - Anchor Rate	Y	\$	827.00	\$	852.00	2.9%
Suite 5 - Anchor Rate	Y	\$	538.00	\$	554.00	2.9%
Suite 6 - Anchor Rate	Y	\$	755.00	\$	778.00	3.0%
Suite 7 - Anchor Rate	Y	\$	647.00	\$	666.00	2.9%
Suite 8 - Anchor Rate	Ŷ	\$	755.00	\$	778.00	3.0%
Suite 9 - Anchor Rate	Y	\$	647.00	\$	666.00	2.9%
Suite 10 - Anchor Rate	Ŷ	\$	647.00	\$	666.00	2.9%
Suite 11 - Anchor Rate	Ŷ	\$	360.00	\$	371.00	3.0%
Suite 12 - Anchor Rate	Ŷ	\$	360.00	\$	371.00	3.0%
Suite 13 - Anchor Rate	Ŷ	\$	574.00	\$	591.00	2.9%
Suite 14 - Anchor Rate	Ŷ	\$	611.00	\$	629.00	2.9%
Suite 15 - Anchor Rate	Y	\$	611.00	\$	629.00	2.9%
Suite 16 - Anchor Rate	Ŷ	\$	864.00	\$	890.00	2.9%
Suite 22 - Anchor Rate	Y	ې \$	1,365.00	\$	815.00	(67.5%)
Suite 23 - Anchor Rate	Y	\$	_,000.00	\$	591.00	(0).0/01
	•	7		7	331.00	

GST Free Variance Variance V/N Free Inc.GST Inc.GST Inc.GST (%) BUSINESS CENTRE - Office Rental Per month - Incubator Rate These fees apply to the initial licence period of 3 years, after which the established business rates will apply Shed 3 - Incubator Rate Y \$ 583.00 \$ 583.00 0.0% Shed 1 - Incubator Rate Y \$ 583.00 \$ 583.00 0.0% Shed 3 - Incubator Rate Y \$ 583.00 \$ 583.00 0.0% Shed 4 - Incubator Rate Y \$ 935.00 \$ 935.00 0.0% Shed 5 - Incubator Rate Y \$ 935.00 \$ 935.00 0.0% Sulte 1 - Incubator Rate Y \$ 935.00 \$ 935.00 0.0% Sulte 2 - Incubator Rate Y \$ 766.00 \$ 766.00 0.0% Sulte 3 - Incubator Rate Y \$ 700.00 \$ 700.00 \$ 700.00 \$ 000.00 0.0% Sulte 7 - Incubator Rate Y \$ 600.00 \$ 600.00 0.0% \$ 501.00 0.0% \$ 501.00 0.0% \$ 501.00 \$ 507.00<	Description of Fees and Charges	007		2018/2019		2019/2020	Marianaa
Inc CSI Inc CSI Inc CSI Dissing Section 2 Dissing Section 2 Dissing Section 2 Dissing Section 2 Dissing Section 2 Dissing Section 2 Size 2 Dissing Section 2 Shed 1 - Incubator Rate Y Size 3 Size 3 0.0% Shed 2 - Incubator Rate Y Size 3 Size 3 0.0% Shed 3 - Incubator Rate Y Size 3 Size 3 0.0% Shed 4 - Incubator Rate Y Size 3 Size 3 0.0% Shed 5 - Incubator Rate Y Size 3 Size 3 0.0% Suite 5 - Incubator Rate Y Size 3 Size 3 0.0% Suite 5 - Incubator Rate Y Size 3				Fee		Fee	
Intese fees apply to the initial licence period of 3 years, after which the established business rates will apply Shed 1 - Incubator Rate Y \$ 583.00 \$ 583.00 0.0% Shed 2 - Incubator Rate Y \$ 583.00 \$ 583.00 0.0% Shed 3 - Incubator Rate Y \$ 583.00 \$ 583.00 0.0% Shed 4 - Incubator Rate Y \$ 935.00 \$ 583.00 0.0% Shed 5 - Incubator Rate Y \$ 935.00 \$ 935.00 0.0% Shed 5 - Incubator Rate Y \$ 773.00 0.733.00 0.0% Suite 1 - Incubator Rate Y \$ 766.00 0.0% Suite 5 - Incubator Rate Y \$ 766.00 0.0% Suite 5 - Incubator Rate Y \$ 700.00 \$ 700.00 0.0% Suite 5 - Incubator Rate Y \$ 600.00 0.0% Suite 10 - Incubator Rate Y \$ 600.00 \$ 600.00 0.0% Suite 11 - Incubator Rate Y \$ 583.00 0.0% Suite 11 - Incubator Rate Y \$ 587.00 \$ 583.00 0.0% Suite 11 - Incubator Rate		T/IN		Inc GST		Inc GST	(70)
Shed 1- Incubator Rate Y \$ 583.00 \$ 583.00 0.0% Shed 2 - Incubator Rate Y \$ 583.00 \$ 583.00 0.0% Shed 3 - Incubator Rate Y \$ 583.00 \$ 583.00 0.0% Shed 4 - Incubator Rate Y \$ 583.00 \$ 583.00 0.0% Shed 4 - Incubator Rate Y \$ 935.00 \$ 935.00 0.0% Shed 5 - Incubator Rate Y \$ 935.00 \$ 935.00 0.0% Suite 1 - Incubator Rate Y \$ 773.00 \$ 733.00 0.0% Suite 2 - Incubator Rate Y \$ 700.00 \$ 700.00 0.0% Suite 3 - Incubator Rate Y \$ 600.00 \$ 600.00 0.0% Suite 7 - Incubator Rate Y \$ 600.00 \$ 600.00 0.0% Suite 10 - Incubator Rate Y \$ 600.00 \$ 600.00 0.0% Suite 11 - Incubator Rate Y \$ 600.00 \$ 600.00 0.0% Suite 13 - Incubator Rate Y \$ 567.00 0.0% \$ Suite 14 Y \$ 532.00 <	BUSINESS CENTRE - Office Rental Per month - Incubator Rate						
Shed 2 - Incubator Rate Y \$ \$ 583.00 \$ \$ \$83.00 0.0% Shed 3 - Incubator Rate Y \$ \$ \$83.00 \$ \$83.00 0.0% Shed 4 - Incubator Rate Y \$ \$ \$83.00 0.0% Shed 5 - Incubator Rate Y \$ \$ \$935.00 0.0% Shed 5 - Incubator Rate Y \$ \$ 935.00 \$ 935.00 0.0% Suite 1 - Incubator Rate Y \$ 733.00 \$ 733.00 0.0% Suite 5 - Incubator Rate Y \$ 793.00 \$ 793.00 0.0% Suite 6 - Incubator Rate Y \$ 790.00 0.0% Suite 7 \$ 690.00 0.0% Suite 7 \$ 600.00 0.0% Suite 1 \$ 700.00 0.0% Suite 1 \$ 700.00 0.0% Suite 1 \$ \$ \$ \$ \$ \$ \$ \$ \$ \$ \$ \$ \$ \$ \$ \$	These fees apply to the initial licence period of 3 years, after which the est	ablished	l bu	siness rates	wi	ill apply	
Shed 3 - Incubator Rate Y \$ \$83.00 \$ \$83.00 \$ \$83.00 \$ \$83.00 \$ \$83.00 \$ \$83.00 \$ \$83.00 \$ \$83.00 \$ \$83.00 \$ \$83.00 \$ \$83.00 \$ \$83.00 \$ \$83.00 \$ \$83.00 \$ \$83.00 \$ \$93.00 \$00.0 \$ <td>Shed 1 - Incubator Rate</td> <td>Y</td> <td>\$</td> <td>583.00</td> <td>\$</td> <td>583.00</td> <td>0.0%</td>	Shed 1 - Incubator Rate	Y	\$	583.00	\$	583.00	0.0%
Shed 4 - Incubator Rate Y \$ \$ \$83.00 \$ \$84.00 0.0% Shed 5 - Incubator Rate Y \$ \$ 935.00 \$ 935.00 0.0% Shed 6 - Incubator Rate Y \$ 935.00 \$ 935.00 0.0% Suite 1 - Incubator Rate Y \$ 733.00 0.0% Suite 2 - Incubator Rate Y \$ 766.00 0.0% Suite 5 - Incubator Rate Y \$ 760.00 \$ 760.00 0.0% Suite 7 - Incubator Rate Y \$ 600.00 5 600.00 0.0% Suite 1 - Incubator Rate Y \$ 600.00 5 600.00 0.0% Suite 1 - Incubator Rate Y \$ 600.00 \$ 600.00 0.0% Suite 1 - Incubator Rate Y \$ 333.00 0.0% Suite 1 - Incubator Rate Y \$ 567.00 0.0% Suite 1 - Incubator Rate Y \$ 567.00 0.0% Suite 1 - Incubator Rate Y	Shed 2 - Incubator Rate	Y	\$	583.00	\$	583.00	0.0%
Shed 5 - Incubator Rate Y \$ 935.00 \$ 935.00 0.0% Shed 6 - Incubator Rate Y \$ 933.00 5 933.00 0.0% Sulte 1 - Incubator Rate Y \$ 933.00 5 733.00 0.0% Sulte 2 - Incubator Rate Y \$ 766.00 0.0% Sulte 3 - Incubator Rate Y \$ 499.00 0.0% Sulte 3 - Incubator Rate Y \$ 499.00 0.0% Sulte 3 - Incubator Rate Y \$ 600.00 5 600.00 0.0% Sulte 3 - Incubator Rate Y \$ 600.00 5 600.00 0.0% Sulte 1 - Incubator Rate Y \$ 600.00 5 600.00 0.0% Sulte 1 - Incubator Rate Y \$ 333.00 333.00 0.0% Sulte 1 - Incubator Rate Y \$ 533.00 5 532.00 0.0% Sulte 1 - Incubator Rate Y \$ 557.00 0.0% Sulte 1 - Incubator Rate Y \$ 52.00 5 567.00 <td>Shed 3 - Incubator Rate</td> <td>Y</td> <td>\$</td> <td>583.00</td> <td>\$</td> <td>583.00</td> <td>0.0%</td>	Shed 3 - Incubator Rate	Y	\$	583.00	\$	583.00	0.0%
Shed 6 - Incubator Rate Y \$ 935.00 \$ 935.00 0.0% Suite 1 - Incubator Rate Y \$ 733.00 \$ 733.00 0.0% Suite 2 - Incubator Rate Y \$ 766.00 \$ 766.00 \$ 766.00 0.0% Suite 5 - Incubator Rate Y \$ 499.00 \$ 499.00 \$ 499.00 0.0% Suite 6 - Incubator Rate Y \$ 700.00 \$ 000.00 \$	Shed 4 - Incubator Rate	Y	\$	583.00	\$	583.00	0.0%
Suite 1 - Incubator Rate Y \$ 733.00 \$ 700.00 </td <td>Shed 5 - Incubator Rate</td> <td>Y</td> <td>\$</td> <td>935.00</td> <td>\$</td> <td>935.00</td> <td>0.0%</td>	Shed 5 - Incubator Rate	Y	\$	935.00	\$	935.00	0.0%
Suite 2 - Incubator Rate Y \$ 766.00 \$ 766.00 0.0% Suite 5 - Incubator Rate Y \$ 499.00 \$ 499.00 0.0% Suite 5 - Incubator Rate Y \$ 600.00 \$ 600.00 \$ 600.00 0.0% Suite 3 - Incubator Rate Y \$ 600.00 \$ 600.00 0.0% Suite 3 - Incubator Rate Y \$ 600.00 \$ 600.00 0.0% Suite 10 - Incubator Rate Y \$ 600.00 \$ 600.00 0.0% Suite 11 - Incubator Rate Y \$ 633.00 \$ 333.00 0.0% Suite 13 - Incubator Rate Y \$ 532.00 \$ 532.00 0.0% Suite 14 - Incubator Rate Y \$ 567.00 0.0% Suite 15 - Incubator Rate Y \$ 567.00 0.0% Suite 15 - Incubator Rate Y \$ 799.00 \$ 730.00 (72.7%) Suite 23	Shed 6 - Incubator Rate	Y	\$	935.00	\$	935.00	0.0%
Suite 5 - Incubator Rate Y \$ 499.00 \$ 499.00 0.0% Suite 5 - Incubator Rate Y \$ 700.00 \$ 700.00 0.0% Suite 6 - Incubator Rate Y \$ 600.00 \$ 600.00 0.0% Suite 9 - Incubator Rate Y \$ 700.00 \$ 700.00 0.0% Suite 10 - Incubator Rate Y \$ 600.00 \$ 600.00 0.0% Suite 11 - Incubator Rate Y \$ 600.00 \$ 600.00 0.0% Suite 12 - Incubator Rate Y \$ 333.00 \$ 333.00 0.0% Suite 13 - Incubator Rate Y \$ 567.00 \$ 567.00 0.0% Suite 15 - Incubator Rate Y \$ 567.00 \$ 567.00 0.0% Suite 23 - Incubator Rate Y \$ 799.00 \$ 799.00 0.0% Suite 23 - Incubator Rate Y \$ \$ 51.00 \$	Suite 1 - Incubator Rate	Y	\$	733.00	\$	733.00	0.0%
Suite 6 - Incubator Rate Y \$ 700.00 \$ 700.00 \$ Suite 7 - Incubator Rate Y \$ 600.00 \$ 600.00 0.0% Suite 9 - Incubator Rate Y \$ 600.00 \$ 600.00 0.0% Suite 10 - Incubator Rate Y \$ 600.00 \$ 600.00 0.0% Suite 11 - Incubator Rate Y \$ 600.00 \$ 600.00 0.0% Suite 11 - Incubator Rate Y \$ 333.00 \$ 333.00 0.0% Suite 13 - Incubator Rate Y \$ 532.00 \$ 547.00 \$ 567.00 0.0% Suite 14 - Incubator Rate Y \$ 577.00 \$ 567.00 0.0% Suite 22 - Incubator Rate Y \$ 799.00 \$ 799.00 0.0% Suite 23 - Incubator Rate Y \$ 1.266.00 \$ 73.00 (72.7%) Suite 24 - Incubator Rate Y \$ \$	Suite 2 - Incubator Rate	Y	\$	766.00	\$	766.00	0.0%
Suite 7 - Incubator Rate Y \$ 600.00 </td <td>Suite 5 - Incubator Rate</td> <td>Y</td> <td>\$</td> <td>499.00</td> <td>\$</td> <td>499.00</td> <td>0.0%</td>	Suite 5 - Incubator Rate	Y	\$	499.00	\$	499.00	0.0%
Suite 8 - Incubator Rate Y \$ 700.00 \$ 700.00 0.0% Suite 9 - Incubator Rate Y \$ 600.00 \$ 600.00 0.0% Suite 11 - Incubator Rate Y \$ 600.00 \$ 600.00 0.0% Suite 11 - Incubator Rate Y \$ 333.00 \$ 333.00 0.0% Suite 12 - Incubator Rate Y \$ 532.00 \$ 532.00 0.0% Suite 13 - Incubator Rate Y \$ 567.00 \$ 567.00 0.0% Suite 15 - Incubator Rate Y \$ 567.00 \$ 567.00 0.0% Suite 23 - Incubator Rate Y \$ 1266.00 \$ 733.00 (72.7%) Suite 23 - Incubator Rate Y \$ 151.00 \$ 156.00 3.2% Board Room - Hall Day Y \$ 151.00 \$ 156.00 3.2% Board Room - Hall Day Y \$ 91.00 \$ 94.00	Suite 6 - Incubator Rate	Y	\$	700.00	\$	700.00	0.0%
Suite 9 - Incubator Rate Y \$ 600.00 \$ 600.00 \$ 600.00 0.0% Suite 10 - Incubator Rate Y \$ 333.00 \$ 333.00 0.0% Suite 11 - Incubator Rate Y \$ 333.00 \$ 333.00 0.0% Suite 12 - Incubator Rate Y \$ 532.00 \$ 533.00 0.0% Suite 13 - Incubator Rate Y \$ 567.00 \$ 567.00 0.0% Suite 14 - Incubator Rate Y \$ 567.00 \$ 567.00 0.0% Suite 12 - Incubator Rate Y \$ 567.00 \$ 567.00 0.0% Suite 22 - Incubator Rate Y \$ 799.00 \$ 799.00 0.0% Suite 23 - Incubator Rate Y \$ 1.266.00 \$ 733.00 (72.7%) Suite 23 - Incubator Rate Y \$ 91.00 \$ 94.00 3.2% Board Room - Hall Day Y \$ 151.00	Suite 7 - Incubator Rate	Y	\$	600.00	\$	600.00	0.0%
Suite 10 - Incubator Rate Y \$ 600.00 \$ 600.00 \$ Suite 11 - Incubator Rate Y \$ 333.00 \$ 333.00 0.0% Suite 12 - Incubator Rate Y \$ 333.00 \$ 333.00 0.0% Suite 13 - Incubator Rate Y \$ 532.00 \$ 557.00 0.0% Suite 13 - Incubator Rate Y \$ 567.00 \$ 567.00 0.0% Suite 15 - Incubator Rate Y \$ 567.00 \$ 567.00 0.0% Suite 22 - Incubator Rate Y \$ 799.00 \$ 799.00 \$ 799.00 \$ 532.00 Business centre Y \$ 1,266.00 \$ 733.00 (72.7%) Suite 23 - Incubator Rate Y \$ 151.00 \$ 156.00 3.2% Board Room - Hull Day Y \$ 91.00 \$ 94.00 3.2% Catering - Tea and Coffee (per head) N \$	Suite 8 - Incubator Rate	Y	\$	700.00	\$	700.00	0.0%
Suite 11 - Incubator Rate Y \$ 333.00 \$ 333.00 \$ 333.00 \$ 333.00 \$ 333.00 \$ 333.00 \$ 333.00 \$ 333.00 \$ 333.00 \$ 333.00 \$ 333.00 \$ 333.00 \$ 333.00 \$ 333.00 \$ 333.00 \$ 333.00 \$ 333.00 \$ \$ 333.00 \$ \$ 333.00 \$ \$ 333.00 \$ \$ 333.00 \$ \$ 333.00 \$ \$ \$ \$ \$ \$ \$ \$ \$ \$ \$ \$ \$ \$ \$ \$ \$ \$ \$	Suite 9 - Incubator Rate	Y	\$	600.00	\$	600.00	0.0%
Suite 12 - Incubator Rate Y \$ 333.00 \$ 333.00 \$ 333.00 \$ 0.0% Suite 13 - Incubator Rate Y \$ 567.00 \$ 552.00 \$ 552.00 0.0% Suite 14 - Incubator Rate Y \$ 567.00 \$ 567.00 \$ 567.00 0.0% Suite 15 - Incubator Rate Y \$ 567.00 \$ 567.00 0.0% Suite 12 - Incubator Rate Y \$ 799.00 \$ 799.00 0.0% Suite 22 - Incubator Rate Y \$ 1,266.00 \$ 733.00 (72.7%) Suite 23 - Incubator Rate Y \$ 1,51.00 \$ 156.00 3.2% Board Room - Full Day Y \$ 151.00 \$ 156.00 3.2% Board Room - Full Day (incubator tenant rate) Y \$ 45.00 \$ 46.00 2.2% Catering - Tea and Coffee (per head) N \$ 3.60 \$ 3.70 2.7% Currawong Room - Half Day Y \$ 150.00 \$ 46.00 3.2% Currawong Room - Full Day (incubator tenant rate) Y \$ 75.00 \$ 77.00 2.6% Currawong Room - Full Day	Suite 10 - Incubator Rate	Y	\$	600.00	\$	600.00	0.0%
Suite 13 - Incubator Rate Y \$< \$< \$< \$< \$< \$< \$< \$< \$<< \$<< \$<<< \$<< \$<<< \$<< \$	Suite 11 - Incubator Rate	Y	\$	333.00	\$	333.00	0.0%
Suite 14 - Incubator Rate Y \$< \$< \$< \$< \$< USIN ESS CENTRE - Venue	Suite 12 - Incubator Rate	Y	\$	333.00	\$	333.00	0.0%
Suite 15 - Incubator Rate Y \$ 567.00 \$ 567.00 \$ 0.0% Suite 16 - Incubator Rate Y \$ 799.00 \$ 799.00 0.0% Suite 22 - Incubator Rate Y \$ 1,266.00 \$ 733.00 (72.7%) Suite 23 - Incubator Rate Y \$ - \$ 532.00 BUSINESS CENTRE - Venue Hire - \$ 532.00 Board Room - Full Day Y \$ 151.00 \$ 156.00 3.2% Board Room - Full Day (incubator tenant rate) Y \$ 91.00 \$ 94.00 3.2% Board Room - Half Day (incubator tenant rate) Y \$ 45.00 \$ 46.00 2.2% Catering - Tea and Coffee (per head) N \$ 3.60 \$ 3.70 2.7% Currawong Room - Half Day (incubator tenant rate) Y \$ 17.00 \$ 17.50 2.9% Currawong Room - Full Day (incubator tenant rate) Y \$ 150.00 \$ 3.8% Currawong Room - Full Day (incubator tenant rate) Y \$ 150.00 \$ 3.8% Currawong Room - Full Day (incubator tenant rate) Y \$ 46.00 2.2% Kingfisher Room - Full Day (incubato	Suite 13 - Incubator Rate	Y	\$	532.00	\$	532.00	0.0%
Suite 16 - Incubator Rate Y \$ 799.00 \$ 799.00 \$ 799.00 0.0% Suite 22 - Incubator Rate Y \$ 1,266.00 \$ 733.00 (72.7%) Suite 23 - Incubator Rate Y \$ - \$ 533.00 BUSINESS CENTRE - Venue Hire Board Room - Full Day Y \$ 151.00 \$ 156.00 3.2% Board Room - Half Day Y \$ 91.00 \$ 94.00 3.2% Board Room - Half Day (incubator tenant rate) Y \$ 75.00 \$ 77.00 2.6% Board Room - Half Day (incubator tenant rate) Y \$ 45.00 \$ 46.00 2.2% Catering - Tea and Coffee (per head) N \$ 3.60 \$ 3.70 2.7% Currawong Room - Half Day Y \$ 91.00 \$ 94.00 3.2% Currawong Room - Full Day Y \$ 156.00 3.8% 2.7% Currawong Room - Full Day (incubator tenant rate)	Suite 14 - Incubator Rate	Y	\$	567.00	\$	567.00	0.0%
Suite 22 - Incubator Rate Y \$ 1,266.00 \$ 733.00 (72.7%) Suite 23 - Incubator Rate Y \$ - \$ 532.00 BUSINESS CENTRE - Venue Hire Board Room - Full Day Y \$ 151.00 \$ 156.00 3.2% Board Room - Half Day Y \$ 91.00 \$ 94.00 3.2% Board Room - Half Day (incubator tenant rate) Y \$ 75.00 \$ 77.00 2.6% Board Room - Half Day (incubator tenant rate) Y \$ 45.00 \$ 46.00 2.2% Catering - Tea and Coffee (per head) N \$ 3.60 \$ 3.70 2.7% Currawong Room - Half Day Y \$ 91.00 \$ 94.00 3.2% Currawong Room - Half Day Y \$ 91.00 \$ 94.00 3.2% Currawong Room - Full Day (incubator tenant rate) Y \$ 77.00 2.6% Currawong Room - Half Day (incubator tenant rate) Y \$ 75.00 \$ 77.00 2.6% Currawong Room - Half Day (incubator tenant rate) Y \$ 46.00 2.2% Kingf	Suite 15 - Incubator Rate	Y	\$	567.00	\$	567.00	0.0%
Suite 23 - Incubator Rate Y \$ - \$ 532.00 BUSINESS CENTRE - Venue Hire - - \$ 532.00 Board Room - Full Day Y \$ 151.00 \$ 156.00 3.2% Board Room - Half Day (incubator tenant rate) Y \$ 91.00 \$ 94.00 3.2% Board Room - Half Day (incubator tenant rate) Y \$ 75.00 \$ 77.00 2.6% Board Room - Half Day (incubator tenant rate) Y \$ 45.00 \$ 46.00 2.2% Catering - Tea and Coffee (per head) N \$ 3.60 \$ 3.70 2.7% Conference Phone Hire Y \$ 17.00 \$ 17.50 2.9% Currawong Room - Half Day Y \$ 91.00 \$ 94.00 3.2% Currawong Room - Full Day (incubator tenant rate) Y \$ 75.00 \$ 77.00 2.6% Currawong Room - Half Day (incubator tenant rate) Y \$ 45.00 \$ <td>Suite 16 - Incubator Rate</td> <td>Y</td> <td>\$</td> <td>799.00</td> <td>\$</td> <td>799.00</td> <td>0.0%</td>	Suite 16 - Incubator Rate	Y	\$	799.00	\$	799.00	0.0%
BUSINESS CENTRE - Venue Hire Board Room - Full Day Y \$ 151.00 \$ 156.00 3.2% Board Room - Half Day Y \$ 91.00 \$ 94.00 3.2% Board Room - Half Day (incubator tenant rate) Y \$ 91.00 \$ 94.00 3.2% Board Room - Half Day (incubator tenant rate) Y \$ 75.00 \$ 77.00 2.6% Catering - Tea and Coffee (per head) N \$ 3.60 \$ 3.70 2.7% Currawong Room - Half Day Y \$ 17.00 \$ 17.50 2.9% Currawong Room - Half Day (incubator tenant rate) Y \$ 150.00 \$ 3.8% Currawong Room - Full Day (incubator tenant rate) Y \$ 75.00 \$ 77.00 2.6% Kingfisher Room - Full Day (incubator tenant rate) Y \$ 45.00 \$ 46.00 2.2% Kingfisher Room - Half Day Y \$ 64.00 \$ 66.00 3.0%	Suite 22 - Incubator Rate	Y	\$	1,266.00	\$	733.00	(72.7%)
Board Room - Full Day Y \$ 151.00 \$ 156.00 3.2% Board Room - Half Day (incubator tenant rate) Y \$ 91.00 \$ 94.00 3.2% Board Room - Half Day (incubator tenant rate) Y \$ 75.00 \$ 77.00 2.6% Board Room - Half Day (incubator tenant rate) Y \$ 45.00 \$ 46.00 2.2% Catering - Tea and Coffee (per head) N \$ 3.60 \$ 3.70 2.7% Conference Phone Hire Y \$ 17.00 \$ 17.50 2.9% Currawong Room - Half Day Y \$ 91.00 \$ 94.00 3.2% Currawong Room - Full Day Y \$ 150.00 \$ 17.00 2.6% Currawong Room - Full Day (incubator tenant rate) Y \$ 75.00 \$ 77.00 2.6% Kingfisher Room - Half Day Y \$ 45.00 \$ 66.00 3.0% Meeting Room - Full Day Y \$ <td>Suite 23 - Incubator Rate</td> <td>Y</td> <td>\$</td> <td>-</td> <td>\$</td> <td>532.00</td> <td></td>	Suite 23 - Incubator Rate	Y	\$	-	\$	532.00	
Board Room - Half Day Y \$ 91.00 \$ 94.00 3.2% Board Room - Full Day (incubator tenant rate) Y \$ 75.00 \$ 77.00 2.6% Board Room - Half Day (incubator tenant rate) Y \$ 45.00 \$ 46.00 2.2% Catering - Tea and Coffee (per head) N \$ 3.60 \$ 3.70 2.7% Conference Phone Hire Y \$ 17.00 \$ 17.50 2.9% Currawong Room - Half Day Y \$ 91.00 \$ 94.00 3.2% Currawong Room - Full Day Y \$ 91.00 \$ 94.00 3.2% Currawong Room - Half Day (incubator tenant rate) Y \$ 150.00 \$ 77.00 2.6% Currawong Room - Hall Day (incubator tenant rate) Y \$ 45.00 \$ 46.00 2.2% Kingfisher Room - Half Day Y \$ 114.00 \$ 117.00 2.6% Meeting Room - Half Day Y	BUSINESS CENTRE - Venue Hire						
Board Room - Full Day (incubator tenant rate) Y \$ 75.00 \$ 77.00 2.6% Board Room - Half Day (incubator tenant rate) Y \$ 45.00 \$ 46.00 2.2% Catering - Tea and Coffee (per head) N \$ 3.60 \$ 3.70 2.7% Conference Phone Hire Y \$ 17.00 \$ 17.50 2.9% Currawong Room - Half Day Y \$ 91.00 \$ 94.00 3.2% Currawong Room - Full Day Y \$ 150.00 \$ 156.00 3.8% Currawong Room - Full Day (incubator tenant rate) Y \$ 75.00 \$ 77.00 2.6% Kingfisher Room - Full Day Y \$ 140.00 \$ 117.00 2.6% Kingfisher Room - Half Day Y \$ 45.00 \$ 66.00 3.0% Meeting Room - Half Day Y \$ 64.00 \$ 66.00 3.0% Projector Hire Y \$ 55.00	Board Room - Full Day	Y	\$	151.00	\$	156.00	3.2%
Board Room - Half Day (incubator tenant rate) Y \$ 45.00 \$ 46.00 2.2% Catering - Tea and Coffee (per head) N \$ 3.60 \$ 3.70 2.7% Conference Phone Hire Y \$ 17.00 \$ 17.50 2.9% Currawong Room - Half Day Y \$ 91.00 \$ 94.00 3.2% Currawong Room - Full Day Y \$ 150.00 \$ 156.00 3.8% Currawong Room - Full Day (incubator tenant rate) Y \$ 75.00 \$ 77.00 2.6% Currawong Room - Half Day (incubator tenant rate) Y \$ 45.00 \$ 46.00 2.2% Kingfisher Room - Half Day Y \$ 114.00 \$ 117.00 2.6% Kingfisher Room - Half Day Y \$ 64.00 \$ 66.00 3.0% Meeting Room - Half Day Y \$ 64.00 \$ 66.00 3.0% Office Space Y \$ 64.00 <td>Board Room - Half Day</td> <td>Y</td> <td>\$</td> <td>91.00</td> <td>\$</td> <td>94.00</td> <td>3.2%</td>	Board Room - Half Day	Y	\$	91.00	\$	94.00	3.2%
Catering - Tea and Coffee (per head) N \$ 3.60 \$ 3.70 2.7% Conference Phone Hire Y \$ 17.00 \$ 17.50 2.9% Currawong Room - Half Day Y \$ 91.00 \$ 94.00 3.2% Currawong Room - Full Day Y \$ 150.00 \$ 156.00 3.8% Currawong Room - Full Day (incubator tenant rate) Y \$ 75.00 \$ 77.00 2.6% Currawong Room - Half Day (incubator tenant rate) Y \$ 45.00 \$ 46.00 2.2% Kingfisher Room - Half Day (incubator tenant rate) Y \$ 114.00 \$ 117.00 2.6% Kingfisher Room - Half Day Y \$ 64.00 \$ 66.00 3.0% Meeting Room - Half Day Y \$ 64.00 \$ 66.00 3.0% Office Space Y \$ 64.00 \$ 66.00 3.0% Projector Hire Y \$ 55.00	Board Room - Full Day (incubator tenant rate)	Y	\$	75.00	\$	77.00	2.6%
Conference Phone Hire Y \$ 17.00 \$ 17.50 2.9% Currawong Room - Half Day Y \$ 91.00 \$ 94.00 3.2% Currawong Room - Full Day Y \$ 150.00 \$ 156.00 3.8% Currawong Room - Full Day (incubator tenant rate) Y \$ 75.00 \$ 77.00 2.6% Currawong Room - Half Day (incubator tenant rate) Y \$ 45.00 \$ 46.00 2.2% Kingfisher Room - Half Day Y \$ 114.00 \$ 117.00 2.6% Kingfisher Room - Half Day Y \$ 64.00 \$ 66.00 3.0% Meeting Room - Half Day Y \$ 64.00 \$ 66.00 3.0% Office Space Y \$ 64.00 \$ 66.00 3.0% Projector Hire Y \$ 55.00 \$ 55.00 0.0% Training Room - Half Day Y \$ 152.00 \$ 157.00	Board Room - Half Day (incubator tenant rate)	Y	\$	45.00	\$	46.00	2.2%
Currawong Room - Half Day Y \$ 91.00 \$ 94.00 3.2% Currawong Room - Full Day Y \$ 150.00 \$ 156.00 3.8% Currawong Room - Full Day (incubator tenant rate) Y \$ 75.00 \$ 77.00 2.6% Currawong Room - Half Day (incubator tenant rate) Y \$ 45.00 \$ 46.00 2.2% Kingfisher Room - Half Day Y \$ 114.00 \$ 117.00 2.6% Kingfisher Room - Half Day Y \$ 64.00 \$ 66.00 3.0% Meeting Room - Half Day Y \$ 64.00 \$ 66.00 3.0% Meeting Room - Half Day Y \$ 64.00 \$ 66.00 3.0% Meeting Room - Half Day Y \$ 64.00 \$ 66.00 3.0% Office Space Y \$ 64.00 \$ 66.00 3.0% Projector Hire Y \$ 213.00 \$ 219.00 2.7% Training Room - Half Day Y \$ 157.00	Catering - Tea and Coffee (per head)	Ν	\$	3.60	\$	3.70	2.7%
Currawong Room - Full Day Y \$ 150.00 \$ 156.00 3.8% Currawong Room - Full Day (incubator tenant rate) Y \$ 75.00 \$ 77.00 2.6% Currawong Room - Half Day (incubator tenant rate) Y \$ 45.00 \$ 46.00 2.2% Kingfisher Room - Full Day Y \$ 114.00 \$ 117.00 2.6% Kingfisher Room - Half Day Y \$ 64.00 \$ 66.00 3.0% Meeting Room - Half Day Y \$ 64.00 \$ 66.00 3.0% Meeting Room - Half Day Y \$ 64.00 \$ 66.00 3.0% Meeting Room - Half Day Y \$ 64.00 \$ 66.00 3.0% Office Space Y \$ 64.00 \$ 66.00 3.0% Projector Hire Y \$ 55.00 \$ 55.00 0.0% Training Room - Full Day Y \$ 157.00 3.2% 177.00 2.6% Training Room - Half Day (incubator tenant rate) Y \$ </td <td>Conference Phone Hire</td> <td>Y</td> <td>\$</td> <td>17.00</td> <td>\$</td> <td>17.50</td> <td>2.9%</td>	Conference Phone Hire	Y	\$	17.00	\$	17.50	2.9%
Currawong Room - Full Day (incubator tenant rate) Y \$ 75.00 \$ 77.00 2.6% Currawong Room - Half Day (incubator tenant rate) Y \$ 45.00 \$ 46.00 2.2% Kingfisher Room - Full Day Y \$ 114.00 \$ 117.00 2.6% Kingfisher Room - Half Day Y \$ 64.00 \$ 66.00 3.0% Meeting Room - Half Day Y \$ 114.00 \$ 117.00 2.6% Meeting Room - Half Day Y \$ 64.00 \$ 66.00 3.0% Meeting Room - Half Day Y \$ 64.00 \$ 66.00 3.0% Office Space Y \$ 64.00 \$ 66.00 3.0% Projector Hire Y \$ 55.00 \$ 55.00 0.0% Training Room - Full Day Y \$ 152.00 \$ 157.00 3.2% Training Room - Half Day (incubator tenant rate) Y \$ 106.00	Currawong Room - Half Day	Y	\$	91.00	\$	94.00	3.2%
Currawong Room - Half Day (incubator tenant rate) Y \$ 45.00 \$ 46.00 2.2% Kingfisher Room - Full Day Y \$ 114.00 \$ 117.00 2.6% Kingfisher Room - Half Day Y \$ 64.00 \$ 66.00 3.0% Meeting Room - Half Day Y \$ 114.00 \$ 117.00 2.6% Meeting Room - Half Day Y \$ 64.00 \$ 66.00 3.0% Meeting Room - Half Day Y \$ 64.00 \$ 66.00 3.0% Office Space Y \$ 64.00 \$ 66.00 3.0% Projector Hire Y \$ 55.00 \$ 55.00 0.0% Training Room - Full Day Y \$ 213.00 \$ 219.00 2.7% Training Room - Half Day Y \$ 106.00 \$ 109.00 2.8% Training Room - Half Day (incubator tenant rate) Y \$ 76.00 \$ 78.00	Currawong Room - Full Day	Y	\$	150.00	\$	156.00	3.8%
Kingfisher Room - Full DayY\$114.00\$117.002.6%Kingfisher Room - Half DayY\$64.00\$66.003.0%Meeting Room - Full DayY\$114.00\$117.002.6%Meeting Room - Half DayY\$114.00\$117.002.6%Meeting Room - Half DayY\$64.00\$66.003.0%Office SpaceY\$64.00\$66.003.0%Projector HireY\$55.00\$55.000.0%Training Room - Full DayY\$213.00\$219.002.7%Training Room - Half DayY\$152.00\$157.003.2%Training Room - Half Day (incubator tenant rate)Y\$106.00\$109.002.8%Training Room - Half Day (incubator tenant rate)Y\$76.00\$78.002.6%Virtual Tenancy (no phone service)Y\$198.00\$204.002.9%NBN (per month)Y\$46.00\$47.002.1%	Currawong Room - Full Day (incubator tenant rate)	Y	\$	75.00	\$	77.00	2.6%
Kingfisher Room - Half DayY\$64.00\$66.003.0%Meeting Room - Full DayY\$114.00\$117.002.6%Meeting Room - Half DayY\$64.00\$66.003.0%Office SpaceY\$64.00\$66.003.0%Projector HireY\$55.00\$55.000.0%Training Room - Full DayY\$213.00\$219.002.7%Training Room - Half DayY\$152.00\$157.003.2%Training Room - Full Day (incubator tenant rate)Y\$106.00\$109.002.8%Training Room - Half Day (incubator tenant rate)Y\$76.00\$78.002.6%Virtual Tenancy (no phone service)Y\$151.00\$155.002.6%Virtual Tenancy (with phone service)Y\$198.00\$204.002.9%NBN (per month)Y\$46.00\$47.002.1%	Currawong Room - Half Day (incubator tenant rate)	Y	\$	45.00	\$	46.00	2.2%
Meeting Room - Full Day Y \$ 114.00 \$ 117.00 2.6% Meeting Room - Half Day Y \$ 64.00 \$ 66.00 3.0% Office Space Y \$ 64.00 \$ 66.00 3.0% Projector Hire Y \$ 55.00 \$ 55.00 0.0% Training Room - Full Day Y \$ 213.00 \$ 219.00 2.7% Training Room - Half Day Y \$ 152.00 \$ 157.00 3.2% Training Room - Half Day (incubator tenant rate) Y \$ 106.00 \$ 109.00 2.8% Training Room - Half Day (incubator tenant rate) Y \$ 76.00 \$ 78.00 2.6% Virtual Tenancy (no phone service) Y \$ 151.00 \$ 155.00 2.6% Virtual Tenancy (with phone service) Y \$ 198.00 \$ 204.00 2.9% NBN (per month) Y \$ 46.00 \$ 47.00 2.1%	Kingfisher Room - Full Day	Y	\$	114.00	\$	117.00	2.6%
Meeting Room - Half Day Y \$ 64.00 \$ 66.00 3.0% Office Space Y \$ 64.00 \$ 66.00 3.0% Projector Hire Y \$ 55.00 \$ 55.00 0.0% Training Room - Full Day Y \$ 213.00 \$ 219.00 2.7% Training Room - Half Day Y \$ 152.00 \$ 157.00 3.2% Training Room - Half Day Y \$ 106.00 \$ 109.00 2.8% Training Room - Full Day (incubator tenant rate) Y \$ 76.00 \$ 78.00 2.6% Virtual Tenancy (no phone service) Y \$ 151.00 \$ 155.00 2.6% Virtual Tenancy (with phone service) Y \$ 198.00 \$ 204.00 2.9% NBN (per month) Y \$ 46.00 \$ 47.00 2.1%	Kingfisher Room - Half Day	Y	\$	64.00	\$	66.00	3.0%
Office Space Y \$ 64.00 \$ 66.00 3.0% Projector Hire Y \$ 55.00 \$ 55.00 0.0% Training Room - Full Day Y \$ 213.00 \$ 219.00 2.7% Training Room - Half Day Y \$ 152.00 \$ 157.00 3.2% Training Room - Half Day (incubator tenant rate) Y \$ 106.00 \$ 109.00 2.8% Training Room - Half Day (incubator tenant rate) Y \$ 76.00 \$ 78.00 2.6% Virtual Tenancy (no phone service) Y \$ 151.00 \$ 155.00 2.6% Virtual Tenancy (with phone service) Y \$ 198.00 \$ 204.00 2.9% NBN (per month) Y \$ 46.00 \$ 47.00 2.1%	Meeting Room - Full Day	Y	\$	114.00	\$	117.00	2.6%
Projector Hire Y \$ 55.00 \$ 55.00 0.0% Training Room - Full Day Y \$ 213.00 \$ 219.00 2.7% Training Room - Half Day Y \$ 152.00 \$ 157.00 3.2% Training Room - Half Day (incubator tenant rate) Y \$ 106.00 \$ 109.00 2.8% Training Room - Half Day (incubator tenant rate) Y \$ 76.00 \$ 78.00 2.6% Virtual Tenancy (no phone service) Y \$ 151.00 \$ 155.00 2.6% Virtual Tenancy (with phone service) Y \$ 198.00 \$ 204.00 2.9% NBN (per month) Y \$ 46.00 \$ 47.00 2.1%	Meeting Room - Half Day	Y	\$	64.00	\$	66.00	3.0%
Training Room - Full DayY\$213.00\$219.002.7%Training Room - Half DayY\$152.00\$157.003.2%Training Room - Full Day (incubator tenant rate)Y\$106.00\$109.002.8%Training Room - Half Day (incubator tenant rate)Y\$76.00\$78.002.6%Virtual Tenancy (no phone service)Y\$151.00\$155.002.6%Virtual Tenancy (with phone service)Y\$198.00\$204.002.9%NBN (per month)Y\$46.00\$47.002.1%	Office Space	Y	\$	64.00	\$	66.00	3.0%
Training Room - Half Day Y \$ 152.00 \$ 157.00 3.2% Training Room - Full Day (incubator tenant rate) Y \$ 106.00 \$ 109.00 2.8% Training Room - Half Day (incubator tenant rate) Y \$ 76.00 \$ 78.00 2.6% Virtual Tenancy (no phone service) Y \$ 151.00 \$ 155.00 2.6% Virtual Tenancy (with phone service) Y \$ 198.00 \$ 204.00 2.9% NBN (per month) Y \$ 46.00 \$ 47.00 2.1%	Projector Hire	Y	\$	55.00	\$	55.00	0.0%
Training Room - Full Day (incubator tenant rate) Y \$ 106.00 \$ 109.00 2.8% Training Room - Half Day (incubator tenant rate) Y \$ 76.00 \$ 78.00 2.6% Virtual Tenancy (no phone service) Y \$ 151.00 \$ 155.00 2.6% Virtual Tenancy (with phone service) Y \$ 198.00 \$ 204.00 2.9% NBN (per month) Y \$ 46.00 \$ 47.00 2.1%	Training Room - Full Day	Y	\$	213.00	\$	219.00	2.7%
Training Room - Half Day (incubator tenant rate) Y \$ 76.00 \$ 78.00 2.6% Virtual Tenancy (no phone service) Y \$ 151.00 \$ 155.00 2.6% Virtual Tenancy (with phone service) Y \$ 198.00 \$ 204.00 2.9% NBN (per month) Y \$ 46.00 \$ 47.00 2.1%	Training Room - Half Day	Y	\$	152.00	\$	157.00	3.2%
Virtual Tenancy (no phone service) Y \$ 151.00 \$ 155.00 2.6% Virtual Tenancy (with phone service) Y \$ 198.00 \$ 204.00 2.9% NBN (per month) Y \$ 46.00 \$ 47.00 2.1%	Training Room - Full Day (incubator tenant rate)	Y	\$	106.00	\$	109.00	2.8%
Virtual Tenancy (no phone service) Y \$ 151.00 \$ 155.00 2.6% Virtual Tenancy (with phone service) Y \$ 198.00 \$ 204.00 2.9% NBN (per month) Y \$ 46.00 \$ 47.00 2.1%	Training Room - Half Day (incubator tenant rate)	Y	\$	76.00	\$	78.00	2.6%
Virtual Tenancy (with phone service) Y \$ 198.00 \$ 204.00 2.9% NBN (per month) Y \$ 46.00 \$ 47.00 2.1%		Y					
NBN (per month) Y \$ 46.00 \$ 47.00 2.1%		Y			-		
			-				
	Photocopying/Scanning	Y	· ·	Cost + GST		Cost + GST	-

Description of Fees and Charges	GST Y/N	2	018/2019 Fee Inc GST		2019/2020 Fee Inc GST	Variance (%)
BUSINESS CENTRE - Regional Sponsored Migration Scheme						
Processing of Regional Sponsored Migration Visa	Y	\$	-	\$	715.00	
CHILDREN AND YOUTH SERVICES						
ACE College	Y		s per lease	A	As per lease	-
			igreement		agreement	
GV Calisthenics	Y		s per lease	ŀ	As per lease	-
Nerdmaina	N	\$	igreement 10.00	\$	agreement 10.00	0.0%
Carnevil	N	\$	10.00	\$	10.00	0.0%
CHILDREN AND YOUTH SERVICES - (\$100 bond required upon collection of		Ŷ	10100	Ŷ	10100	010/0
Riverside - half day	N	\$	38.00	\$	40.00	5.0%
Riverside - full day	Ν	\$	76.00	\$	79.00	3.8%
CHILDREN AND YOUTH SERVICES - Best Start Levies						
Encouraging Language Development in Early Childhood Settings	Ν	\$	200.00	\$	195.00	(2.6%)
Integrated Practice training	Ν	\$	270.00	\$	270.00	0.0%
CHILDREN AND YOUTH SERVICES - Family Day Care						
Educator Levy	Ν	\$	19.50	\$	20.00	2.5%
Parent levy	N	\$	21.50	\$	22.00	2.3%
CHILDREN AND YOUTH SERVICES - Kindergarten						
Pre-Kinder Term Fees (1 July 2019 to 31 December 2019)	N	\$	160.00	\$	170.00	5.9%
Pre-Kinder Term Fees (1 January 2020 to 30 June 2020)	N	\$	170.00	\$	180.00	5.6%
Kindergarten Fees (1 July 2019 to 31 December 2019)	N	\$ \$	365.00	\$	375.00	2.7%
Kindergarten Fees (1 January 2020 to 30 June 2020) CHILDREN AND YOUTH SERVICES - Long Day Care Centres - Effective 1 July	N	Ş	375.00	\$	394.00	4.8%
Daily (full day)	2018 N	\$	107.00	\$	112.00	4.5%
CHILDREN AND YOUTH SERVICES - Occasional Care - Effective 1 July 2018		Ŷ	107.00	Ŷ	112.00	4.370
Nancy Vibert Occasional Care - 1 Child (per day)	N	\$	107.00	\$	112.00	4.5%
Occasional Care (CCS) (Per Hour)	N	\$	10.50			4.5%
Rural Occasional Care - 5 hour session	Ν	\$	35.00	\$	38.00	7.9%
Aquamoves Occasional Care - Member - 1 Child (per hour)	Ν	\$	7.00	\$	7.00	0.0%
Aquamoves Occasional Care - Non Member - 1 Child (per hour)	Ν	\$	8.00	\$	8.00	0.0%
Aquamoves Occasional Care - Genuine Occasional Care 1 Child (per hour)	Ν	\$	10.50	\$	11.00	4.5%
CORPORATE SERVICES - Provision of Information						
Copy of current or one previous year rates notice - Mail out of invoice (pick	Y	\$	16.00	\$	16.50	3.0%
up/email/electronic copy of current notice is free of charge)		Ŧ	20.00	Ŧ	-0.00	
Copy of any other rate notice (per rating year - available for seven (7) years	Y	\$	43.00	\$	44.00	2.3%
prior to the previous rating year)			45.00	~	45.00	0.00/
Dishonoured Payment Administration Fee (per search per rates	N	\$	15.00	\$	15.00	0.0%
Debt Collection legal fees passed on to ratepayers	Y	COS	of GST	C	ost inclusive of GST	-
Land Information Certificate - Guaranteed 24 Hr. turnaround (per rates assessment includes standard application fee)	Y	\$	88.00	\$	89.00	1.1%
Property Information Archive Search (per search per rates assessment)	Y	\$	75.50	\$	76.00	0.7%
Property Sales Register (per two calendar months)	<u>ү</u>	\$	86.50	ې \$	87.00	0.6%
	•	7	30.30	Ŷ	07.00	0.075

Description of Fees and Charges	GST		2018/2019		2019/2020	Variance
	Y/N		Fee		Fee	(%)
HEALTH - Registered Premises			Inc GST		Inc GST	
Food Company Certificates	Y	\$	42.90	\$	41.00	(4.6%)
Food Sampling	Y		Cost + GST	· ·	Cost + GST	(4.070)
Follow Up Food Sampling Non-Compliance	Y		$\frac{COST + GST}{COST + GST}$		Cost + GST	
Food Premises Class 1 - annual registration base fee. Class 1 food premises						notentially
hazardous food that is served to venerable groups, such as hospitals, child			-		-	
care facilities such as nursing homes and hostels.			25 providing	1011	g day care a	na agea
Annual Registration - Class 1	N	\$	640.00	\$	660.00	3.0%
Fee per employee > 5 - Class 1	N	ې \$	24.00	ې \$	25.00	4.0%
Maximum Fee - Class 1	N	ہ \$	4,580.00	ڊ \$	4,720.00	3.0%
Food Premises Class 2 - annual registration base fee. Class 1 food premises					,	
unpackaged potentially hazardous foods which need correct temperatures					•	-
includes restaurants, fast food outlets, pubs, caterers, delicatessens, super			-			
manufacturers.	IIIIdi Ke	LS VV		3561	is, cales allu	most
	NI	<u>د</u>	640.00	ć	660.00	2.00/
Annual Registration - Class 2	N	\$ \$	640.00	\$ \$	660.00	3.0%
Fee per employee > 5 - Class 2 Maximum Fee - Class 2	N		24.00		25.00	4.0%
	N	\$	4,580.00	\$	4,720.00	3.0%
Food and Accommodation (B&Bs and accommodation establishments with	^I N	\$	345.00	\$	360.00	4.2%
breakfast only) - Class 2		~	220.00	ć	220.00	2.00/
breakfast only) - Class 2 Food Vehicle - Class 2	N	\$	320.00	\$	330.00	3.0%
breakfast only) - Class 2 Food Vehicle - Class 2 Food Premises Not for Profit Body/Community Group - Class 2	N N	\$	320.00	\$	330.00	3.0%
breakfast only) - Class 2 Food Vehicle - Class 2 Food Premises Not for Profit Body/Community Group - Class 2 Food Premises Class 3 - annual registration base fee. Class 3 food premises	N N are the	\$ ose	320.00 whose activ	\$ vities	330.00 s involve the	3.0% supply or
breakfast only) - Class 2 Food Vehicle - Class 2 Food Premises Not for Profit Body/Community Group - Class 2 Food Premises Class 3 - annual registration base fee. Class 3 food premises handling of unpackaged low risk foods or the sale of pre-packaged potentia	N N are the ally haz	\$ ose ardo	320.00 whose activ ous foods. T	\$ rities his i	330.00 s involve the includes con	3.0% supply or venience
breakfast only) - Class 2 Food Vehicle - Class 2 Food Premises Not for Profit Body/Community Group - Class 2 Food Premises Class 3 - annual registration base fee. Class 3 food premises handling of unpackaged low risk foods or the sale of pre-packaged potential stores selling this type of food only, wholesalers distributing pre-packaged	N N are the ally haz	\$ ose ardo	320.00 whose activ ous foods. T	\$ rities his i	330.00 s involve the includes con	3.0% supply or venience
breakfast only) - Class 2 Food Vehicle - Class 2 Food Premises Not for Profit Body/Community Group - Class 2 Food Premises Class 3 - annual registration base fee. Class 3 food premises handling of unpackaged low risk foods or the sale of pre-packaged potential stores selling this type of food only, wholesalers distributing pre-packaged fruit/vegetables only.	N N are tho ally haz foods,	\$ ose ardo fruit	320.00 whose activ ous foods. T t and vegeta	\$ rities his i able	330.00 s involve the includes con shops sellin	3.0% supply or venience g cut
breakfast only) - Class 2 Food Vehicle - Class 2 Food Premises Not for Profit Body/Community Group - Class 2 Food Premises Class 3 - annual registration base fee. Class 3 food premises handling of unpackaged low risk foods or the sale of pre-packaged potentia stores selling this type of food only, wholesalers distributing pre-packaged fruit/vegetables only. Annual Registration - Class 3	N are tho ally haz foods, N	\$ ose ardo fruit \$	320.00 whose activ bus foods. T t and vegeta 235.00	\$ rities his i able \$	330.00 s involve the includes con shops sellin 245.00	3.0% supply or venience g cut 4.1%
breakfast only) - Class 2 Food Vehicle - Class 2 Food Premises Not for Profit Body/Community Group - Class 2 Food Premises Class 3 - annual registration base fee. Class 3 food premises handling of unpackaged low risk foods or the sale of pre-packaged potentia stores selling this type of food only, wholesalers distributing pre-packaged fruit/vegetables only. Annual Registration - Class 3 Fee per employee >5 - Class 3	N are tho ally haz foods, N N	\$ ose ardo fruit	320.00 whose activ ous foods. T t and vegeta	\$ rities his i able	330.00 s involve the includes con shops sellin	3.0% supply or venience g cut
breakfast only) - Class 2 Food Vehicle - Class 2 Food Premises Not for Profit Body/Community Group - Class 2 Food Premises Class 3 - annual registration base fee. Class 3 food premises handling of unpackaged low risk foods or the sale of pre-packaged potentia stores selling this type of food only, wholesalers distributing pre-packaged fruit/vegetables only. Annual Registration - Class 3 Fee per employee >5 - Class 3 Food and Accommodation (B&Bs and accommodation establishments with	N are tho ally haz foods, N N	\$ ose ardo fruit \$	320.00 whose activ bus foods. T t and vegeta 235.00	\$ rities his i able \$ \$	330.00 s involve the includes con shops sellin 245.00	3.0% supply or venience g cut 4.1%
breakfast only) - Class 2 Food Vehicle - Class 2 Food Premises Not for Profit Body/Community Group - Class 2 Food Premises Class 3 - annual registration base fee. Class 3 food premises handling of unpackaged low risk foods or the sale of pre-packaged potentia stores selling this type of food only, wholesalers distributing pre-packaged fruit/vegetables only. Annual Registration - Class 3 Fee per employee >5 - Class 3 Food and Accommodation (B&Bs and accommodation establishments with breakfast only) - Class 3	N are tho ally haz foods, N N	\$ ose ardo fruit \$ \$ \$	320.00 whose activ bus foods. T t and vegeta 235.00 23.00 345.00	\$ his i able \$ \$ \$	330.00 s involve the includes con shops sellin 245.00 24.00 360.00	3.0% supply or venience g cut 4.1% 4.2% 4.2%
breakfast only) - Class 2 Food Vehicle - Class 2 Food Premises Not for Profit Body/Community Group - Class 2 Food Premises Class 3 - annual registration base fee. Class 3 food premises handling of unpackaged low risk foods or the sale of pre-packaged potentia stores selling this type of food only, wholesalers distributing pre-packaged fruit/vegetables only. Annual Registration - Class 3 Fee per employee >5 - Class 3 Food and Accommodation (B&Bs and accommodation establishments with breakfast only) - Class 3 Food Vehicle - Class 3	N are tho ally haz foods, N N N	\$ ose ardo fruit \$ \$ \$ \$	320.00 whose activ ous foods. T t and vegeta 235.00 23.00 345.00 235.00	\$ his i able \$ \$ \$ \$	330.00 s involve the includes con shops sellin 245.00 24.00 360.00 245.00	3.0% supply or venience g cut 4.1% 4.2% 4.2% 4.1%
breakfast only) - Class 2 Food Vehicle - Class 2 Food Premises Not for Profit Body/Community Group - Class 2 Food Premises Class 3 - annual registration base fee. Class 3 food premises handling of unpackaged low risk foods or the sale of pre-packaged potentia stores selling this type of food only, wholesalers distributing pre-packaged fruit/vegetables only. Annual Registration - Class 3 Fee per employee >5 - Class 3 Food and Accommodation (B&Bs and accommodation establishments with breakfast only) - Class 3 Food Vehicle - Class 3 Food Premises Not for Profit Body/Community Group - Class 3	N are tho ally haz foods, N N	\$ ose ardo fruit \$ \$ \$	320.00 whose activ bus foods. T t and vegeta 235.00 23.00 345.00	\$ his i able \$ \$ \$	330.00 s involve the includes con shops sellin 245.00 24.00 360.00	3.0% supply or venience g cut 4.1% 4.2% 4.2%
breakfast only) - Class 2 Food Vehicle - Class 2 Food Premises Not for Profit Body/Community Group - Class 2 Food Premises Class 3 - annual registration base fee. Class 3 food premises handling of unpackaged low risk foods or the sale of pre-packaged potentia stores selling this type of food only, wholesalers distributing pre-packaged fruit/vegetables only. Annual Registration - Class 3 Fee per employee >5 - Class 3 Food and Accommodation (B&Bs and accommodation establishments with breakfast only) - Class 3 Food Vehicle - Class 3 Food Premises Not for Profit Body/Community Group - Class 3 HEALTH - Transfers	N are tho ally haz foods, N N N N	\$ ose ardo fruit \$ \$ \$ \$ \$	320.00 whose activ bus foods. T t and vegeta 235.00 23.00 345.00 235.00 125.00	\$ rities his i able \$ \$ \$ \$	330.00 s involve the includes con shops sellin 245.00 24.00 360.00 245.00 130.00	3.0% supply or venience g cut 4.1% 4.2% 4.2% 4.2% 4.2%
breakfast only) - Class 2 Food Vehicle - Class 2 Food Premises Not for Profit Body/Community Group - Class 2 Food Premises Class 3 - annual registration base fee. Class 3 food premises handling of unpackaged low risk foods or the sale of pre-packaged potentia stores selling this type of food only, wholesalers distributing pre-packaged fruit/vegetables only. Annual Registration - Class 3 Fee per employee >5 - Class 3 Food and Accommodation (B&Bs and accommodation establishments with breakfast only) - Class 3 Food Vehicle - Class 3 Food Premises Not for Profit Body/Community Group - Class 3 HEALTH - Transfers Transfer Inspection Fee - Food premises Class 1 and 2	N are tho ally haz foods, N N N N N N	\$ ose ardo fruit \$ \$ \$ \$ \$ \$ \$ \$ \$	320.00 whose activ bus foods. T t and vegeta 235.00 235.00 345.00 125.00 325.00	\$ rities his i able \$ \$ \$ \$ \$ \$	330.00 s involve the includes con shops sellin 245.00 24.00 360.00 245.00 130.00 340.00	3.0% supply or venience g cut 4.1% 4.2% 4.2% 4.2% 4.1% 3.8%
breakfast only) - Class 2 Food Vehicle - Class 2 Food Premises Not for Profit Body/Community Group - Class 2 Food Premises Class 3 - annual registration base fee. Class 3 food premises handling of unpackaged low risk foods or the sale of pre-packaged potentia stores selling this type of food only, wholesalers distributing pre-packaged fruit/vegetables only. Annual Registration - Class 3 Fee per employee >5 - Class 3 Food and Accommodation (B&Bs and accommodation establishments with breakfast only) - Class 3 Food Vehicle - Class 3 Food Vehicle - Class 3 Food Premises Not for Profit Body/Community Group - Class 3 HEALTH - Transfers Transfer Inspection Fee - Food premises Class 1 and 2 Transfer Inspection Fee - Food premises FSP exempt	N are tho ally haz foods, N N N N N N N	\$ pse ardo fruit \$ \$ \$ \$ \$ \$ \$ \$ \$ \$ \$ \$ \$ \$ \$ \$ \$ \$ \$	320.00 whose activ bus foods. T t and vegeta 235.00 235.00 235.00 125.00 325.00 114.00	\$ ities his i able \$ \$ \$ \$ \$ \$ \$ \$	330.00 s involve the includes con shops sellin 245.00 24.00 360.00 245.00 130.00 340.00 120.00	3.0% supply or venience g cut 4.1% 4.2% 4.2% 4.2% 4.2% 4.2% 4.4% 5.0%
breakfast only) - Class 2 Food Vehicle - Class 2 Food Premises Not for Profit Body/Community Group - Class 2 Food Premises Class 3 - annual registration base fee. Class 3 food premises handling of unpackaged low risk foods or the sale of pre-packaged potentia stores selling this type of food only, wholesalers distributing pre-packaged fruit/vegetables only. Annual Registration - Class 3 Fee per employee >5 - Class 3 Food and Accommodation (B&Bs and accommodation establishments with breakfast only) - Class 3 Food Vehicle - Class 3 Food Vehicle - Class 3 Food Premises Not for Profit Body/Community Group - Class 3 HEALTH - Transfers Transfer Inspection Fee - Food premises Class 1 and 2 Transfer Inspection Fee - Food premises FSP exempt Transfer Inspection Fee - Health premises	N N are tho ally haz foods, N N N N N N N N	\$ pse ardo fruit \$ \$ \$ \$ \$ \$ \$ \$ \$ \$ \$ \$ \$ \$ \$ \$ \$ \$ \$	320.00 whose activ bus foods. T t and vegeta 235.00 23.00 345.00 125.00 325.00 114.00 114.00	\$ ities his i able \$ \$ \$ \$ \$ \$ \$ \$ \$ \$	330.00 s involve the includes con shops sellin 245.00 24.00 360.00 245.00 130.00 340.00 120.00	3.0% supply or venience g cut 4.1% 4.2% 4.2% 4.2% 4.2% 4.4% 5.0% 5.0%
breakfast only) - Class 2 Food Vehicle - Class 2 Food Premises Not for Profit Body/Community Group - Class 2 Food Premises Class 3 - annual registration base fee. Class 3 food premises handling of unpackaged low risk foods or the sale of pre-packaged potentia stores selling this type of food only, wholesalers distributing pre-packaged fruit/vegetables only. Annual Registration - Class 3 Fee per employee >5 - Class 3 Food and Accommodation (B&Bs and accommodation establishments with breakfast only) - Class 3 Food Vehicle - Class 3 Food Vehicle - Class 3 Food Premises Not for Profit Body/Community Group - Class 3 HEALTH - Transfers Transfer Inspection Fee - Food premises Class 1 and 2 Transfer Inspection Fee - Food premises FSP exempt Transfer Inspection Fee - Health premises Transfer of Registration Certificate (Food and Health)	N are tho ally haz foods, N N N N N N N	\$ pse ardo fruit \$ \$ \$ \$ \$ \$ \$ \$ \$ \$ \$ \$ \$ \$ \$ \$ \$ \$ \$	320.00 whose activ bus foods. T t and vegeta 235.00 23.00 345.00 235.00 125.00 125.00 114.00 54.00	\$ itities ihis i able \$ \$ \$ \$ \$ \$ \$ \$ \$ \$ \$ \$ \$ \$ \$ \$ \$ \$ \$	330.00 s involve the includes con shops sellin 245.00 24.00 360.00 245.00 130.00 245.00 130.00 120.00 120.00 56.00	3.0% supply or venience g cut 4.1% 4.2% 4.2% 4.2% 4.2% 4.4% 5.0% 5.0% 3.6%
breakfast only) - Class 2 Food Vehicle - Class 2 Food Premises Not for Profit Body/Community Group - Class 2 Food Premises Class 3 - annual registration base fee. Class 3 food premises handling of unpackaged low risk foods or the sale of pre-packaged potentia stores selling this type of food only, wholesalers distributing pre-packaged fruit/vegetables only. Annual Registration - Class 3 Fee per employee >5 - Class 3 Food and Accommodation (B&Bs and accommodation establishments with breakfast only) - Class 3 Food Vehicle - Class 3 Food Vehicle - Class 3 Food Premises Not for Profit Body/Community Group - Class 3 HEALTH - Transfers Transfer Inspection Fee - Food premises Class 1 and 2 Transfer Inspection Fee - Food premises FSP exempt Transfer Inspection Fee - Health premises Transfer of Registration Certificate (Food and Health) Transfer Inspection Fee - Caravan Park	N N are tho ally haz foods, N N N N N N N N N N N N N	\$ pse ardo fruit \$ \$ \$ \$ \$ \$ \$ \$ \$ \$ \$ \$ \$ \$ \$ \$ \$ \$ \$	320.00 whose activ bus foods. T t and vegeta 235.00 23.00 345.00 235.00 125.00 125.00 114.00 114.00 54.00 440.00	\$ his i able \$ \$ \$ \$ \$ \$ \$ \$ \$ \$ \$ \$ \$ \$ \$ \$ \$ \$ \$	330.00 s involve the includes con shops sellin 245.00 24.00 360.00 245.00 130.00 340.00 120.00 120.00 56.00 340.00	3.0% supply or venience g cut 4.1% 4.2% 4.2% 4.2% 4.2% 4.4% 5.0% 5.0%
breakfast only) - Class 2 Food Vehicle - Class 2 Food Premises Not for Profit Body/Community Group - Class 2 Food Premises Class 3 - annual registration base fee. Class 3 food premises handling of unpackaged low risk foods or the sale of pre-packaged potentia stores selling this type of food only, wholesalers distributing pre-packaged fruit/vegetables only. Annual Registration - Class 3 Fee per employee >5 - Class 3 Food and Accommodation (B&Bs and accommodation establishments with breakfast only) - Class 3 Food Vehicle - Class 3 Food Vehicle - Class 3 Food Premises Not for Profit Body/Community Group - Class 3 HEALTH - Transfers Transfer Inspection Fee - Food premises Class 1 and 2 Transfer Inspection Fee - Food premises FSP exempt Transfer Inspection Fee - Health premises Transfer Inspection Fee - Caravan Park Health - Transfer of registration Certificate - CP	N are tho ally haz foods, N N N N N N N N N N	\$ pse ardo fruit \$ \$ \$ \$ \$ \$ \$ \$ \$ \$ \$ \$ \$ \$ \$ \$ \$ \$ \$	320.00 whose activ bus foods. T t and vegeta 235.00 23.00 345.00 235.00 125.00 125.00 114.00 54.00	\$ his i able \$ \$ \$ \$ \$ \$ \$ \$ \$ \$ \$ \$ \$ \$ \$ \$ \$ \$ \$	330.00 s involve the includes con shops sellin 245.00 24.00 360.00 245.00 130.00 245.00 130.00 120.00 120.00 56.00	3.0% supply or venience g cut 4.1% 4.2% 4.2% 4.2% 4.2% 4.4% 5.0% 5.0% 3.6%
breakfast only) - Class 2 Food Vehicle - Class 2 Food Premises Not for Profit Body/Community Group - Class 2 Food Premises Class 3 - annual registration base fee. Class 3 food premises handling of unpackaged low risk foods or the sale of pre-packaged potentia stores selling this type of food only, wholesalers distributing pre-packaged fruit/vegetables only. Annual Registration - Class 3 Fee per employee >5 - Class 3 Food and Accommodation (B&Bs and accommodation establishments with breakfast only) - Class 3 Food Vehicle - Class 3 Food Vehicle - Class 3 Food Premises Not for Profit Body/Community Group - Class 3 HEALTH - Transfers Transfer Inspection Fee - Food premises Class 1 and 2 Transfer Inspection Fee - Food premises FSP exempt Transfer Inspection Fee - Health premises Transfer Inspection Fee - Caravan Park Health - Transfer of registration Certificate (Food and Health) Transfer Inspection Fee - Caravan Park Health - Transfer of registration Certificate - CP HEALTH - Food Act	N N are tho ally haz foods, N N N N N N N N N N N N N N N	\$ pse ardo fruit \$ \$ \$ \$ \$ \$ \$ \$ \$ \$ \$ \$ \$ \$ \$ \$ \$ \$ \$	320.00 whose activ bus foods. T t and vegeta 235.00 23.00 345.00 235.00 125.00 125.00 114.00 54.00 440.00 5 Fee Units	\$ ihis i able \$ \$ \$ \$ \$ \$ \$ \$ \$ \$ \$ \$ \$ \$ \$ \$ \$ \$ \$	330.00 s involve the includes con shops sellin 245.00 24.00 360.00 245.00 130.00 340.00 120.00 56.00 340.00 5 Fee Units	3.0% supply or venience g cut 4.1% 4.2% 4.2% 4.2% 4.2% 4.4% 5.0% 5.0% 3.6%
breakfast only) - Class 2 Food Vehicle - Class 2 Food Premises Not for Profit Body/Community Group - Class 2 Food Premises Class 3 - annual registration base fee. Class 3 food premises handling of unpackaged low risk foods or the sale of pre-packaged potentia stores selling this type of food only, wholesalers distributing pre-packaged fruit/vegetables only. Annual Registration - Class 3 Fee per employee >5 - Class 3 Food and Accommodation (B&Bs and accommodation establishments with breakfast only) - Class 3 Food Vehicle - Class 3 Food Vehicle - Class 3 Food Premises Not for Profit Body/Community Group - Class 3 HEALTH - Transfers Transfer Inspection Fee - Food premises Class 1 and 2 Transfer Inspection Fee - Food premises FSP exempt Transfer Inspection Fee - Health premises Transfer of Registration Certificate (Food and Health) Transfer Inspection Fee - Caravan Park Health - Transfer of registration Certificate - CP HEALTH - Food Act Non-compliance inspections	N N are tho ally haz foods, N N N N N N N N N N N N N	\$ pse ardo fruit \$ \$ \$ \$ \$ \$ \$ \$ \$ \$ \$ \$ \$ \$ \$ \$ \$ \$ \$	320.00 whose activ bus foods. T t and vegeta 235.00 23.00 345.00 235.00 125.00 325.00 114.00 114.00 54.00 440.00	\$ his i able \$ \$ \$ \$ \$ \$ \$ \$ \$ \$ \$ \$ \$ \$ \$ \$ \$ \$ \$	330.00 s involve the includes con shops sellin 245.00 24.00 360.00 245.00 130.00 340.00 120.00 120.00 56.00 340.00	3.0% supply or venience g cut 4.1% 4.2% 4.2% 4.2% 4.2% 4.4% 5.0% 5.0% 3.6%
breakfast only) - Class 2 Food Vehicle - Class 2 Food Premises Not for Profit Body/Community Group - Class 2 Food Premises Class 3 - annual registration base fee. Class 3 food premises handling of unpackaged low risk foods or the sale of pre-packaged potentia stores selling this type of food only, wholesalers distributing pre-packaged fruit/vegetables only. Annual Registration - Class 3 Fee per employee >5 - Class 3 Food and Accommodation (B&Bs and accommodation establishments with breakfast only) - Class 3 Food Vehicle - Class 3 Food Vehicle - Class 3 Food Premises Not for Profit Body/Community Group - Class 3 HEALTH - Transfers Transfer Inspection Fee - Food premises Class 1 and 2 Transfer Inspection Fee - Food premises FSP exempt Transfer Inspection Fee - Health premises Transfer Inspection Fee - Caravan Park Health - Transfer of registration Certificate (Food and Health) Transfer Inspection Fee - Caravan Park Health - Transfer of registration Certificate - CP HEALTH - Food Act Non-compliance inspections HEALTH - Health Act	N N are tho ally haz foods, N N N N N N N N N N N N N N N N N	\$ pse ardo fruit \$ \$ \$ \$ \$ \$ \$ \$ \$ \$ \$ \$ \$ \$ \$ \$ \$ \$ \$	320.00 whose activ bus foods. T t and vegeta 235.00 23.00 345.00 235.00 125.00 125.00 114.00 54.00 440.00 5 Fee Units 234.00	\$ his i able \$ \$ \$ \$ \$ \$ \$ \$ \$ \$ \$ \$ \$ \$ \$ \$ \$ \$ \$	330.00 s involve the includes con shops sellin 245.00 24.00 360.00 245.00 130.00 120.00 120.00 56.00 340.00 56.00 340.00 56.00	3.0% supply or venience g cut 4.1% 4.2% 4.2% 4.2% 4.2% 4.2% 5.0% 5.0% 5.0% 3.6% (29.4%) -
breakfast only) - Class 2 Food Vehicle - Class 2 Food Premises Not for Profit Body/Community Group - Class 2 Food Premises Class 3 - annual registration base fee. Class 3 food premises handling of unpackaged low risk foods or the sale of pre-packaged potentia stores selling this type of food only, wholesalers distributing pre-packaged fruit/vegetables only. Annual Registration - Class 3 Fee per employee >5 - Class 3 Food and Accommodation (B&Bs and accommodation establishments with breakfast only) - Class 3 Food Vehicle - Class 3 Food Vehicle - Class 3 Food Premises Not for Profit Body/Community Group - Class 3 HEALTH - Transfers Transfer Inspection Fee - Food premises Class 1 and 2 Transfer Inspection Fee - Food premises FSP exempt Transfer Inspection Fee - Health premises Transfer Inspection Fee - Caravan Park Health - Transfer of registration Certificate (Food and Health) Transfer Inspection Fee - Caravan Park Health - Transfer of registration Certificate - CP HEALTH - Food Act Non-compliance inspections HEALTH - Health Act Health Premises, Beauty Parlour, Tattooist	N N are tho ally haz foods, N N N N N N N N N N N N N N N N N N N	\$ ose ardo fruit \$ \$ \$ \$ \$ \$ \$ \$ \$ \$ \$ \$ \$ \$ \$ \$ \$ \$ \$	320.00 whose activ bus foods. T t and vegeta 235.00 23.00 345.00 235.00 125.00 114.00 54.00 440.00 5 Fee Units 234.00 125.00	\$ ihis i able \$ \$ \$ \$ \$ \$ \$ \$ \$ \$ \$ \$ \$ \$ \$ \$ \$ \$ \$	330.00 s involve the includes con shops sellin 245.00 245.00 360.00 245.00 130.00 120.00 120.00 56.00 340.00 56.00 340.00 5 Fee Units 245.00	3.0% supply or venience g cut 4.1% 4.2% 4.2% 4.2% 4.2% 4.2% 4.2% 5.0% 5.0% 5.0% 5.0% 3.6% (29.4%) -
breakfast only) - Class 2 Food Vehicle - Class 2 Food Premises Not for Profit Body/Community Group - Class 2 Food Premises Class 3 - annual registration base fee. Class 3 food premises handling of unpackaged low risk foods or the sale of pre-packaged potentia stores selling this type of food only, wholesalers distributing pre-packaged fruit/vegetables only. Annual Registration - Class 3 Fee per employee >5 - Class 3 Food and Accommodation (B&Bs and accommodation establishments with breakfast only) - Class 3 Food Vehicle - Class 3 Food Vehicle - Class 3 Food Premises Not for Profit Body/Community Group - Class 3 HEALTH - Transfers Transfer Inspection Fee - Food premises Class 1 and 2 Transfer Inspection Fee - Food premises FSP exempt Transfer Inspection Fee - Health premises Transfer Inspection Fee - Caravan Park Health - Transfer of registration Certificate (Food and Health) Transfer Inspection Fee - Caravan Park Health - Transfer of registration Certificate - CP HEALTH - Food Act Non-compliance inspections HEALTH - Health Act Health Premises, Beauty Parlour, Tattooist Prescribed Accommodation only - (more than 5 people accommodated)	N N are tho ally haz foods, n N N N N N N N N N N N N N N N N N N	\$ pse ardo fruit \$ \$ \$ \$ \$ \$ \$ \$ \$ \$ \$ \$ \$	320.00 whose activ bus foods. T t and vegeta 235.00 235.00 345.00 235.00 125.00 114.00 54.00 440.00 5 Fee Units 234.00 125.00 235.00	\$ his i able \$ \$ \$ \$ \$ \$ \$ \$ \$ \$ \$ \$ \$ \$ \$ \$ \$ \$ \$	330.00 s involve the includes con shops sellin 245.00 245.00 360.00 245.00 130.00 120.00 120.00 56.00 340.00 56.00 340.00 56.00 340.00 57 Eee Units 245.00	3.0% supply or venience g cut 4.1% 4.2% 4.2% 4.2% 4.2% 4.2% 4.2% 5.0% 5.0% 5.0% 5.0% 3.6% (29.4%) - - - - - - - - - - - - - - - - - - -
breakfast only) - Class 2 Food Vehicle - Class 2 Food Premises Not for Profit Body/Community Group - Class 2 Food Premises Class 3 - annual registration base fee. Class 3 food premises handling of unpackaged low risk foods or the sale of pre-packaged potentia stores selling this type of food only, wholesalers distributing pre-packaged fruit/vegetables only. Annual Registration - Class 3 Fee per employee >5 - Class 3 Food and Accommodation (B&Bs and accommodation establishments with breakfast only) - Class 3 Food Vehicle - Class 3 Food Vehicle - Class 3 Food Premises Not for Profit Body/Community Group - Class 3 HEALTH - Transfers Transfer Inspection Fee - Food premises Class 1 and 2 Transfer Inspection Fee - Food premises FSP exempt Transfer Inspection Fee - Health premises Transfer Inspection Fee - Caravan Park Health - Transfer of registration Certificate (Food and Health) Transfer Inspection Fee - Caravan Park Health - Transfer of registration Certificate - CP HEALTH - Food Act Non-compliance inspections HEALTH - Health Act Health Premises, Beauty Parlour, Tattooist	N N are tho ally haz foods, N N N N N N N N N N N N N N N N N N N	\$ ose ardo fruit \$ \$ \$ \$ \$ \$ \$ \$ \$ \$ \$ \$ \$ \$ \$ \$ \$ \$ \$	320.00 whose activ bus foods. T t and vegeta 235.00 23.00 345.00 235.00 125.00 114.00 54.00 440.00 5 Fee Units 234.00 125.00	\$ ihis i able \$ \$ \$ \$ \$ \$ \$ \$ \$ \$ \$ \$ \$ \$ \$ \$ \$ \$ \$	330.00 s involve the includes con shops sellin 245.00 245.00 360.00 245.00 130.00 120.00 120.00 56.00 340.00 56.00 340.00 5 Fee Units 245.00	3.0% supply or venience g cut 4.1% 4.2% 4.2% 4.2% 4.2% 4.2% 4.2% 5.0% 5.0% 5.0% 5.0% 3.6% (29.4%) -
breakfast only) - Class 2 Food Vehicle - Class 2 Food Premises Not for Profit Body/Community Group - Class 2 Food Premises Class 3 - annual registration base fee. Class 3 food premises handling of unpackaged low risk foods or the sale of pre-packaged potentia stores selling this type of food only, wholesalers distributing pre-packaged fruit/vegetables only. Annual Registration - Class 3 Fee per employee >5 - Class 3 Food and Accommodation (B&Bs and accommodation establishments with breakfast only) - Class 3 Food Vehicle - Class 3 Food Vehicle - Class 3 Food Premises Not for Profit Body/Community Group - Class 3 HEALTH - Transfers Transfer Inspection Fee - Food premises Class 1 and 2 Transfer Inspection Fee - Food premises FSP exempt Transfer Inspection Fee - Health premises Transfer Inspection Fee - Caravan Park Health - Transfer of registration Certificate (Food and Health) Transfer Inspection Fee - Caravan Park Health - Transfer of registration Certificate - CP HEALTH - Food Act Non-compliance inspections HEALTH - Health Act Health Premises, Beauty Parlour, Tattooist Prescribed Accommodation only - (more than 5 people accommodated)	N N are tho ally haz foods, n N N N N N N N N N N N N N N N N N N	\$ pse ardo fruit \$ \$ \$ \$ \$ \$ \$ \$ \$ \$ \$ \$ \$	320.00 whose activ bus foods. T t and vegeta 235.00 235.00 345.00 235.00 125.00 114.00 54.00 440.00 5 Fee Units 234.00 125.00 235.00	\$ his i able \$ \$ \$ \$ \$ \$ \$ \$ \$ \$ \$ \$ \$ \$ \$ \$ \$ \$ \$	330.00 s involve the includes con shops sellin 245.00 245.00 360.00 245.00 130.00 120.00 120.00 56.00 340.00 56.00 340.00 56.00 340.00 57 Eee Units 245.00	3.0% supply or venience g cut 4.1% 4.2% 4.2% 4.2% 4.2% 4.2% 4.2% 5.0% 5.0% 5.0% 5.0% 3.6% (29.4%) - - 4.5% 4.5% 4.1%

Description of Fees and Charges		2018/2019	2019/2020	
	GST	Fee	Fee	Variance
	Y/N	Inc GST	Inc GST	(%)
HEALTH - Immunisation costs to visit businesses				
Base fee - businesses up to 10 people	Y	\$ 115.00	\$ 120.00	4.2%
Vaccinations - Flu	Y	Cost + GST	Cost	-
Vaccinations - Hep A course	Y	Cost + GST	Cost	-
Vaccinations - Hep A dose	Y	Cost + GST	Cost	-
Vaccinations - Hep B course	Y	Cost + GST	Cost	-
Vaccinations - Hep B dose	Y	Cost + GST	Cost	-
Vaccinations - Hep A and Hep B course (3)	Y	Cost + GST	Cost	-
Vaccinations - Hep A and Hep B dose	Y	Cost + GST	Cost	-
Vaccinations - Boostrix	Y	Cost + GST	Cost	-
Immunisation Record Retrievals (for children 18 years and over)	Y	\$ 30.00	\$ 31.00	3.2%
HEALTH - Syringe Containers (Businesses Only)				
Syringe container	Y	\$ 9.50	\$ 9.90	4.0%
Syringe container purchase 1 litre	Y	Cost + GST	Cost + GST	-
Syringe container purchase 2 litre	Y	Cost + GST	Cost + GST	-
Syringe container disposal 1 litre	Y	Cost + GST	Cost + GST	-
Syringe container disposal 2 litre	Y	Cost + GST	Cost + GST	-
HEALTH - Septic Tank Permits				
Installation	N	\$ 438.00	\$ 453.00	3.3%
Septic Tank Alteration - Minor	Ν	\$ 146.00	\$ 151.00	3.3%
Septic Tank Alteration - Major	Ν	\$ 292.00	\$ 302.00	3.3%
		5 Penalty	5 Penalty	
Septic Tank Infringement - Corporate	Ν	Units	Units	-
		10 Penalty	10 Penalty	
Septic Tank Infringement - Individual	Ν	Units	Units	-
Septic Tank Plan Retrieval fee	Y	\$ 30.00	\$ 31.00	3.2%
KIDSTOWN				
Area Booking (per hour)	Y	\$ 11.30	\$ 11.60	2.6%
Convol Fortmy	V	Gold Coin	Gold Coin	
Casual Entry	Y	Donation	Donation	-
Casual Ride	Y	\$ 3.50	\$ 3.50	0.0%
All Day Train Pass	Y	\$ 10.00	\$ 10.00	0.0%
Casual Ride (special)	Y	\$ 2.30	\$ 2.30	0.0%
Ride Multi Ride Pass (15)	Y	\$ 38.50	\$ 38.50	0.0%
Train - After Hours (first hour)	Y	\$ 165.00	\$ 170.10	3.0%
Train - After Hours (additional hours)	Y	\$ 54.55	\$ 56.30	3.1%
Event Booking - per event	Y	\$ 58.50	\$ 58.50	0.0%
Clown - Face Painting/Balloons (first hour)	Y	\$ 165.00	\$ 170.10	3.0%
Clown - Face Painting/Balloons (additional hours)	Y	\$ 54.60	\$ 56.30	3.0%
Inflatable Arch (per day)	Y	\$ 165.00	\$ 170.00	2.9%
School Booking (per student)	Y	\$ 1.50	\$ 1.55	3.2%
School group - Work placement program (per hour/per student - max 6)	Y	\$ 81.40	\$ 84.00	3.1%
School group - Work placement program (additional Students per hour)	Y	\$ 8.65	\$ 9.00	3.9%
School group - Work placement program (Semester - 1.5hs session)	Y	\$ 1,957.00	\$ 2,017.50	3.0%
School group - Work placement program (Semester - 2 hour session)	Y	\$ 2,605.90	\$ 2,690.00	3.1%
Educational Programs	Y	\$ 11.35	\$, 11.70	3.0%
Schools Talk (per hour)	Y	\$ 54.00	\$ 56.30	4.1%
Events - Site Hire - Stales (per day) (Not for Profit)	Y	\$ 56.50	\$ 56.50	0.0%
Events - Site Hire - Stales (per day)	Y	\$ 113.00	\$ 113.00	0.0%

OSI Fee Fee <th>Description of Fees and Charges</th> <th>OCT</th> <th></th> <th>2018/2019</th> <th></th> <th>2019/2020</th> <th>Marianaa</th>	Description of Fees and Charges	OCT		2018/2019		2019/2020	Marianaa
Inc GS1 Inc GS1 Jan Maude Lawns - Small Event (max 4 hours) Y \$ 0.90 \$ 1.700 2.9% Jan Maude Lawns - Small Event (additional hours) Y \$ 165.00 \$ 17.00 2.9% Jan Maude Lawns - Medium Event/Fundraisers (max 4 hours) Y \$ 165.00 \$ 170.00 2.9% Jan Maude Lawns - Large Event (max 4 hours) Y \$ 21.65 \$ 22.30 2.9% Jan Maude Lawns - Large Event (max 4 hours) Y \$ 542.00 \$ 558.30 2.9% Jan Maude Lawns - Large Event (additional hours) Y \$ 61.90 \$ 63.80 3.0% Wagon Domain - Small Event (per hour) Y \$ 165.50 \$ 17.00 2.9% Wagon Domain - Medium Event/Fundraiser (additional hours) Y \$ 165.50 \$ 17.00 2.9% Wagon Domain - Large Event (s(max 4 hours) Y \$ 165.50 \$ 17.00 2.9% Wagon Domain - Large Event (max 4 hours) Y \$ 165.50 \$ 17.00 2.9% Food Hub - Large Event (per day) Y \$ 16.750 \$ 17.60 3.0% Peppercorn gardens / Wagon domain/Junction shelt		GST		Fee		Fee	Variance
Jan Maude Lawns - Small Event (max 4 hours) Y \$ 61.85 \$ 63.80 3.1% Jan Maude Lawns - Medium Event/Fundraisers (max 4 hours) Y \$ 165.00 \$ 17.00 2.9% Jan Maude Lawns - Medium Event/Fundraisers (max 4 hours) Y \$ 21.65 \$ 22.30 2.9% Jan Maude Lawns - Large Event (max 4 hours) Y \$ 542.00 \$ 558.30 2.9% Jan Maude Lawns - Large Event (max 4 hours) Y \$ 542.00 \$ 558.30 3.0% Wagon Domain - Small Event (per day) Y \$ 61.90 \$ 63.80 3.0% Wagon Domain - Medium Event/Fundraiser (max 4 hours) Y \$ 165.00 \$ 17.00 2.9% Wagon Domain - Large Event (max 4 hours) Y \$ 165.00 \$ 3.0% Wagon Domain - Large Event (additional hours) Y \$ 446.10 3.0% Food hub - Large Event (max 4 hours) Y \$ 763.00 \$ 786.50 3.0% Food hub - Large Event (max 4 hours) Y \$ 541.00 \$ 581.00 \$ 3.0% Food hu				Inc GST		Inc GST	(/0)
Jan Maude Lawns - Small Event (additional hours) Y \$ 165.00 \$ 17.00 2.9% Jan Maude Lawns - Medium Event/Fundraisers (additional hours) Y \$ 165.00 \$ 170.00 2.9% Jan Maude Lawns - Medium Event/Fundraisers (additional hours) Y \$ 542.00 \$ 558.30 2.9% Jan Maude Lawns - Large Event (max 4 hours) Y \$ 61.90 \$ 563.80 3.0% Wagon Domain - Small Event (per day) Y \$ 165.00 \$ 17.00 2.9% Wagon Domain - Small Event (per day) Y \$ 165.00 \$ 17.00 2.9% Wagon Domain - Medium Event/Fundraiser (additional hours) Y \$ 165.00 \$ 17.00 2.9% Wagon Domain - Large Event (max 4 hours) Y \$ 165.00 \$ 17.00 2.9% Wagon Domain - Large Event (per day) Y \$ 763.00 \$ 786.50 3.0% Peopercorn gardens / Wagon domain/Junction shelter-packaged areas - Large Event (max 4 hours) Y \$ <td>Events - Small Event Area</td> <td>Y</td> <td></td> <td>30.90</td> <td>\$</td> <td>31.90</td> <td>3.1%</td>	Events - Small Event Area	Y		30.90	\$	31.90	3.1%
Jan Maude Lawns - Medium Event/Fundraisers (max 4 hours) Y \$ 165.00 \$ 170.00 2.9% Jan Maude Lawns - Large Event (max 4 hours) Y \$ 5.16.5 \$ 2.30 2.9% Jan Maude Lawns - Large Event (max 4 hours) Y \$ 542.00 \$ 558.30 2.9% Jan Maude Lawns - Large Event (max 4 hours) Y \$ 443.30 \$ 44.70 3.1% Wagon Domain - Small Event (per day) Y \$ 165.00 \$ 17.00 2.9% Wagon Domain - Medium Event/Fundraiser (additional hours) Y \$ 154.50 \$ 159.30 3.0% Wagon Domain - Large Events (max 4 hours) Y \$ 246.10 3.0% Wagon Domain - Large Events (additional hours) Y \$ 446.10 3.0% Wagon Domain - Large Event (max 4 hours) Y \$ 763.00 \$ 786.50 3.0% Peppercorn gardens / Wagon domain/Junction shelter-packaged areas - Major Event/Wedding (max 4 hours) Y \$ 1.063.20 \$ 1.063.60 3.0%	Jan Maude Lawns - Small Event (max 4 hours)	Y	\$	61.85	\$	63.80	3.1%
Jan Maude Lawns - Medium Event/Fundraisers (additional hours) Y \$ 21.65 \$ 22.30 2.9% Jan Maude Lawns - Large Event (max 4 hours) Y \$ 543.30 \$ 558.30 2.9% Jan Maude Lawns - Large Event (max 4 hours) Y \$ 43.30 \$ 44.70 3.1% Wagon Domain - Small Event (per day) Y \$ 61.90 \$ 63.80 3.0% Wagon Domain - Medium Event/Fundraiser (additional hours) Y \$ 1154.50 \$ 17.00 2.9% Wagon Domain - Medium Event/Fundraiser (additional hours) Y \$ 1154.50 \$ 129.30 3.0% Wagon Domain - Large Events (max 4 hours) Y \$ 432.70 \$ 446.10 3.0% Wagon Domain - Large Events (additional hours) Y \$ 763.00 \$ 786.50 3.0% Food hub - Large Event (max 4 hours) Y \$ 541.00 \$ 588.00 3.0% Peppercorn gardens / Wagon domain/Junction shelter-packaged areas - Major Event/Wedding (additional hours) Y \$ 108.20 \$ 1111.50 3.0%	Jan Maude Lawns - Small Event (additional hours)	Y	\$	16.50	\$	17.00	2.9%
Jan Maude Lawns - Large Event (max 4 hours) Y \$ 542.00 \$ 558.30 2.9% Jan Maude Lawns - Large Event (additional hours) Y \$ 6.1.90 \$ 6.3.80 3.0% Wagon Domain - Small Event (per day) Y \$ 6.1.90 \$ 6.3.80 3.0% Wagon Domain - Small Event (per hour) Y \$ 16.50 \$ 17.00 2.9% Wagon Domain - Medium Event/Fundraiser (max 4 hours) Y \$ 14.50 \$ 159.30 3.0% Wagon Domain - Large Events (max 4 hours) Y \$ 442.70 \$ 446.10 3.0% Wagon Domain - Large Events (max 4 hours) Y \$ 432.70 \$ 446.10 3.0% Food Hub - Large Event (max 4 hours) Y \$ 763.00 \$ 786.50 3.0% Peppercorn gardens / Wagon domain/Junction shelter-packaged areas - Major Event/Wedding (max 4 hours) Y \$ 108.20 \$ 111.50 3.0% Peppercorn gardens / Wagon domain/Junction shelter-packaged areas - Major Event/Wedding (additional hours) Y \$ 1,032.00 \$ 1,063.60 3.0%	Jan Maude Lawns - Medium Event/Fundraisers (max 4 hours)	Y	\$	165.00	\$	170.00	2.9%
Jan Maude Lawns - Large Event (additional hours) Y \$ 43.30 \$ 44.70 3.1% Wagon Domain - Small Event (per day) Y \$ 61.90 \$ 63.80 3.0% Wagon Domain - Medium Event/Fundraiser (max 4 hours) Y \$ 16.50 \$ 17.00 2.9% Wagon Domain - Medium Event/Fundraiser (additional hours) Y \$ 154.50 \$ 159.30 3.0% Wagon Domain - Large Events (additional hours) Y \$ 42.70 \$ 446.10 3.0% Wagon Domain - Large Events (additional hours) Y \$ 38.15 \$ 39.30 2.9% Wagon Domain - Large Events (additional hours) Y \$ 763.00 \$ 786.50 3.0% Peppercorn gardens / Wagon domain/Junction shelter-packaged areas - Y \$ 705.60 \$ 727.50 3.0% Peppercorn gardens / Wagon domain/Junction shelter-packaged areas - Y \$ 1.063.60 3.0% Peppercorn gardens / Wagon domain/Junction shelter-packaged areas - Y \$ 1.063.60 3.0% Peppercorn gardens / Wagon domain -packaged areas - Large Event (m	Jan Maude Lawns - Medium Event/Fundraisers (additional hours)	Y		21.65	\$	22.30	2.9%
Wagon Domain - Small Event (per day) Y \$ 61.90 \$ 63.80 3.0% Wagon Domain - Small Event (per hour) Y \$ 116.50 \$ 17.00 2.9% Wagon Domain - Medium Event/Fundraiser (max 4 hours) Y \$ 154.50 \$ 159.30 3.0% Wagon Domain - Medium Event/Fundraiser (additional hours) Y \$ 432.70 \$ 4446.10 3.0% Wagon Domain - Large Events (max 4 hours) Y \$ 763.00 \$ 786.50 3.0% Food hub - Large Event (max 4 hours) Y \$ 541.00 \$ 558.00 3.0% Peopercorn gardens / Wagon domain/Junction shelter-packaged areas - Y \$ 705.60 \$ 727.50 3.0% Peppercorn gardens / Wagon domain/Junction shelter-packaged areas - Y \$ 1.063.60 3.0% Peppercorn gardens / Wagon domain -packaged areas - Large Event (max 4 Y \$ 1.063.60 3.0% Peppercorn gardens / Wagon domain -packaged areas - Large Event (max 4 Y \$ 98.00 \$	Jan Maude Lawns - Large Event (max 4 hours)	Y		542.00	\$	558.30	2.9%
Wagon Domain - Small Event (per hour) Y \$ 16.50 \$ 17.00 2.9% Wagon Domain - Medium Event/Fundraiser (max 4 hours) Y \$ 159.30 3.0% Wagon Domain - Large Events (max 4 hours) Y \$ 21.60 \$ 21.20 2.8% Wagon Domain - Large Events (max 4 hours) Y \$ 432.70 \$ 446.10 3.0% Wagon Domain - Large Events (additional hours) Y \$ 788.15 \$ 39.30 2.9% Food hub - Large Event (max 4 hours) Y \$ 786.50 3.0% 29% Food Hub - Large Event (max 4 hours) Y \$ 786.50 3.0% 29% Peppercorn gardens / Wagon domain/Junction shelter-packaged areas - Y \$ 108.20 \$ 111.50 3.0% Peppercorn gardens / Wagon domain/Junction shelter-packaged areas - Y \$ 1,063.60 3.0% Peppercorn gardens / Wagon domain -packaged areas - Large Event (max 4 Y \$ 446.50 3.0% Peppercorn gardens / Wagon domain -packaged areas - Large Event (p	Jan Maude Lawns - Large Event (additional hours)	Y	\$	43.30	\$	44.70	3.1%
Wagon Domain - Medium Event/Fundraiser (max 4 hours) Y \$ 154.50 \$ 159.30 3.0% Wagon Domain - Medium Event/Fundraiser (additional hours) Y \$ 20.60 \$ 21.20 2.8% Wagon Domain - Large Events (additional hours) Y \$ 432.70 \$ 446.10 3.0% Wagon Domain - Large Events (additional hours) Y \$ 38.15 \$ 39.30 2.9% Food hub - Large Event (per day) Y \$ 763.00 \$ 786.50 3.0% Peppercorn gardens / Wagon domain/Junction shelter-packaged areas - Major Event/Wedding (max 4 hours) Y \$ 705.60 \$ 727.50 3.0% Peppercorn gardens / Wagon domain/Junction shelter-packaged areas - Major Event/Wedding (additional hours) Y \$ 1.032.00 \$ 1.063.60 3.0% Peppercorn gardens / Wagon domain -packaged areas - Large Event (max 4 hours) Y \$ 433.00 \$ 446.50 3.0% Peppercorn gardens / Wagon domain -packaged areas - Large Event (max 4 hours) Y \$ 98.00 \$ 10.100	Wagon Domain - Small Event (per day)	Y		61.90	\$	63.80	3.0%
Wagon Domain - Medium Event/Fundraiser (additional hours) Y \$ 20.60 \$ 21.20 2.8% Wagon Domain - Large Events (max 4 hours) Y \$ 432.70 \$ 446.10 3.0% Wagon Domain - Large Events (additional hours) Y \$ 38.15 \$ 39.30 2.9% Food Hub - Large Event (max 4 hours) Y \$ 763.00 \$ 766.50 3.0% Peppercorn gardens / Wagon domain/Junction shelter-packaged areas - Y \$ 705.60 \$ 727.50 3.0% Peppercorn gardens / Wagon domain/Junction shelter-packaged areas - Y \$ 108.20 \$ 111.50 3.0% Peppercorn gardens / Wagon domain -packaged areas - Large Event (max 4 Y \$ 433.00 \$ 446.50 3.0% Peppercorn gardens / Wagon domain - packaged areas - Large Event (per day) Y \$ 433.00 \$ 446.50 3.0% Peppercorn gardens / Wagon domain -packaged areas - Large Event (per day) Y \$ 865.30 \$ 892.20 3.0% Munch or Crunch Room	Wagon Domain - Small Event (per hour)	Y	\$	16.50	\$	17.00	2.9%
Wagon Domain - Large Events (max 4 hours)Y\$432.70\$446.103.0%Wagon Domain - Large Events (additional hours)Y\$38.15\$39.302.9%Food hub - Large Event (per day)Y\$763.00\$786.503.0%Food hub - Large Event (max 4 hours)Y\$541.00\$558.003.0%Peppercorn gardens / Wagon domain/Junction shelter-packaged areas - Major Event/Wedding (max 4 hours)Y\$\$705.60\$727.503.0%Peppercorn gardens / Wagon domain/Junction shelter-packaged areas - Major Event/Wedding (additional hours)Y\$\$108.20\$111.503.0%Peppercorn gardens / Wagon domain/Junction shelter-packaged areas - Major Event/Wedding (per day)Y\$\$1,063.603.0%Peppercorn gardens / Wagon domain -packaged areas - Large Event (max 4 hours)Y\$\$433.00\$446.503.0%Peppercorn gardens / Wagon domain -packaged areas - Large Event (max 4 day)Y\$\$865.30\$892.203.0%Peppercorn gardens / Wagon domain -packaged areas - Large Event (per day)Y\$\$\$\$5500Munch or Crunch Rooms (Per Hour)Y\$\$\$\$\$3.0%Munch or Crunch Rooms (Per Hour)Y\$\$\$\$50.00Munch or Crunch Rooms (Per Hour)Y\$\$\$\$\$3.0%Munch or C	Wagon Domain - Medium Event/Fundraiser (max 4 hours)	Y	\$	154.50	\$	159.30	3.0%
Wagon Domain - Large Events (additional hours)Y\$38.15\$39.302.9%Food hub - Large Event (per day)Y\$763.00\$786.503.0%Food Hub - Large Event (max 4 hours)Y\$541.00\$558.003.0%Peppercorn gardens / Wagon domain/Junction shelter-packaged areas - Major Event/Wedding (max 4 hours)Y\$705.60\$727.503.0%Peppercorn gardens / Wagon domain/Junction shelter-packaged areas - Major Event/Wedding (additional hours)Y\$108.20\$111.503.0%Peppercorn gardens / Wagon domain/Junction shelter-packaged areas - Major Event/Wedding (per day)Y\$1,063.603.0%Peppercorn gardens / Wagon domain -packaged areas - Large Event (max 4 hours)Y\$\$446.503.0%Peppercorn gardens / Wagon domain -packaged areas - Large Event (per day)Y\$\$98.00\$101.003.0%Peppercorn gardens / Wagon domain -packaged areas - Large Event (per day)Y\$\$\$\$50.00Munch or Crunch Rooms (Per Hour)Y\$-\$\$50.00Munch or Crunch Rooms (4 hour Hire)Y\$\$\$\$\$\$Munch and Crunch Rooms - Twin room hire (Per Hour)Y\$\$\$\$\$\$Munch and Crunch Rooms - Twin room hire (Per Day)Y\$\$\$\$\$\$\$Munch and Crunch Rooms - Twin room hire (Per Hour)Y <td>Wagon Domain - Medium Event/Fundraiser (additional hours)</td> <td>Y</td> <td>\$</td> <td>20.60</td> <td>\$</td> <td>21.20</td> <td>2.8%</td>	Wagon Domain - Medium Event/Fundraiser (additional hours)	Y	\$	20.60	\$	21.20	2.8%
Food hub - Large Event (per day)Y\$763.00\$786.503.0%Food Hub - Large Event (max 4 hours)Y\$541.00\$558.003.0%Peppercorn gardens / Wagon domain/Junction shelter-packaged areas - Major Event/Wedding (max 4 hours)Y\$705.60\$727.503.0%Peppercorn gardens / Wagon domain/Junction shelter-packaged areas - Major Event/Wedding (additional hours)Y\$108.20\$111.503.0%Peppercorn gardens / Wagon domain/Junction shelter-packaged areas - Major Event/Wedding (per day)Y\$1,063.603.0%Peppercorn gardens / Wagon domain -packaged areas - Large Event (max 4 hours)Y\$\$433.00\$446.503.0%Peppercorn gardens / Wagon domain -packaged areas - Large Event (max 4 hours)Y\$\$98.00\$101.003.0%Peppercorn gardens / Wagon domain -packaged areas - Large Event (max 4 day)Y\$\$865.30\$892.203.0%Peppercorn gardens / Wagon domain -packaged areas - Large Event (per day)Y\$\$\$50.003.0%Munch or Crunch Rooms (Per Hour)Y\$\$\$\$50.003.0%Munch or Crunch Rooms (Per Day)Y\$\$\$\$\$\$\$Munch or Crunch Rooms (Per Day)Y\$\$\$\$\$\$\$\$Munch or Crunch Rooms (Per Day)Y\$\$\$\$\$\$\$ <td>Wagon Domain - Large Events (max 4 hours)</td> <td>Y</td> <td>\$</td> <td>432.70</td> <td>\$</td> <td>446.10</td> <td>3.0%</td>	Wagon Domain - Large Events (max 4 hours)	Y	\$	432.70	\$	446.10	3.0%
Food Hub - Large Event (max 4 hours)Y\$ 541.00\$ 558.003.0%Peppercorn gardens / Wagon domain/Junction shelter-packaged areas - Major Event/Wedding (max 4 hours)Y\$705.60\$727.503.0%Peppercorn gardens / Wagon domain/Junction shelter-packaged areas - Major Event/Wedding (additional hours)Y\$108.20\$111.503.0%Peppercorn gardens / Wagon domain/Junction shelter-packaged areas - Major Event/Wedding (per day)Y\$1,032.00\$1,063.603.0%Peppercorn gardens / Wagon domain -packaged areas - Large Event (max 4 hours)Y\$\$433.00\$446.503.0%Peppercorn gardens / Wagon domain -packaged areas - Large Event (max 4 hours)Y\$\$98.00\$101.003.0%Peppercorn gardens / Wagon domain -packaged areas - Large Event (max 4 wayY\$\$\$865.30\$892.203.0%Peppercorn gardens / Wagon domain -packaged areas - Large Event (per day)Y\$\$\$\$\$3.0%Munch or Crunch Rooms (Per Hour)Y\$\$\$\$\$\$\$\$Munch or Crunch Rooms (Per Hour)Y\$\$\$\$\$\$\$\$Munch or Crunch Rooms - Twin room hire (Per Hour)Y\$\$\$\$\$\$\$\$Munch and Crunch Rooms - Twin room hire (Per Day)Y\$\$\$\$\$\$\$\$\$\$\$	Wagon Domain - Large Events (additional hours)	Y	\$	38.15	\$	39.30	2.9%
Perpercorn gardens / Wagon domain/Junction shelter-packaged areas - Major Event/Wedding (max 4 hours)Y\$705.60\$727.503.0%Peppercorn gardens / Wagon domain/Junction shelter-packaged areas - Major Event/Wedding (additional hours)Y\$108.20\$111.503.0%Peppercorn gardens / Wagon domain/Junction shelter-packaged areas - Major Event/Wedding (per day)Y\$1,032.00\$1,063.603.0%Peppercorn gardens / Wagon domain -packaged areas - Large Event (max 4 hours)Y\$\$446.503.0%Peppercorn gardens / Wagon domain -packaged areas - Large Event (max 4 hours)Y\$\$98.00\$101.003.0%Peppercorn gardens / Wagon domain -packaged areas - Large Event (per (additional hours)Y\$\$\$865.30\$892.203.0%Munch or Crunch Rooms (Per Hour)Y\$\$\$\$50.00101.003.0%Munch or Crunch Rooms (Per Day)Y\$\$\$\$\$3.0%Munch and Crunch Rooms - Twin room hire (Per Hour)Y\$\$\$\$\$\$Munch and Crunch Rooms - Twin room hire (Per Day)Y\$\$\$\$\$\$\$Munch and Crunch Rooms - Twin room hire (Per Day)Y\$ <t< td=""><td>Food hub - Large Event (per day)</td><td>Υ</td><td>\$</td><td>763.00</td><td>\$</td><td>786.50</td><td>3.0%</td></t<>	Food hub - Large Event (per day)	Υ	\$	763.00	\$	786.50	3.0%
Major Event/Wedding (max 4 hours)YS705.60S727.503.0%Peppercorn gardens / Wagon domain/Junction shelter-packaged areas - Major Event/Wedding (additional hours)Y\$108.20\$111.503.0%Peppercorn gardens / Wagon domain/Junction shelter-packaged areas- Major Event/Wedding (per day)Y\$1,063.603.0%Peppercorn gardens / Wagon domain -packaged areas - Large Event (max 4 hours)Y\$433.00\$446.503.0%Peppercorn gardens / Wagon domain -packaged areas - Large Event (max 4 hours)Y\$\$98.00\$101.003.0%Peppercorn gardens / Wagon domain -packaged areas - Large Event (per (additional hours)Y\$\$\$865.30\$892.203.0%Peppercorn gardens / Wagon domain -packaged areas Large Event (per (add)Y\$\$\$\$\$3.0%Munch or Crunch Rooms (Per Hour)Y\$\$\$\$\$\$\$\$\$Munch or Crunch Rooms (Per Hour)Y\$\$\$\$\$\$\$\$\$\$Munch and Crunch Rooms - Twin room hire (Per Hour)Y\$ </td <td>Food Hub - Large Event (max 4 hours)</td> <td>Y</td> <td>\$</td> <td>541.00</td> <td>\$</td> <td>558.00</td> <td>3.0%</td>	Food Hub - Large Event (max 4 hours)	Y	\$	541.00	\$	558.00	3.0%
Major Event/Wedding (max 4 hours)Y\$108.20\$111.503.0%Peppercorn gardens / Wagon domain/Junction shelter-packaged areas- Major Event/Wedding (per day)Y\$1,032.00\$1,063.603.0%Peppercorn gardens / Wagon domain -packaged areas - Large Event (max 4 hours)Y\$446.503.0%Peppercorn gardens / Wagon domain -packaged areas - Large Event (max 4 hours)Y\$446.503.0%Peppercorn gardens / Wagon domain -packaged areas - Large Event (max 4 (additional hours)Y\$\$885.30\$892.203.0%Peppercorn gardens / Wagon domain -packaged areas Large Event (per day)Y\$\$\$50.003.0%Munch or Crunch Rooms (Per Hour)Y\$\$\$\$\$3.0%Munch or Crunch Rooms (4 hour Hire)Y\$\$\$\$\$\$\$\$Munch and Crunch Rooms - Twin room hire (Per Hour)Y\$\$\$\$\$\$\$\$\$Munch and Crunch Rooms - Twin room hire (Per Day)Y\$ <t< td=""><td>Peppercorn gardens / Wagon domain/Junction shelter-packaged areas -</td><td>v</td><td>ç</td><td></td><td>ç</td><td></td><td>2.00/</td></t<>	Peppercorn gardens / Wagon domain/Junction shelter-packaged areas -	v	ç		ç		2.00/
Major Event/Wedding (additional hours)YS108.20S111.503.0%Peppercorn gardens / Wagon domain/Junction shelter-packaged areas- Major Event/Wedding (per day)Y\$1,032.00\$1,063.603.0%Peppercorn gardens / Wagon domain -packaged areas - Large Event (max 4 hours)Y\$\$433.00\$446.503.0%Peppercorn gardens / Wagon domain -packaged areas - Large Event (additional hours)Y\$\$98.00\$101.003.0%Peppercorn gardens / Wagon domain -packaged areas - Large Event (additional hours)Y\$\$\$865.30\$892.203.0%Munch or Crunch Rooms (Per Hour)Y\$-\$\$50.00\$\$\$Munch or Crunch Rooms (Per Hour)Y\$-\$\$50.00\$\$\$Munch or Crunch Rooms (Per Day)Y\$-\$\$\$\$\$\$\$Munch and Crunch Rooms - Twin room hire (Per Hour)Y\$-\$ <td>Major Event/Wedding (max 4 hours)</td> <td>Ŷ</td> <td>Ş</td> <td>705.60</td> <td>Ş</td> <td>/2/.50</td> <td>3.0%</td>	Major Event/Wedding (max 4 hours)	Ŷ	Ş	705.60	Ş	/2/.50	3.0%
Major Event/Wedding (additional hours)Peppercorn gardens / Wagon domain/Junction shelter-packaged areas- Major Event/Wedding (per day)Y\$ 1,032.00\$ 1,063.603.0%Peppercorn gardens / Wagon domain -packaged areas - Large Event (max 4 hours)Y\$ 443.00\$ 446.503.0%Peppercorn gardens / Wagon domain -packaged areas - Large Event (max 4 (additional hours)Y\$ 98.00\$ 101.003.0%Peppercorn gardens / Wagon domain -packaged areas - Large Event (per day)Y\$ 98.00\$ 101.003.0%Peppercorn gardens / Wagon domain -packaged areas Large Event (per day)Y\$ 865.30\$ 892.203.0%Munch or Crunch Rooms (Per Hour)Y\$ -\$ 50.00\$Munch or Crunch Rooms (Per Hour)Y\$ -\$ 250.00\$Munch or Crunch Rooms (Per Day)Y\$ -\$ 60.00\$Munch and Crunch Rooms - Twin room hire (Per Hour)Y\$ -\$ 40.00Munch or Crunch Rooms (Per Hour) - Registered Community groupY\$ -\$ 200.00Munch or Crunch Rooms (Per Hour) - Registered Community groupY\$ -\$ 40.00Munch or Crunch Rooms (Per Hour) - Registered Community groupY\$ -\$ 48.00Munch or Crunch Rooms (Per Hour) - Registered Community groupY\$ -\$ 48.00Munch and Crunch Rooms - Twin room hire (Per Hour) - Registered Community groupY\$ -\$ 200.00Munch and Crunch Rooms - Twin room hire (Per Hour) - Registered Community groupY\$ -\$ 200.00Munch and Crunch Ro	Peppercorn gardens / Wagon domain/Junction shelter-packaged areas -	v	ć	100.20	ć	111 50	2.00/
Major Event/Wedding (per day)Y\$1,032.00\$1,063.603.0%Peppercorn gardens / Wagon domain -packaged areas - Large Event (max 4 hours)Y\$433.00\$446.503.0%Peppercorn gardens / Wagon domain -packaged areas - Large Event (additional hours)Y\$98.00\$101.003.0%Peppercorn gardens / Wagon domain -packaged areas - Large Event (ady)Y\$98.00\$101.003.0%Peppercorn gardens / Wagon domain -packaged areas Large Event (per day)Y\$\$\$\$\$\$Munch or Crunch Rooms (Per Hour)Y\$-\$\$50.00\$\$\$\$Munch or Crunch Rooms (Per Hour)Y\$-\$ <td>Major Event/Wedding (additional hours)</td> <td>Ŷ</td> <td>Ş</td> <td>108.20</td> <td>Ş</td> <td>111.50</td> <td>3.0%</td>	Major Event/Wedding (additional hours)	Ŷ	Ş	108.20	Ş	111.50	3.0%
Major Event/Wedding (per day)Peppercorn gardens / Wagon domain -packaged areas - Large Event (max 4 hours)Y\$433.00\$446.503.0%Peppercorn gardens / Wagon domain -packaged areas - Large Event (additional hours)Y\$98.00\$101.003.0%Peppercorn gardens / Wagon domain -packaged areas Large Event (per day)Y\$\$865.30\$892.203.0%Munch or Crunch Rooms (Per Hour)Y\$-\$50.00\$3.0%Munch or Crunch Rooms (Per Hour)Y\$-\$50.00\$Munch or Crunch Rooms (Per Day)Y\$-\$50.00\$Munch and Crunch Rooms - Twin room hire (Per Hour)Y\$-\$\$60.00Munch and Crunch Rooms - Twin room hire (Per Day)Y\$-\$\$60.00Munch and Crunch Rooms (Per Hour) - Registered Community groupY\$-\$\$30.00Munch and Crunch Rooms (Per Hour) - Registered Community groupY\$-\$\$200.00Munch and Crunch Rooms (Per Hour) - Registered Community groupY\$-\$\$200.00Munch and Crunch Rooms (Day Rate) - Registered Community groupY\$-\$\$440.00Munch and Crunch Rooms - Twin room hire (Per Hour) - Registered Community groupY\$-\$\$48.00Munch and Crunch Rooms - Twin room hire (Per Hour) - RegisteredY\$- </td <td>Peppercorn gardens / Wagon domain/Junction shelter-packaged areas-</td> <td>v</td> <td>Å</td> <td>1 022 00</td> <td>Å</td> <td>1 002 00</td> <td>2.00/</td>	Peppercorn gardens / Wagon domain/Junction shelter-packaged areas-	v	Å	1 022 00	Å	1 002 00	2.00/
hours)Y\$443.00\$446.503.0%Peppercorn gardens / Wagon domain -packaged areas - Large Event (additional hours)Y\$98.00\$101.003.0%Peppercorn gardens / Wagon domain -packaged areas Large Event (per day)Y\$865.30\$892.203.0%Munch or Crunch Rooms (Per Hour)Y\$-\$50.000Munch or Crunch Rooms (4 hour Hire)Y\$-\$50.00Munch and Crunch Rooms - Twin room hire (Per Hour)Y\$-\$250.00Munch and Crunch Rooms - Twin room hire (Per Day)Y\$-\$210.00Munch and Crunch Rooms - Twin room hire (Per Day)Y\$-\$40.00Munch or Crunch Rooms (Per Hour) - Registered Community groupY\$-\$40.00Munch or Crunch Rooms (Per Hour) - Registered Community groupY\$-\$40.00Munch or Crunch Rooms (Day Rate) - Registered Community groupY\$-\$48.00Munch and Crunch Rooms - Twin room hire (Per Hour) - RegisteredY\$-\$48.00Munch and Crunch Rooms - Twin room hire (Per Day) - RegisteredY\$-\$168.00Munch and Crunch Rooms - Twin room hire (Per Day) - RegisteredY\$-\$240.00Munch and Crunch Rooms - Twin room hire (Per Day) - RegisteredY\$-\$240.00Munch and Crunch Rooms - Twin room hire (Per Day) - Registered	Major Event/Wedding (per day)	Ŷ	Ş	1,032.00	Ş	1,063.60	3.0%
hours)Y98.00101.003.0%Peppercorn gardens / Wagon domain -packaged areas Large Event (additional hours)Y\$98.00\$101.003.0%Peppercorn gardens / Wagon domain -packaged areas Large Event (per day)Y\$865.30\$892.203.0%Munch or Crunch Rooms (Per Hour)Y\$-\$50.00\$3.0%Munch or Crunch Rooms (4 hour Hire)Y\$-\$\$50.00Munch or Crunch Rooms (Per Day)Y\$-\$\$250.00Munch and Crunch Rooms - Twin room hire (Per Hour)Y\$-\$\$60.00Munch and Crunch Rooms - Twin room hire (Per Day)Y\$-\$\$210.00Munch or Crunch Rooms (Per Hour) - Registered Community groupY\$-\$\$40.00Munch or Crunch Rooms (A Hours Hire) - Registered Community groupY\$-\$\$48.00Munch or Crunch Rooms - Twin room hire (Per Hour) - RegisteredY\$-\$\$48.00Munch or Crunch Rooms - Twin room hire (Per Hour) - RegisteredY\$-\$\$48.00Munch and Crunch Rooms - Twin room hire (Per Hour) - RegisteredY\$-\$\$48.00Munch and Crunch Rooms - Twin room hire (Per Day) - RegisteredY\$-\$\$48.00Munch and Crunch Rooms - Twin room hire (Per Day) - RegisteredY\$-\$\$ <t< td=""><td>Peppercorn gardens / Wagon domain -packaged areas - Large Event (max 4</td><td>v</td><td>ç</td><td>422.00</td><td>ç</td><td></td><td>2.00/</td></t<>	Peppercorn gardens / Wagon domain -packaged areas - Large Event (max 4	v	ç	422.00	ç		2.00/
(additional hours)Y\$98.00\$101.003.0%Peppercorn gardens / Wagon domain - packaged areas Large Event (per day)Y\$865.30\$892.203.0%Munch or Crunch Rooms (Per Hour)Y\$-\$50.00Munch or Crunch Rooms (4 hour Hire)Y\$-\$50.00Munch or Crunch Rooms (Per Day)Y\$-\$250.00Munch and Crunch Rooms - Twin room hire (Per Hour)Y\$-\$250.00Munch and Crunch Rooms - Twin room hire (Per Day)Y\$-\$300.00Munch and Crunch Rooms (Per Hour) - Registered Community groupY\$-\$300.00Munch or Crunch Rooms (Per Hour) - Registered Community groupY\$-\$40.00Munch or Crunch Rooms (Hours Hire) - Registered Community groupY\$-\$200.00Munch and Crunch Rooms - Twin room hire (Per Hour) - RegisteredY\$-\$48.00Munch and Crunch Rooms - Twin room hire (Per Hour) - RegisteredY\$-\$48.00Munch and Crunch Rooms - Twin room hire (Hours Hire) - RegisteredY\$-\$48.00Munch and Crunch Rooms - Twin room hire (Per Day) - RegisteredY\$-\$240.00Munch and Crunch Rooms - Twin room hire (Per Day) - RegisteredY\$-\$240.00Munch and Crunch Rooms - Twin room hire (Per Day) - RegisteredY\$-\$	hours)	ř	Ş	433.00	Ş	440.50	3.0%
(additional hours)Peppercorn gardens / Wagon domain -packaged areas Large Event (per day)Y\$865.30\$892.203.0%Munch or Crunch Rooms (Per Hour)Y\$-\$\$0.00Munch or Crunch Rooms (A hour Hire)Y\$-\$\$0.00Munch or Crunch Rooms (Per Day)Y\$-\$\$0.00Munch and Crunch Rooms - Twin room hire (Per Hour)Y\$-\$\$Munch and Crunch Rooms - Twin room hire (Per Day)Y\$-\$\$\$Munch and Crunch Rooms - Twin room hire (Per Day)Y\$-\$\$\$\$Munch and Crunch Rooms - Twin room hire (Per Day)Y\$-\$\$\$\$\$Munch or Crunch Rooms (Per Hour) - Registered Community groupY\$-\$	Peppercorn gardens / Wagon domain -packaged areas - Large Event	v	ć	00.00	ć	101.00	2.00/
day)Y\$865.30\$892.203.0%Munch or Crunch Rooms (Per Hour)Y\$-\$50.00Munch or Crunch Rooms (4 hour Hire)Y\$-\$175.00Munch or Crunch Rooms (Per Day)Y\$-\$250.00Munch and Crunch Rooms - Twin room hire (Per Hour)Y\$-\$60.00Munch and Crunch Rooms - Twin room hire (Per Day)Y\$-\$210.00Munch and Crunch Rooms - Twin room hire (Per Day)Y\$-\$300.00Munch or Crunch Rooms (Per Hour) - Registered Community groupY\$-\$40.00Munch or Crunch Rooms (4 Hours Hire) - Registered Community groupY\$-\$48.00Munch and Crunch Rooms - Twin room hire (Per Hour) - RegisteredY\$-\$48.00Munch and Crunch Rooms - Twin room hire (Per Hour) - RegisteredY\$-\$48.00Munch and Crunch Rooms - Twin room hire (Per Hour) - RegisteredY\$-\$48.00Munch and Crunch Rooms - Twin room hire (Per Day) - RegisteredY\$-\$168.00Munch and Crunch Rooms - Twin room hire (Per Day) - RegisteredY\$-\$240.00Munch and Crunch Rooms - Twin room hire (Per Day) - RegisteredY\$-\$240.00	(additional hours)	Ŷ	Ş	98.00	Ş	101.00	3.0%
day)YS-S50.00Munch or Crunch Rooms (4 hour Hire)YS-S175.00Munch or Crunch Rooms (Per Day)YS-S250.00Munch and Crunch Rooms - Twin room hire (Per Hour)YS-S60.00Munch and Crunch Rooms - Twin room hire (4 hour Hire)YS-S210.00Munch and Crunch Rooms - Twin room hire (Per Day)YS-S300.00Munch and Crunch Rooms (Per Hour) - Registered Community groupYS-S40.00Munch or Crunch Rooms (A Hours Hire) - Registered Community groupYS-S200.00Munch or Crunch Rooms - Twin room hire (Per Hour) - Registered Community groupYS-S48.00Munch or Crunch Rooms - Twin room hire (Per Hour) - RegisteredYS-S48.00Munch and Crunch Rooms - Twin room hire (4 Hours Hire) - RegisteredYS-S48.00Munch and Crunch Rooms - Twin room hire (Per Day) - RegisteredYS-S240.00Munch and Crunch Rooms - Twin room hire (Per Day) - RegisteredYS-S240.00Munch and Crunch Rooms - Twin room hire (Per Day) - RegisteredYS-S240.00	Peppercorn gardens / Wagon domain -packaged areas Large Event (per	v	ć	005 20	ć	002.20	2.00/
Munch or Crunch Rooms (4 hour Hire)Y\$-\$175.00Munch or Crunch Rooms (Per Day)Y\$-\$250.00Munch and Crunch Rooms - Twin room hire (Per Hour)Y\$-\$60.00Munch and Crunch Rooms - Twin room hire (4 hour Hire)Y\$-\$210.00Munch and Crunch Rooms - Twin room hire (Per Day)Y\$-\$300.00Munch or Crunch Rooms (Per Hour) - Registered Community groupY\$-\$40.00Munch or Crunch Rooms (4 Hours Hire) - Registered Community groupY\$-\$140.00Munch or Crunch Rooms (Day Rate) - Registered Community groupY\$-\$48.00Munch and Crunch Rooms - Twin room hire (Per Hour) - RegisteredY\$-\$48.00Munch and Crunch Rooms - Twin room hire (4 Hours Hire) - RegisteredY\$-\$168.00Munch and Crunch Rooms - Twin room hire (Per Day) - RegisteredY\$-\$240.00Munch and Crunch Rooms - Twin room hire (Per Day) - RegisteredY\$-\$240.00	day)	Ŷ	Ş	865.30	Ş	892.20	3.0%
Munch or Crunch Rooms (Per Day)Y\$-\$250.00Munch and Crunch Rooms - Twin room hire (Per Hour)Y\$-\$60.00Munch and Crunch Rooms - Twin room hire (4 hour Hire)Y\$-\$210.00Munch and Crunch Rooms - Twin room hire (Per Day)Y\$-\$300.00Munch or Crunch Rooms (Per Hour) - Registered Community groupY\$-\$40.00Munch or Crunch Rooms (4 Hours Hire) - Registered Community groupY\$-\$140.00Munch or Crunch Rooms (Day Rate) - Registered Community groupY\$-\$200.00Munch and Crunch Rooms - Twin room hire (Per Hour) - RegisteredY\$-\$48.00Munch and Crunch Rooms - Twin room hire (4 Hours Hire) - RegisteredY\$-\$168.00Munch and Crunch Rooms - Twin room hire (Per Day) - RegisteredY\$-\$240.00Munch and Crunch Rooms - Twin room hire (Per Day) - RegisteredY\$-\$240.00	Munch or Crunch Rooms (Per Hour)	Y	\$	-	\$	50.00	
Munch and Crunch Rooms - Twin room hire (Per Hour)Y\$-\$60.00Munch and Crunch Rooms - Twin room hire (4 hour Hire)Y\$-\$210.00Munch and Crunch Rooms - Twin room hire (Per Day)Y\$-\$300.00Munch or Crunch Rooms (Per Hour) - Registered Community groupY\$-\$40.00Munch or Crunch Rooms (4 Hours Hire) - Registered Community groupY\$-\$140.00Munch or Crunch Rooms (Day Rate) - Registered Community groupY\$-\$200.00Munch and Crunch Rooms - Twin room hire (Per Hour) - Registered Community groupY\$-\$48.00Munch and Crunch Rooms - Twin room hire (4 Hours Hire) - Registered Community groupY\$-\$168.00Munch and Crunch Rooms - Twin room hire (Per Day) - Registered Community groupY\$-\$240.00	Munch or Crunch Rooms (4 hour Hire)	Y	\$	-	\$	175.00	
Munch and Crunch Rooms - Twin room hire (4 hour Hire)Y\$-\$210.00Munch and Crunch Rooms - Twin room hire (Per Day)Y\$-\$300.00Munch or Crunch Rooms (Per Hour) - Registered Community groupY\$-\$40.00Munch or Crunch Rooms (4 Hours Hire) - Registered Community groupY\$-\$140.00Munch or Crunch Rooms (Day Rate) - Registered Community groupY\$-\$140.00Munch and Crunch Rooms - Twin room hire (Per Hour) - RegisteredY\$-\$48.00Munch and Crunch Rooms - Twin room hire (4 Hours Hire) - RegisteredY\$-\$48.00Munch and Crunch Rooms - Twin room hire (4 Hours Hire) - RegisteredY\$-\$168.00Munch and Crunch Rooms - Twin room hire (Per Day) - RegisteredY\$-\$240.00	Munch or Crunch Rooms (Per Day)	Y	\$	-	\$	250.00	
Munch and Crunch Rooms - Twin room hire (Per Day)Y\$-\$300.00Munch or Crunch Rooms (Per Hour) - Registered Community groupY\$-\$40.00Munch or Crunch Rooms (4 Hours Hire) - Registered Community groupY\$-\$140.00Munch or Crunch Rooms (Day Rate) - Registered Community groupY\$-\$200.00Munch and Crunch Rooms - Twin room hire (Per Hour) - RegisteredY\$-\$48.00Munch and Crunch Rooms - Twin room hire (4 Hours Hire) - RegisteredY\$-\$168.00Munch and Crunch Rooms - Twin room hire (Per Day) - RegisteredY\$-\$240.00	Munch and Crunch Rooms - Twin room hire (Per Hour)	Y	\$	-	\$	60.00	
Munch or Crunch Rooms (Per Hour) - Registered Community groupY\$-\$40.00Munch or Crunch Rooms (4 Hours Hire) - Registered Community groupY\$-\$140.00Munch or Crunch Rooms (Day Rate) - Registered Community groupY\$-\$200.00Munch and Crunch Rooms - Twin room hire (Per Hour) - RegisteredY\$-\$48.00Munch and Crunch Rooms - Twin room hire (4 Hours Hire) - RegisteredY\$-\$48.00Munch and Crunch Rooms - Twin room hire (4 Hours Hire) - RegisteredY\$-\$168.00Munch and Crunch Rooms - Twin room hire (Per Day) - RegisteredY\$-\$240.00	Munch and Crunch Rooms - Twin room hire (4 hour Hire)	Y	\$	-	\$	210.00	
Munch or Crunch Rooms (4 Hours Hire) - Registered Community groupY\$-\$140.00Munch or Crunch Rooms (Day Rate) - Registered Community groupY\$-\$200.00Munch and Crunch Rooms - Twin room hire (Per Hour) - Registered Community groupY\$-\$48.00Munch and Crunch Rooms - Twin room hire (4 Hours Hire) - Registered Community groupY\$-\$48.00Munch and Crunch Rooms - Twin room hire (4 Hours Hire) - Registered Community groupY\$-\$168.00Munch and Crunch Rooms - Twin room hire (Per Day) - Registered Munch and Crunch Rooms - Twin room hire (Per Day) - RegisteredY\$-\$240.00	Munch and Crunch Rooms - Twin room hire (Per Day)	Y	\$	-	\$	300.00	
Munch or Crunch Rooms (Day Rate) - Registered Community groupY\$-\$200.00Munch and Crunch Rooms - Twin room hire (Per Hour) - Registered Community groupY\$-\$48.00Munch and Crunch Rooms - Twin room hire (4 Hours Hire) - Registered Community groupY\$-\$48.00Munch and Crunch Rooms - Twin room hire (4 Hours Hire) - Registered Community groupY\$-\$168.00Munch and Crunch Rooms - Twin room hire (Per Day) - Registered Munch and Crunch Rooms - Twin room hire (Per Day) - RegisteredY\$-\$240.00	Munch or Crunch Rooms (Per Hour) - Registered Community group	Y	\$	-	\$	40.00	
Munch and Crunch Rooms - Twin room hire (Per Hour) - Registered Community groupY\$-\$48.00Munch and Crunch Rooms - Twin room hire (4 Hours Hire) - Registered Community groupY\$-\$168.00Munch and Crunch Rooms - Twin room hire (Per Day) - Registered Munch and Crunch Rooms - Twin room hire (Per Day) - RegisteredY\$-\$240.00	Munch or Crunch Rooms (4 Hours Hire) - Registered Community group	Y	\$	-	\$	140.00	
Community groupYS-S48.00Munch and Crunch Rooms - Twin room hire (4 Hours Hire) - Registered Community groupYS-S168.00Munch and Crunch Rooms - Twin room hire (Per Day) - RegisteredYS-S240.00	Munch or Crunch Rooms (Day Rate) - Registered Community group	Y	\$	-	\$	200.00	
Community group Munch and Crunch Rooms - Twin room hire (4 Hours Hire) - Registered Y \$ - \$ 168.00 Munch and Crunch Rooms - Twin room hire (Per Day) - Registered Y \$ - \$ 240.00	Munch and Crunch Rooms - Twin room hire (Per Hour) - Registered	v	ć		Å	40.00	
Community groupYS-S168.00Munch and Crunch Rooms - Twin room hire (Per Day) - RegisteredYS-S240.00	Community group	Ŷ	Ş	-	Ş	48.00	
Community group Munch and Crunch Rooms - Twin room hire (Per Day) - Registered Y S - S 240.00	Munch and Crunch Rooms - Twin room hire (4 Hours Hire) - Registered	v	~		~	100.00	
Y S - S /40.00	Community group	Y	Ş	-	Ş	198.00	
Y S - S /40.00	Munch and Crunch Rooms - Twin room hire (Per Day) - Registered	v	ć		Å	240.00	
		Ŷ	Ş	-	Ş	240.00	

GS1 Fee Inc GST Vanite (%) DCAL LAWS - Permits Inc GST (%) Permits - Footpath Advertising (per year) N \$ 96.00 \$ 100.00 4.0% Permits - Soots on display - Street advertising (per year) N \$ 95.00 \$ 300.00 3.0% Permits - Outdoor Dining Linenced N \$ 620.00 \$ 640.00 3.1% Permits - Consumption of Linour N \$ 67.00 \$ 100.00 3.3.0% Permits - Forking in the Mall - Temporary N \$ 67.00 \$ 100.00 3.3.0% Permits - Parking in the Mall - Delivery 12 months (Multiple) N \$ 67.00 \$ 185.00 2.7% Permits - Barking in the Mall - Delivery 12 months (Multiple) N \$ 67.00 \$ 70.00 4.3% Permits - Barking in the Mall - Delivery 12 months (Multiple) N \$ 67.00 \$ 100.00 3.3.0% Permits - Barking in the Mall - Delivery 12 months (Multiple) N \$ 67.00	Description of Fees and Charges		2018/2019		2019/2020	
Inc CS1 Inc CS1 Inc CS1 Inc CS1 Permits - Footpath Advertising (per year) N \$ 96.00 \$ 100.00 4.0% Permits - Soutdoor Dining Unicensed N \$ 96.00 \$ 330.00 3.0% Permits - Outdoor Dining Licenced N \$ 520.00 \$ 440.00 3.3% Permits - Coutdoor Dining Licenced N \$ 67.00 \$ 100.00 3.3% Permits - Event - Commercial N \$ 67.00 \$ 100.00 3.3% Permits - Farking in the Mall - Temporary N \$ 17.00 5 18.00 2.7% Permits - Parking in the Mall - Delivery 12 months (Multiple) N \$ 36.00 2.3% Schedule 13 Permit to Burn N \$ 67.00 \$ 70.00 4.3% Fermits - Revising in the Mall - Delivery 12 months (Multiple) N \$ 67.00 \$ 70.00 4.3% Permits - Revising in the Mall - Delivery 12 months (Multiple) N \$ 67.		GST	Fee		Fee	Variance
Permits - Footpath Advertising (per year) N \$ 96.00 \$ 100.00 4.0% Permits - Goads on display - Street advertising (per year) N \$ 96.00 \$ 100.00 4.0% Permits - Outdoor Dining Uncensed N \$ 96.00 \$ 100.00 3.0% Permits - Outdoor Dining Uncensed N \$ 67.00 \$ 100.00 33.0% Permits - Netodoor Dining Uncensed N \$ 67.00 \$ 100.00 33.0% Permits - Treworks N \$ 67.00 \$ 100.00 33.0% Permits - Freworks N \$ 67.00 \$ 180.00 2.7% Permits - Freworks N \$ 180.00 \$ 185.00 2.7% Permits - Freworks N \$ 180.00 \$ 180.00 2.8% Schedule 13 Permits Nall Nell <null -="" camping<="" td="" temporary=""> N \$ 67.00 \$ 70.00 4.3% Schedule 13 Permits Nall N<th></th><th>Y/IN</th><th>Inc GST</th><th></th><th>Inc GST</th><th>(%)</th></null>		Y/IN	Inc GST		Inc GST	(%)
Permits - Goods on display - Street advertising (per year) N \$ 96:00 \$ 100:00 4.0% Permits - Outdoor Dining Unicensed N \$ 320:00 \$ 640:00 3.1% Permits - Outdoor Dining Unicensed N \$ 67:00 \$ 640:00 3.1% Permits - Consumption of Liquor N \$ 67:00 \$ 100:00 33.0% Permits - Parking in the Mall - Temporary N \$ 67:00 \$ 100:00 33.0% Permits - Parking in the Mall - Delivery 12 months (Single) N \$ 180:00 \$ 185:00 2.7% Permits - Parking in the Mall - Delivery 12 months (Multiple) N \$ 567:00 \$ 70:00 4.3% Permits - Busking N \$ 67:00 \$ 70:00 4.3% Event and Permit It Isurance N \$ 67:00 \$ 70:00 4.3% Itinerant Trader Application Fee N \$ 67:00 \$ 70:00 0.3% 30:00	LOCAL LAWS - Permits					
Permits - Outdoor Dining Licenced N \$ 320.00 \$ 330.00 3.0% Permits - Outdoor Dining Licenced N \$ 620.00 \$ 640.00 31.3% Permits - Consumption of Liquor N \$ 67.00 \$ 100.00 33.0% Permits - Fireworks N \$ 67.00 \$ 100.00 33.0% Permits - Parking in the Mall - Temporary N \$ 67.00 \$ 18.00 5.6% Permits - Parking in the Mall - Delivery 12 months (Multiple) N \$ 180.00 \$ 370.00 2.7% Permits - Temporary Camping N \$ 67.00 \$ 70.00 4.3% Event and Permit Insurance N \$ 67.00 \$ 70.00 4.3% Event and Permit Insurance N \$ 67.00 \$ 67.00 \$ 67.00 \$ 67.00 \$ 67.00 \$ 67.00 \$ 7.00 0.3% \$ filterant Trader Single Day N </td <td>Permits - Footpath Advertising (per year)</td> <td>Ν</td> <td>96.00</td> <td>\$</td> <td>100.00</td> <td>4.0%</td>	Permits - Footpath Advertising (per year)	Ν	96.00	\$	100.00	4.0%
Permits - Outdoor Dining Licenced N \$ 620.00 \$ 640.00 3.1% Permits - Freworks N \$ 67.00 \$ 100.00 33.0% Permits - Freworks N \$ 67.00 \$ 100.00 33.0% Permits - Parking in the Mall - Temporary N \$ 67.00 \$ 100.00 33.0% Permits - Parking in the Mall - Delivery 12 months (Single) N \$ 18.00 \$ 185.00 2.7% Permits - Temporary Camping N \$ 525.00 \$ 540.00 2.8% Schedule 13 Permit to Burn N \$ 67.00 \$ 70.00 4.3% Event and Permit Insurance N \$ 67.00 \$ 10.00 33.0% Itinerant Trader Application Fee N \$ 67.00 \$ 10.00 33.0% Itinerant Trader Application Fee N \$ 67.00 \$ 70.00 0.9% 10.00 33.0% 11.00 3.0% 11.00<	Permits - Goods on display - Street advertising (per year)	Ν	\$ 96.00	\$	100.00	4.0%
Permits - Consumption of Liquor N \$ 67.00 \$ 100.00 33.0% Permits - Fireworks N \$ - \$ 100.00 33.0% Permits - Fureworks N \$ 57.00 \$ 100.00 33.0% Permits - Parking in the Mall - Temporary N \$ 17.00 \$ 180.00 5 185.00 2.7% Permits - Parking in the Mall - Delivery 12 months (Multiple) N \$ 560.00 \$ 370.00 2.7% Permits - Temporary Camping N \$ 570.00 \$ 370.00 2.8% Schedule 13 Permit to Burn N \$ 67.00 \$ 70.00 4.3% Event and Permit Insurance N \$ 67.00 \$ 100.00 33.0% Itinerant Trader Expancial fore N \$ 67.00 \$ 70.00 4.3% Itinerant Trader Single Day N \$ 67.00 \$ 70.00 0.3% Itinerant Trader Single Day <t< td=""><td>Permits - Outdoor Dining Unlicensed</td><td>Ν</td><td>320.00</td><td>\$</td><td>330.00</td><td>3.0%</td></t<>	Permits - Outdoor Dining Unlicensed	Ν	320.00	\$	330.00	3.0%
Permits - Fireworks N \$ - \$ 100.00 Permits - Parking in the Mall - Temporary N \$ 67.00 \$ 100.00 33.0% Permits - Parking in the Mall - Delivery 12 months (Single) N \$ 180.00 \$ 185.00 2.7% Permits - Parking in the Mall - Delivery 12 months (Multiple) N \$ 360.00 \$ 370.00 2.7% Permits - Temporary Camping N \$ 67.00 \$ 70.00 4.3% Permits - Busking N \$ 67.00 \$ 70.00 4.3% Permits - Trader Application Fee N \$ 67.00 \$ 100.00 33.0% Itinerant Trader Power Charge Per Day N \$ 67.00 \$ 463.00 2.9% Itinerant Trader Sessonal Permit (numths) N \$ 450.00 \$ 453.00 2.9% Itinerant Trader Sessonal Permit (numths) N \$ 450.00 \$ 453.00 2.9% 10.00 35.97.00 2.3%	Permits - Outdoor Dining Licenced	Ν	 620.00	\$	640.00	3.1%
Permits - Event - Commercial N \$ 67.00 \$ 100.00 33.0% Permits - Parking in the Mall - Delivery 12 months (Single) N \$ 17.00 \$ 18.00 2.7% Permits - Parking in the Mall - Delivery 12 months (Multiple) N \$ 360.00 \$ 370.00 2.7% Permits - Temporary Camping N \$ 67.00 \$ 70.00 4.3% Schedule 13 Permit to Burn N \$ 67.00 \$ 70.00 4.3% Event and Permit Insurance N \$ 67.00 \$ 70.00 4.3% Event and Permit Insurance N \$ 67.00 \$ 100.00 33.0% Itinerant Trader Application Fee N \$ 67.00 \$ 70.00 4.3% Itinerant Trader Seasonal Permit (6 months) N \$ 67.00 \$ 70.00 4.3% Itinerant Trader Single Day N \$ 67.00 \$ 57.00 4.3% Itinerant Trader Single Day <	Permits - Consumption of Liquor	Ν	67.00	\$	100.00	33.0%
Permits - Parking in the Mall - Temporary N \$ 17.00 \$ 18.00 5.6% Permits - Parking in the Mall - Delivery 12 months (Single) N \$ 180.00 \$ 370.00 2.7% Permits - Parking in the Mall - Delivery 12 months (Multiple) N \$ 560.00 \$ 370.00 2.7% Permits - Temporary Camping N \$ 525.00 \$ 540.00 2.8% Schedule 13 Permit to Burn N \$ 67.00 \$ 70.00 4.3% Event and Permits Insurance N \$ 67.00 \$ 31.00 3.2% Itinerant Trader Application Fee N \$ 67.00 \$ 70.00 4.3% Itinerant Trader Full Year N \$ 67.00 \$ 70.00 4.3% Itinerant Trader Single Day N \$ 67.00 \$ 70.00 4.3% Itinerant Trader Single Day N \$ 67.00 \$ 77.00 4.3% Itinerant Trader Single Day N \$ 560.00 \$ 577.00 2.9% <td< td=""><td>Permits - Fireworks</td><td>Ν</td><td>-</td><td>\$</td><td>100.00</td><td></td></td<>	Permits - Fireworks	Ν	-	\$	100.00	
Permits - Parking in the Mall - Delivery 12 months (Single) N \$ 180.00 \$ 185.00 2.7% Permits - Farking in the Mall - Delivery 12 months (Multiple) N \$ 360.00 \$ 370.00 2.7% Permits - Emporary Camping N \$ 525.00 \$ 540.00 2.7% Schedule 13 Permit to Burn N \$ 57.00 \$ 70.00 4.3% Permits - Busking N \$ 67.00 \$ 70.00 4.3% Event and Permit Insurance N \$ 67.00 \$ 100.00 33.0% Itinerant Trader Full Year N \$ 67.00 \$ 690.00 2.9% Itinerant Trader Fower Charge Per Day N \$ 67.00 \$ 690.00 2.8% Itinerant Trader Single Day N \$ 650.00 \$ 77.00 0.0% Itinerant Trader Single Day N \$ 550.00 \$ 77.00 2.9% Local Laws Fines N \$ 95.00 \$ 98.00 0.9% Local Laws Fines	Permits - Event - Commercial	Ν	 67.00	\$	100.00	33.0%
Permits - Parking in the Mall - Delivery 12 months (Multiple) N \$ 360.00 \$ 370.00 2.7% Permits - Temporary Camping N \$ 525.00 \$ 540.00 2.8% Schedule 13 Permit to Burn N \$ 67.00 \$ 70.00 4.3% Permits - Busking N \$ 67.00 \$ 70.00 4.3% Event and Permit Insurance N \$ 67.00 \$ 100.00 33.0% Itinerant Trader Application Fee N \$ 67.00 \$ 670.00 \$ 990.00 2.9% Itinerant Trader Full Year N \$ 67.00 \$ 70.00 0.0% Itinerant Trader Full Year N \$ 67.00 \$ 70.00 2.9% Itinerant Trader Sesonal Permit (6 months) N \$ 450.00 \$ 463.00 2.8% Itinerant Trader Single Day N \$ 500.00 \$ 577.00 2.9% Local Laws Fines N \$ 200.00 \$ 200.00 0.0% Invoromental Protection Act Fine Y \$ 340.00 \$ 359.70 0.98.00 3.1% Impounded ttems N \$ 98.00 <td>Permits - Parking in the Mall - Temporary</td> <td>Ν</td> <td>17.00</td> <td>· ·</td> <td>18.00</td> <td>5.6%</td>	Permits - Parking in the Mall - Temporary	Ν	17.00	· ·	18.00	5.6%
Permits - Temporary Camping N \$ 525.00 \$ 540.00 2.8% Schedule 13 Permit to Burn N \$ 67.00 \$ 70.00 4.3% Event and Permit Insurance N \$ 67.00 \$ 70.00 4.3% Event and Permit Insurance N \$ 67.00 \$ 70.00 4.3% Event and Permit Insurance N \$ 67.00 \$ 70.00 4.3% Itimerant Trader Application Fee N \$ 67.00 \$ 100.00 33.0% Itimerant Trader Foll Year N \$ 670.00 \$ 70.00 4.3% Itimerant Trader Sagonal Permit (6 months) N \$ 450.00 \$ 463.00 2.8% Itimerant Trader Single Day N \$ 670.00 \$ 77.00 2.9% Itimerant Trader Single Day N \$ 500.00 \$ 577.00 2.9% Local Laws Fines N \$ 200.00 \$ 200.00 0.0% Environmental Protection Act Fine V \$ 340.00 \$ 350.00 2.9% Impounded vehicles - release N \$ 98.00 3.1% Impounded vehicles - releas	Permits - Parking in the Mall - Delivery 12 months (Single)	Ν	180.00	\$	185.00	2.7%
Schedule 13 Permit to Burn N \$ 67.00 \$ 70.00 4.3% Permits - Busking N \$ 67.00 \$ 70.00 4.3% Event and Permit Insurance N \$ 30.00 \$ 31.00 3.2% Itinerant Trader Application Fee N \$ 67.00 \$ 100.00 33.0% Itinerant Trader Power Charge Per Day N \$ 67.00 \$ 7.00 0.0% Itinerant Trader Seasonal Permit (6 months) N \$ 450.00 \$ 70.00 4.3% Itinerant Trader Weekend Trade (Fri-Sun Only) N \$ 657.00 \$ 77.00 2.9% Local Laws Fines N \$ 200.00 \$ 359.70 2.9% 200.00 \$ 359.70 359.70 0.0% 31.60 2.9% 148.50 \$ 153.00 2.9% 31.60 2.9% 31.60 2.9% 31.60 2.9% 31.60 2.9% 31.60 2.9% 35.00 0.0%	Permits - Parking in the Mall - Delivery 12 months (Multiple)	Ν	360.00	\$	370.00	2.7%
Permits - Busking N \$ 67.00 \$ 70.00 4.3% Event and Permit Insurance N \$ 67.00 \$ 70.00 3.3% Itinerant Trader Application Fee N \$ 67.00 \$ 100.00 33.3% Itinerant Trader Application Fee N \$ 67.00 \$ 690.00 2.9% Itinerant Trader Power Charge Per Day N \$ 7.00 \$ 7.00 0.0% Itinerant Trader Single Day N \$ 67.00 \$ 70.00 4.3% Itinerant Trader Weekend Trade (Fri-Sun Only) N \$ 667.00 \$ 77.00 0.0% Local Laws Fines N \$ 200.00 \$ 200.00 0.0% Local Laws Fines N \$ 95.00 \$ 98.00 3.1% Impounded tems N \$ 95.00 \$ 98.00 3.1% Impounded vehicles - release N \$ 95.00 \$ 98.00	Permits - Temporary Camping	Ν	 525.00	\$	540.00	2.8%
Event and Permit Insurance N \$ 30.00 \$ 31.00 3.2% Itinerant Trader Application Fee N \$ 670.00 \$ 100.00 33.0% Itinerant Trader Full Year N \$ 670.00 \$ 690.00 2.9% Itinerant Trader Power Charge Per Day N \$ 7.00 \$ 7.00 0.0% Itinerant Trader Seasonal Permit (6 months) N \$ 450.00 \$ 463.00 2.8% Itinerant Trader Weekend Trade (Fri-Sun Only) N \$ 560.00 \$ 77.00 2.9% Local Laws Fines N \$ 200.00 \$ 200.00 0.0% Environmental Protection Act Fine Y \$ 359.70 \$ 398.00 3.1% Impounded tems N \$ 95.00 \$ 98.00 3.1% Impounded vehicles - release N \$ 340.00 \$ 350.00 2.0% Street Rider - User Charges N \$ 95.00 <td>Schedule 13 Permit to Burn</td> <td>Ν</td> <td>67.00</td> <td>\$</td> <td>70.00</td> <td>4.3%</td>	Schedule 13 Permit to Burn	Ν	67.00	\$	70.00	4.3%
Itinerant Trader Application Fee N \$ 67.00 \$ 100.00 33.0% Itinerant Trader Full Year N \$ 670.00 \$ 690.00 2.9% Itinerant Trader Sangal Pernit (6 months) N \$ 7.00 \$ 7.00 0.0% Itinerant Trader Sangal Pernit (6 months) N \$ 450.00 \$ 463.00 2.8% Itinerant Trader Sangal Pernit (6 months) N \$ 670.00 \$ 70.00 4.3% Itinerant Trader Sangal Pernit (6 months) N \$ 670.00 \$ 70.00 4.3% Itinerant Trader Weekend Trade (Fri-Sun Only) N \$ 560.00 \$ 20.00 0.0% Local Laws Fines N \$ 200.00 \$ 20.00 0.0% Environmental Protection Act Fine Y \$ 350.00 2.9% 148.50 \$ 153.00 2.9% Impounded Items N \$ 340.00 \$ 350.00 2.9% Sale of impoun	Permits - Busking	Ν	67.00		70.00	4.3%
Itinerant Trader Full Year N \$ 670.00 \$ 690.00 2.9% Itinerant Trader Fugle Per Day N \$ 7.00 \$ 7.00 0.0% Itinerant Trader Seasonal Permit (6 months) N \$ 450.00 \$ 463.00 2.8% Itinerant Trader Single Day N \$ 67.00 \$ 7.00 4.3% Itinerant Trader Single Day N \$ 560.00 \$ 577.00 2.9% Local Laws Fines N \$ 200.00 \$ 200.00 0.0% Environmental Protection Act Fine Y \$ 359.70 \$ 359.70 0.0% Impounded tems N \$ 95.00 \$ 98.00 3.1% Impounded vehicles - towing Y \$ 148.50 \$ 133.00 2.9% Sale of impounded vehicles Y \$ 50.00 \$ 577.00 2.0% Street Rider - User Charges N \$ \$ 50.00 <td< td=""><td>Event and Permit Insurance</td><td>Ν</td><td>\$ 30.00</td><td>\$</td><td>31.00</td><td>3.2%</td></td<>	Event and Permit Insurance	Ν	\$ 30.00	\$	31.00	3.2%
Itinerant Trader Power Charge Per Day N \$ 7.00 \$ 7.00 0.0% Itinerant Trader Seasonal Permit (6 months) N \$ 450.00 \$ 463.00 2.8% Itinerant Trader Single Day N \$ 67.00 \$ 70.00 4.3% Itinerant Trader Weekend Trade (Fri-Sun Only) N \$ 560.00 \$ 577.00 2.9% Local Laws Fines N \$ 200.00 \$ 200.00 0.0% Environmental Protection Act Fine Y \$ 359.70 \$ 359.70 0.0% Impounded tems N \$ 95.00 \$ 98.00 3.1% Impounded vehicles - release N \$ 340.00 \$ 350.00 2.9% Sale of impounded vehicles Y \$ 148.50 \$ 153.00 2.9% Street Rider - User Charges N Gold Coin Donation Donation Donation Per Day Y \$ 110.00 0.0% PARKIN	Itinerant Trader Application Fee	Ν	 67.00	\$	100.00	33.0%
Itinerant Trader Seasonal Permit (6 months) N \$ 450.00 \$ 463.00 2.8% Itinerant Trader Seasonal Permit (6 months) N \$ 67.00 \$ 70.00 4.3% Itinerant Trader Weekend Trade (Fri-Sun Only) N \$ 560.00 \$ 577.00 2.9% Local Laws Fines N \$ 200.00 \$ 200.00 0.0% Environmental Protection Act Fine Y \$ 359.70 \$ 359.70 0.0% Impounded items N \$ 95.00 \$ 98.00 3.1% Impounded vehicles - release N \$ 340.00 \$ 350.00 2.9% Sale of impounded vehicles To sale of impounded vehicles Y \$ 148.50 \$ 153.00 2.9% Sale of impounded vehicles To sale of impounded vehicles Y \$ 10.00 2.0% N Gold Coin Donation Donation Donation Donation - Per Day Y \$	Itinerant Trader Full Year	Ν	670.00	\$	690.00	2.9%
Itinerant Trader Single Day N \$ 67.00 \$ 70.00 4.3% Itinerant Trader Weekend Trade (Fri-Sun Only) N \$ 560.00 \$ 577.00 2.9% Local Laws Fines N \$ 200.00 \$ 200.00 0.0% Environmental Protection Act Fine Y \$ 359.70 \$ 359.70 0.0% LOCAL LAWS - Impounded items N \$ 95.00 \$ 98.00 3.1% Impounded vehicles - release N \$ 340.00 \$ 350.00 2.9% Sale of impounded vehicles Y \$ 50.00 \$ 51.00 2.9% Street Rider - User Charges Y \$ 50.00 \$ 51.00 2.9% Per Day Y \$ 27.00 \$ 27.00 \$ 27.00 0.0% Per Week Y \$ 110.00 \$ 110.00 0.0% PARKING - Meter Bag Permits - Builder (per bay) Y \$ 27.00 \$ 27.00 0.0% Per Day Y \$	Itinerant Trader Power Charge Per Day	Ν	\$ 7.00	\$	7.00	0.0%
Itinerant Trader Weekend Trade (Fri-Sun Only) N \$ 560.00 \$ 577.00 2.9% Local Laws Fines N \$ 200.00 \$ 200.00 0.0% Environmental Protection Act Fine Y \$ 359.70 \$ 359.70 0.0% LOCAL LAWS - Impounded items N \$ 95.00 \$ 98.00 3.1% Impounded vehicles - release N \$ 340.00 \$ 350.00 2.9% Impounded vehicles - release N \$ 340.00 \$ 350.00 2.9% Sale of impounded vehicles Y \$ 148.50 \$ 153.00 2.9% Street Rider - User Charges N \$ 6old Coin Donation Gold Coin Donation Donation - Per Day Y \$ 27.00 \$ 27.00 0.0% Per Week Y \$ 110.00 0.0% - Per Day Y \$ 27.00 \$ 27.00 0.0% PARKING - Meter Bag Permits Promotional (per bay) - - - <td>Itinerant Trader Seasonal Permit (6 months)</td> <td>Ν</td> <td>450.00</td> <td>\$</td> <td>463.00</td> <td>2.8%</td>	Itinerant Trader Seasonal Permit (6 months)	Ν	450.00	\$	463.00	2.8%
Local Laws Fines N \$ 200.00 \$ 200.00 0.0% Environmental Protection Act Fine Y \$ 359.70 \$ 359.70 0.0% LOCAL LAWS - Impounded items N \$ 95.00 \$ 359.70 0.0% Impounded tems N \$ 95.00 \$ 98.00 3.1% Impounded vehicles - release N \$ 94.00 \$ 350.00 2.9% Sale of impounded vehicles towing Y \$ 148.50 \$ 153.00 2.9% Sale of impounded vehicles Y \$ 50.00 \$ 51.00 2.0% NEIGHBOURHOODS Street Rider - User Charges N Gold Coin Donation Donation Donation Donation Per Day Y \$ 27.00 \$ 27.00 0.0% PARKING - Meter Bag Permits - Builder (per bay) Y \$ 27.00 \$ 27.00 0.0% PARKING - On Street Parking (per bay) Y \$ <td>Itinerant Trader Single Day</td> <td>Ν</td> <td>\$ 67.00</td> <td>\$</td> <td>70.00</td> <td>4.3%</td>	Itinerant Trader Single Day	Ν	\$ 67.00	\$	70.00	4.3%
Environmental Protection Act Fine Y \$ 359.70 \$ 359.70 0.0% LOCAL LAWS - Impounded items N \$ 95.00 \$ 98.00 3.1% Impounded tems N \$ 95.00 \$ 98.00 3.1% Impounded vehicles - release N \$ 340.00 \$ 350.00 2.9% Sale of impounded vehicles Y \$ 148.50 \$ 153.00 2.9% Sale of impounded vehicles Y \$ 148.50 \$ 153.00 2.9% Sale of impounded vehicles Y \$ 0.00 \$ 51.00 2.0% NEIGHBOURHOODS Y \$ 0.00 \$ 51.00 2.0% Per Day Per bay Y \$ 27.00 \$ 27.00 0.0% PARKING - Meter Bag Permits - Builder (per bay) Y \$ 110.00 \$ 110.00 0.0% PARKING - Meter Bag Permits Promotional (per bay) Y \$ 27.00 \$ 27.00 0.0% PARKING - On Street Parking (per bay) Y <td>Itinerant Trader Weekend Trade (Fri-Sun Only)</td> <td>Ν</td> <td>\$ 560.00</td> <td>\$</td> <td>577.00</td> <td>2.9%</td>	Itinerant Trader Weekend Trade (Fri-Sun Only)	Ν	\$ 560.00	\$	577.00	2.9%
LOCAL LAWS - Impounded items N \$ 95.00 \$ 98.00 3.1% Impounded vehicles - release N \$ 340.00 \$ 350.00 2.9% Impounded vehicles - towing Y \$ 148.50 \$ 153.00 2.9% Sale of impounded vehicles - towing Y \$ 50.00 \$ 51.00 2.9% NeiGHBOURHOODS Y \$ 50.00 \$ 51.00 2.0% NEIGHBOURHOODS Y \$ 50.00 \$ 51.00 2.0% Per Day Y \$ 27.00 \$ 27.00 0.0% Per Week Y \$ 110.00 0.0% 94 94 110.00 0.0% PARKING - Meter Bag Permits Promotional (per bay) Y \$ 150 \$ 1.50 0.0% Parkes (per hour) Y \$ 150 \$ 1.50 0.0% PARKING - On Street Parking (per bay) Y \$ 1.50 \$ <td< td=""><td>Local Laws Fines</td><td>Ν</td><td>\$ 200.00</td><td>\$</td><td>200.00</td><td>0.0%</td></td<>	Local Laws Fines	Ν	\$ 200.00	\$	200.00	0.0%
Impounded Items N \$ 95.00 \$ 98.00 3.1% Impounded vehicles - release N \$ 340.00 \$ 350.00 2.9% Impounded vehicles - towing Y \$ 148.50 \$ 153.00 2.9% Sale of impounded vehicles Y \$ 50.00 \$ 51.00 2.9% Sale of impounded vehicles Y \$ 50.00 \$ 51.00 2.9% Sale of impounded vehicles Y \$ 50.00 \$ 51.00 2.9% Sale of impounded vehicles Y \$ 50.00 \$ 51.00 2.9% Sale of impounded vehicles Y \$ 50.00 \$ 51.00 2.9% Meter Supervalue West Street Rider - User Charges N Gold Coin Donation Don% <t< td=""><td>Environmental Protection Act Fine</td><td>Y</td><td>\$ 359.70</td><td>\$</td><td>359.70</td><td>0.0%</td></t<>	Environmental Protection Act Fine	Y	\$ 359.70	\$	359.70	0.0%
Impounded vehicles - release N \$ 340.00 \$ 350.00 2.9% Impounded vehicles - towing Y \$ 148.50 \$ 153.00 2.9% Sale of impounded vehicles Y \$ 50.00 \$ 51.00 2.0% NEIGHBOURHOODS Y \$ 50.00 \$ 51.00 2.0% Street Rider - User Charges N Gold Coin Gold Coin Donation Donation Per Day Y \$ 27.00 \$ 27.00 0.0% Per Week Y \$ 110.00 0.0% PARKING - Meter Bag Permits Promotional (per bay) V \$ 27.00 0.0% PARKING - On Street Parking (per bay) V \$ 27.00 \$ 27.00 0.0% PARKING - On Street Parking (per bay) Y \$ 1.50 \$ 0.0% PARKING - On Street Car Park (per hour) Y \$ 1.50 \$ 0.0% Fryers Street Car Park (per hour) Y \$ <td< td=""><td>LOCAL LAWS - Impounded items</td><td></td><td></td><td></td><td></td><td></td></td<>	LOCAL LAWS - Impounded items					
$\begin{tabular}{ c c c c c } \hline Impounded vehicles - towing & Y & $ 148.50 & $ 153.00 & $ 2.9\% \\ \hline Sale of impounded vehicles & Y & $ 50.00 & $ 51.00 & $ 2.0\% \\ \hline NEIGHBOURHOODS & & & & & & & & & & & & & & & & & & &$	Impounded Items	Ν	\$ 95.00	\$	98.00	3.1%
Sale of impounded vehicles Y \$ 50.00 \$ 51.00 2.0% NEIGHBOURHOODS Street Rider - User Charges N Gold Coin Donation Gold Coin Donation Gold Coin Donation PARKING - Meter Bag Permits - Builder (per bay) Y \$ 27.00 \$ 27.00 0.0% Per Day Y \$ 27.00 \$ 27.00 0.0% Per Week Y \$ 110.00 \$ 0.0% PARKING - Meter Bag Permits Promotional (per bay) Per Day Y \$ 27.00 \$ 27.00 0.0% PARKING - On Street Parking (per bay) V \$ 27.00 \$ 27.00 0.0% PARKING - Off Street Car Parks (per bay) V \$ 1.50 \$ 1.50 0.0% PARKING - Off Street Car Park (per hour) Y \$ 1.50 \$ 1.50 0.0% Fryers Street Car Park (per hour) Y \$ 1.50 \$ 1.50 0.0% Fryers/Edward Street Car Park (per hour) Y \$ 1.50 \$ 1.50 0.0% Ma	Impounded vehicles - release	Ν	340.00	\$	350.00	2.9%
NEIGHBOURHOODS Street Rider - User Charges N Gold Coin Donation Gold Coin Donation PARKING - Meter Bag Permits - Builder (per bay) Y \$ 27.00 \$ 27.00 0.0% Per Day Y \$ 27.00 \$ 27.00 0.0% Per Week Y \$ 110.00 \$ 110.00 0.0% Per Week Y \$ 27.00 \$ 27.00 0.0% Per Week Y \$ 110.00 \$ 110.00 0.0% PARKING - Meter Bag Permits Promotional (per bay) Y \$ 27.00 \$ 27.00 0.0% Per Day Y \$ 27.00 \$ 27.00 0.0% 0.0% PARKING - On Street Parking (per bay) Y \$ 1.50 0.0% Meters (per hour) Y \$ 1.50 \$ 1.50 0.0% Fryers Street Car Park (per hour) Y \$ 1.50 \$ 1.50 0.0% Fryers/Edward Street Car Park (per hour) Y \$ 1.50 \$ 1.50 0.0% Maude Street Car Park (per hour) Y \$ 1.50 \$ 1.50 0.0%	Impounded vehicles - towing	Y	\$ 148.50	\$	153.00	2.9%
Street Rider - User Charges N Gold Coin Donation Gold Coin Donation PARKING - Meter Bag Permits - Builder (per bay) Per Day Y \$ 27.00 \$ 27.00 0.0% Per Week Y \$ 110.00 \$ 110.00 0.0% Per Week Y \$ 110.00 \$ 110.00 0.0% PARKING - Meter Bag Permits Promotional (per bay) Y \$ 27.00 \$ 27.00 0.0% PARKING - On Street Parking (per bay) Y \$ 27.00 \$ 27.00 0.0% PARKING - On Street Parking (per bay) Y \$ 1.50 0.0% 0.0% PARKING - Off Street Car Parks - Outer CBD Y \$ 1.50 0.0% Edward Street Car Park (per hour) Y \$ 1.50 0.0% Fryers/Edward Street Car Park (per hour) Y \$ 1.50 0.0% Fryers/Edward Street Car Park (per hour) Y \$ 1.50 0.0% Maude Street Car Park (per hour) Y<	Sale of impounded vehicles	Y	\$ 50.00	\$	51.00	2.0%
N Donation Donation Donation PARKING - Meter Bag Permits - Builder (per bay) Y \$ 27.00 \$ 27.00 0.0% Per Day Y \$ 27.00 \$ 27.00 0.0% Per Week Y \$ 110.00 \$ 110.00 0.0% PARKING - Meter Bag Permits Promotional (per bay) Y \$ 27.00 \$ 27.00 0.0% PARKING - Meter Bag Permits Promotional (per bay) Y \$ 27.00 \$ 27.00 0.0% PARKING - On Street Parking (per bay) Y \$ 27.00 \$ 27.00 0.0% PARKING - Off Street Car Parking (per bay) Y \$ 1.50 \$ 0.0% PARKING - Off Street Car Park (per hour) Y \$ 1.50 \$ 0.0% Fryers Street Car Park (per hour) Y \$ 1.50 \$ 0.0% Fryers/Edward Street Car Park (per hour) Y \$ 1.50 \$ 0.0% Maude Street Car Park (per ho	NEIGHBOURHOODS					
PARKING - Meter Bag Permits - Builder (per bay) V \$ 27.00 \$ 27.00 0.0% Per Day Y \$ 110.00 \$ 110.00 0.0% Per Week Y \$ 110.00 \$ 110.00 0.0% PARKING - Meter Bag Permits Promotional (per bay) Y \$ 27.00 \$ 27.00 0.0% PARKING - On Street Parking (per bay) Y \$ 27.00 \$ 27.00 0.0% PARKING - On Street Parking (per bay) Y \$ 27.00 \$ 27.00 0.0% PARKING - On Street Parking (per bay) Y \$ 1.50 \$ 0.0% PARKING - Off Street Car Parks (per bay) Y \$ 1.50 \$ 0.0% PARKING - Off Street Car Park (per hour) Y \$ 1.50 \$ 0.0% Fryers Street Car Park (per hour) Y \$ 1.50 \$ 0.0% Fryers/Edward Street Car Park (per hour) Y \$ 1.50 \$ 0.0%	Street Rider - User Charges	N	Gold Coin		Gold Coin	_
Per Day Y \$ 27.00 \$ 27.00 0.0% Per Week Y \$ 110.00 \$ 110.00 0.0% PARKING - Meter Bag Permits Promotional (per bay) Y \$ 27.00 \$ 27.00 0.0% Par Day Y \$ 27.00 \$ 27.00 0.0% PARKING - On Street Parking (per bay) Y \$ 1.50 \$ 1.50 0.0% PARKING - Off Street Car Parks - Outer CBD Y \$ 1.50 \$ 1.50 0.0% Edward Street Car Park (per hour) Y \$ 1.50 \$ 1.50 0.0% Fryers/Edward Street Car Park (per hour) Y \$ 1.50 \$ 1.50 0.0% Maude Street Car Park (per hour) Y \$ 1.50 \$ 1.50 0.0%		11	Donation		Donation	
Per Week Y \$ 110.00 \$ 110.00 0.0% PARKING - Meter Bag Permits Promotional (per bay) Y \$ 27.00 \$ 27.00 0.0% Par Day Y \$ 27.00 \$ 27.00 0.0% PARKING - On Street Parking (per bay) Y \$ 1.50 \$ 1.50 0.0% PARKING - Off Street Car Parks (per bay) Y \$ 1.50 \$ 1.50 0.0% PARKING - Off Street Car Parks - Outer CBD Y \$ 1.50 \$ 1.50 0.0% Edward Street Car Park (per hour) Y \$ 1.50 \$ 1.50 0.0% Fryers/Edward Street Car Park (per hour) Y \$ 1.50 \$ 1.50 0.0% Maude Street Car Park (per hour) Y \$ 1.50 \$ 1.50 0.0% PARKING - Off Street Car Park (per hour) Y \$ 1.50 \$ 1.50 0.0% Maude Street Car Park (per hour) Y \$ 1.50 \$ 1.50 0.0% PARKING - Off Street Car Park (per hour)<	PARKING - Meter Bag Permits - Builder (per bay)					
PARKING - Meter Bag Permits Promotional (per bay) Per Day Y \$ 27.00 \$ 27.00 0.0% PARKING - On Street Parking (per bay) Meters (per hour) Y \$ 1.50 \$ 1.50 0.0% PARKING - On Street Parking (per bay) Meters (per hour) Y \$ 1.50 \$ 1.50 0.0% PARKING - Off Street Car Parks - Outer CBD Edward Street Car Park (per hour) Y \$ 1.50 \$ 0.0% Fryers Street Car Park (per hour) Y \$ 1.50 \$ 1.50 0.0% Fryers/Edward Street Car Park (per hour) Y \$ 1.50 \$ 1.50 0.0% Maude Street Car Park (per hour) Y \$ 1.50 \$ 1.50 0.0% PARKING - Off Street Car Parks - Inner CBD High Rowe Car Park (per hour) Y \$ 1.50 \$ 1.50 0.0% Stewart Street Car Park (per hour) Y \$ 1.50	Per Day	Y	27.00	\$	27.00	0.0%
Per Day Y \$ 27.00 \$ 27.00 0.0% PARKING - On Street Parking (per bay) V \$ 1.50 \$ 1.50 0.0% Meters (per hour) Y \$ 1.50 \$ 1.50 0.0% PARKING - Off Street Car Parks - Outer CBD Y \$ 1.50 \$ 1.50 0.0% Edward Street Car Park (per hour) Y \$ 1.50 \$ 1.50 0.0% Fryers Street Car Park (per hour) Y \$ 1.50 \$ 1.50 0.0% Fryers/Edward Street Car Park (per hour) Y \$ 1.50 \$ 1.50 0.0% Maude Street Car Park (per hour) Y \$ 1.50 \$ 1.50 0.0% PARKING - Off Street Car Park (per hour) Y \$ 1.50 \$ 1.50 0.0% Maude Street Car Park (per hour) Y \$ 1.50 \$ 1.50 0.0% PARKING - Off Street Car Parks - Inner CBD V \$ 1.50 \$ 1.50 0.0% Bewart Street Car Park (per hour) Y </td <td>Per Week</td> <td>Y</td> <td>\$ 110.00</td> <td>\$</td> <td>110.00</td> <td>0.0%</td>	Per Week	Y	\$ 110.00	\$	110.00	0.0%
PARKING - On Street Parking (per bay)Meters (per hour)Y\$ 1.50 \$ 1.50 0.0%PARKING - Off Street Car Parks - Outer CBDEdward Street Car Park (per hour)Y\$ 1.50 \$ 1.50 0.0%Fryers Street Car Park (per hour)Y\$ 1.50 \$ 1.50 0.0% Fryers/Edward Street Car Park (per hour)Y\$ 1.50 \$ 1.50 0.0% Maude Street Car Park (per hour)Y\$ 1.50 \$ 1.50 0.0% Maude Street Car Park (per hour)Y\$ 1.50 \$ 1.50 0.0% Maude Street Car Park (per hour)Y\$ 1.50 \$ 1.50 0.0% Maude Street Car Park (per hour)Y\$ 1.50 \$ 1.50 0.0% Maude Street Car Park (per hour)Y\$ 1.50 \$ 0.0% Method Car Park (per hour)Y\$ 1.50 \$ 0.0% West Walk Car Park (per hour)Y\$ 1.50 \$ 0.0%	PARKING - Meter Bag Permits Promotional (per bay)					
Meters (per hour) Y \$ 1.50 \$ 1.50 0.0% PARKING - Off Street Car Parks - Outer CBD V \$ 1.50 \$ 1.50 0.0% Edward Street Car Park (per hour) Y \$ 1.50 \$ 1.50 0.0% Fryers Street Car Park (per hour) Y \$ 1.50 \$ 1.50 0.0% Fryers/Edward Street Car Park (per hour) Y \$ 1.50 \$ 1.50 0.0% Maude Street Car Park (per hour) Y \$ 1.50 \$ 1.50 0.0% Maude Street Car Park (per hour) Y \$ 1.50 \$ 1.50 0.0% PARKING - Off Street Car Parks - Inner CBD Y \$ 1.50 \$ 1.50 0.0% High Rowe Car Park (per hour) Y \$ 1.50 \$ 1.50 0.0% Stewart Street Car Park (per hour) Y \$ 1.50 \$ 1.50 0.0% West Walk Car Park (per hour) Y \$ 1.50		Y	\$ 27.00	\$	27.00	0.0%
PARKING - Off Street Car Parks - Outer CBDEdward Street Car Park (per hour)Y\$ 1.50 \$ 1.50 0.0% Fryers Street Car Park (per hour)Y\$ 1.50 \$ 1.50 0.0% Fryers/Edward Street Car Park (per hour)Y\$ 1.50 \$ 1.50 0.0% Maude Street Car Park (per hour)Y\$ 1.50 \$ 1.50 0.0% Maude Street Car Park (per hour)Y\$ 1.50 \$ 1.50 0.0% PARKING - Off Street Car Parks - Inner CBDY\$ 1.50 \$ 1.50 0.0% High Rowe Car Park (per hour)Y\$ 1.50 \$ 1.50 0.0% Stewart Street Car Park (per hour)Y\$ 1.50 \$ 1.50 0.0% West Walk Car Park (per hour)Y\$ 1.50 \$ 1.50 0.0%	PARKING - On Street Parking (per bay)					
Edward Street Car Park (per hour)Y\$ 1.50 \$ 1.50 0.0%Fryers Street Car Park (per hour)Y\$ 1.50 \$ 1.50 0.0%Fryers/Edward Street Car Park (per hour)Y\$ 1.50 \$ 1.50 0.0%Maude Street Car Park (per hour)Y\$ 1.50 \$ 1.50 0.0%PARKING - Off Street Car Parks - Inner CBDY\$ 1.50 \$ 1.50 0.0%High Rowe Car Park (per hour)Y\$ 1.50 \$ 1.50 0.0%Stewart Street Car Park (per hour)Y\$ 1.50 \$ 1.50 0.0% West Walk Car Park (per hour)Y\$ 1.50 \$ 1.50 0.0%		Y	\$ 1.50	\$	1.50	0.0%
Fryers Street Car Park (per hour)Y\$ 1.50 \$ 1.50 0.0%Fryers/Edward Street Car Park (per hour)Y\$ 1.50 \$ 1.50 0.0%Maude Street Car Park (per hour)Y\$ 1.50 \$ 1.50 0.0%PARKING - Off Street Car Parks - Inner CBDHigh Rowe Car Park (per hour)Y\$ 1.50 \$ 1.50 0.0%Stewart Street Car Park (per hour)Y\$ 1.50 \$ 1.50 0.0%West Walk Car Park (per hour)Y\$ 1.50 \$ 1.50 0.0%	PARKING - Off Street Car Parks - Outer CBD					
Fryers/Edward Street Car Park (per hour)Y\$ 1.50 \$ 1.50 0.0%Maude Street Car Park (per hour)Y\$ 1.50 \$ 1.50 0.0%PARKING - Off Street Car Parks - Inner CBDHigh Rowe Car Park (per hour)Y\$ 1.50 \$ 1.50 0.0%Stewart Street Car Park (per hour)Y\$ 1.50 \$ 1.50 0.0%West Walk Car Park (per hour)Y\$ 1.50 \$ 1.50 0.0%	Edward Street Car Park (per hour)	Y	1.50	-	1.50	0.0%
Maude Street Car Park (per hour) Y \$ 1.50 \$ 1.50 0.0% PARKING - Off Street Car Parks - Inner CBD Y \$ 1.50 \$ 1.50 0.0% High Rowe Car Park (per hour) Y \$ 1.50 \$ 1.50 0.0% Stewart Street Car Park (per hour) Y \$ 1.50 \$ 1.50 0.0% West Walk Car Park (per hour) Y \$ 1.50 \$ 1.50 0.0%	Fryers Street Car Park (per hour)	Y	\$ 1.50	\$	1.50	0.0%
PARKING - Off Street Car Parks - Inner CBD High Rowe Car Park (per hour) Y \$ 1.50 \$ 1.50 0.0% Stewart Street Car Park (per hour) Y \$ 1.50 \$ 1.50 0.0% West Walk Car Park (per hour) Y \$ 1.50 \$ 1.50 0.0%						
High Rowe Car Park (per hour) Y \$ 1.50 \$ 1.50 0.0% Stewart Street Car Park (per hour) Y \$ 1.50 \$ 1.50 0.0% West Walk Car Park (per hour) Y \$ 1.50 \$ 1.50 0.0%		Y	\$ 1.50	\$	1.50	0.0%
Stewart Street Car Park (per hour) Y \$ 1.50 \$ 1.50 0.0% West Walk Car Park (per hour) Y \$ 1.50 \$ 1.50 0.0%						
West Walk Car Park (per hour) Y \$ 1.50 \$ 1.50 0.0%						
	· ·	Y			1.50	
Wyndham Mall Car Park (per hour) Y \$ 1.50 \$ 0.0%			1.50		1.50	0.0%
	Wyndham Mall Car Park (per hour)	Y	\$ 1.50	\$	1.50	0.0%

Description of Fees and Charges	GST		2018/2019		2019/2020	Variance
	Y/N		Fee Inc GST		Fee Inc GST	(%)
PARKING - Permits						
Annual Parking Permit (designated car parks)	Y	\$	1,380.00	\$	1,380.00	0.0%
RIVERLINKS - Eastbank: Commercial Hire						
Entire Venue (Per Event)	Y	\$	2,155.00	\$	2,220.00	2.9%
Auditorium (Per Event)	Y	\$	-	\$	1,700.00	
Large Function Space - Function Room 1 & 2 (Per Event)	Y	\$	1,235.00	\$	1,270.00	2.8%
Large Function Space - Function Room 1 & 2 (Per Performance)	Y	\$	1,600.00	\$	1,650.00	3.0%
Large Function Space - Function Room 1 & 2 (Business hours - 4 hours max)	Y	\$	750.00	\$	770.00	2.6%
Small Function Space - Function Room 1 or 2 (Per Event)	Y	\$	930.00	\$	960.00	3.1%
Small Function Space - Function Room 1 or 2 (Business hours - 4 hours max)	Y	\$	430.00	\$	460.00	6.5%
Rehearse/Set up (8 hours max)	Y	\$	560.00	\$	575.00	2.6%
Venue Layover (lost hire opportunity)	Y	\$	440.00	\$	455.00	3.3%
Subsequent extra concerts in same day (fee per concert)	Y	\$	960.00	\$	990.00	3.0%
Dinner Change Over - from full hire	Y	\$	1,000.00	\$	1,000.00	0.0%
Four Hours (Set up and longer hours will incur additional charges)	Y	\$	200.00	\$	200.00	0.0%
Large Alex Rigg Meeting Room (Per Event)	Y	\$	250.00	\$	255.00	2.0%
Large Alex Rigg Meeting Room (Business hours - 4 hours max)	Y	\$	155.00	\$	160.00	3.1%
Small Alex Rigg Meeting Room (Per Event)	Y	\$	155.00	\$	160.00	3.1%
RIVERLINKS - Eastbank: Community Hire						
Entire Venue (Per Event)	Y	\$	1,535.00	\$	1,580.00	2.8%
Large Function Space - Function Room 1 & 2 (Per Event)	Y	\$	1,125.00	\$	1,160.00	3.0%
Small Function Space - Function Room 1 or 2 (Per Event)	Y	\$	660.00	\$	680.00	2.9%
Rehearse/Set up (8 hours max)	Y	\$	425.00	\$	435.00	2.3%
Venue Layover (lost hire opportunity)	Y	\$	310.00	\$	320.00	3.1%
Subsequent extra concerts in same day (fee per concert)	Y	\$	825.00	\$	850.00	2.9%
Large Alex Rigg Meeting Room (Per Event)	Y	\$	175.00	\$	180.00	2.8%
Large Alex Rigg Meeting Room (Business hours - 4 hours max)	Y	\$	-	\$	110.00	
Small Alex Rigg Meeting Room (Per Event)	Y	\$	105.00		110.00	4.5%
RIVERLINKS - Eastbank: School Hire						
Speech Night/Graduation (NO ENTRY FEE TO BE CHARGED BY HIRER)						
(Schools and educational institutions only. One per year per institution.	Y	\$	900.00	\$	925.00	2.7%
Rate not further reducible.)				•		
RIVERLINKS - Westside (Auditorium & Foyer): Commercial Hire						
Performance/Concert	Y	\$	1,510.00	\$	1,555.00	2.9%
Rehearsal (up to 8 hours)	Ŷ	\$	560.00	\$	575.00	2.6%
Subsequent extra concerts in the same day (fee per concert)	Ŷ	\$	760.00	\$	780.00	2.6%
Venue layover (lost hire opportunity)	Ŷ	\$	440.00	\$	455.00	3.3%
RIVERLINKS - Westside (Auditorium & Foyer): Community Hire	<u> </u>	Ŷ	110.00	Ŷ	133.00	5.570
Performance/Concert (Per Event)	Y	\$	1,060.00	\$	1,090.00	2.8%
Rehearsal (up to 8 hours max)	Y	\$	425.00	\$	435.00	2.3%
Subsequent extra concerts in same day (fee per concert)	Y	\$	670.00	\$	690.00	2.9%
Venue layover (lost hire opportunity)	Y	ې \$	310.00	ې \$	320.00	3.1%
RIVERLINKS - Westside - Rotary Rooms	1	ڔ	510.00	ڔ	520.00	5.170
Rotary Rooms (per hour - min \$160; max \$450)	Y	\$	80.00	\$	80.00	0.0%
Notary Nooms (per nour - min 2100, max 2430)	T	ç	00.00	ç	60.00	0.0%

Description of Fees and Charges			2018/2019		2019/2020	
	GST		Fee		Fee	Variance
	Y/N		Inc GST		Inc GST	(%)
RIVERLINKS - Marketing and Administration						
Box Office - Outside venues Standard Ticket Build	Y	\$	66.00	\$	70.00	5.7%
Box Office - Promoter Ticket	Y	\$	0.75	\$	0.80	6.3%
Box Office - Ticket build surcharge - over standard	Y	\$	33.00	\$	35.00	5.7%
Box Office - Ticket printing fee - min 100	Y	\$	0.20	\$	0.20	0.0%
Commission on marchandise in conjunction with an event	Y		As per		As per	
Commission on merchandise in conjunction with an event	ř		contract		contract	-
RIVERLINKS - Riverlinks Membership						
Riverlinks Membership - Gold	Y	\$	60.00	\$	60.00	0.0%
Riverlinks Membership - Gold Concession	Y	\$	50.00	\$	50.00	0.0%
Riverlinks Membership - Silver	Y	\$	30.00	\$	30.00	0.0%
Riverlinks Membership - Silver Concession	Y	\$	25.00	\$	25.00	0.0%
PLANNING						
Extension of time to a permit 1st request	Ν	\$	195.10	\$	205.00	4.8%
Extension of time to a permit 2nd request	Ν	\$	390.20	\$	410.00	4.8%
Extension of time to a permit 3rd request or more	Ν	\$	585.30	\$	620.00	5.6%
Full Copy Title Searches for Clients	Ν	\$	61.60	\$	63.50	3.0%
Full Copy Covenant/Plan Only	Ν	\$	22.00	\$	23.50	6.4%
Secondary Consent for class 2,3,7, 8 & 9 applications	Ν	\$	195.10	\$	205.00	4.8%
Secondary Consent (other than class 2,3,7, 8 & 9 applications)	Ν	\$	585.30	\$	620.00	5.6%
Pre application written advice	Ν	\$	115.00	\$	125.00	8.0%
Request for Copies of Planning Permit and Plans	Ν	\$	61.60	\$	63.50	3.0%
Individual Person Infringement Fee	Ν	\$	805.95	\$	826.10	2.4%
Company Infringement Fee	Ν	\$	1,611.90	\$	1,652.20	2.4%
Notice in Newspaper	Ν		Cost + GST		Cost + GST	-
Sign on Site	Ν	\$	23.00	\$	24.50	6.1%
Mail Out (per letter)	Ν	\$	4.00	\$	4.50	11.1%
Printing and Copying A4 (Black & White)	Ν	\$	0.50		0.50	0.0%
Printing and Copying A3 (Black & White)	Ν	\$	1.00	\$	1.00	0.0%
Printing and Copying A4 (Colour)	Ν	\$	1.00	\$	1.00	0.0%
Printing and Copying A3 (Colour)	N	\$	1.50	\$	1.50	0.0%
Scanning A4 and A3 (per page)	N	\$	0.50	\$	0.50	0.0%
Scanning - Plotter (per page)	<u>N</u>	\$	5.00	\$	5.00	0.0%
Objective Connect Re-Activation (2 weeks access)	N	\$ \$	30.00	\$ \$	30.00	0.0%
USB Stick PARKS, SPORT & RECREATION - Sports Fields - Deakin Reserve	N	Ş	15.00	Ş	15.00	0.0%
GVFL Extra Event Fee	Y	\$	731.50	\$	804.65	9.1%
GVFL Extra Event Fee GVFL Prelim & Grand Final	Y	<u>ې</u> \$	5,852.00	ې \$	6,437.20	9.1%
PARKS, SPORT & RECREATION - Sports Fields - Regular Use	I	ç	3,832.00	Ş	0,437.20	9.170
Key Replacement	Y	\$	-	\$	25.00	
5 Star Facility Hourly Rate:	I	ڔ	-	ç	25.00	
Junior Training - 5 Star Facility	Y	\$	4.40	\$	5.50	20.0%
Deakin Reserve - Junior AFL	Y	\$	45.10	\$	47.30	4.7%
Deakin Reserve - Junior Cricket	Y	\$	24.20	ې \$	25.30	4.7%
Deakin Reserve - Senior AFL	Y	\$	75.90	ې \$	79.20	4.2%
Deakin Reserve - Senior ArL	Y Y	ې \$	39.60	ې \$	40.70	2.7%
Sports Precinct Main Soccer Pitch - Junior Soccer	Y	ې \$	18.70	ې \$	19.80	5.6%
Sports Precinct Main Soccer Pitch - Senior Soccer	Y	ې \$	31.90	ې \$	31.90	0.0%
Synthetic Athletics Track - SLAC	Y Y	<u>ې</u> \$	31.90	ې \$	31.90	<u> </u>
Synthetic Athletics Hack - SLAC	I	ډ	54.10	ډ	55.20	5.170

Description of Fees and Charges			2018/2019		2019/2020	
	GST		Fee		Fee	Variance
	Y/N		Inc GST		Inc GST	(%)
Synthetic Athletics Track - Training - Junior	Y	\$	7.70	\$	8.80	12.5%
Synthetic Athletics Track - Training - Senior	Y	\$	75.90	\$	78.10	2.8%
Synthetic Athletics Track - Daily Hire - Primary	Y	\$	127.60	\$	132.00	3.3%
Synthetic Athletics Track - Daily Hire - Secondary	Y	\$	214.50	\$	220.00	2.5%
4 Star Facility Hourly Rate:						
Junior Training - 4 Star Facility	Y	\$	2.20	\$	4.40	50.0%
John Riordan Oval - Junior AFL	Y	\$	28.60	\$	29.70	3.7%
John Riordan Oval - Junior Cricket	Y	\$	14.30	\$	15.40	7.1%
John Riordan Oval - Senior AFL	Y	\$	47.30	\$	48.40	2.3%
John Riordan Oval - Senior Cricket	Y	\$	25.30	\$	26.40	4.2%
John Riordan Oval - Senior Training	Y	\$	47.30	\$	48.40	2.3%
Mooroopna Recreation Reserve Main Oval - Junior AFL	Y	\$	28.60	\$	29.70	3.7%
Mooroopna Recreation Reserve Main Oval - Senior AFL	Y	\$	47.30	\$	48.40	2.3%
Mooroopna Recreation Reserve Main Oval - Senior Cricket	Y	\$	25.30	\$	26.40	4.2%
Mooroopna Recreation Reserve Main Oval - Senior Training	Y	\$	47.30	\$	48.40	2.3%
Rumbalara Sports Field - Junior AFL	Y	\$	28.60	\$	29.70	3.7%
Rumbalara Sports Field - Junior Soccer	Y	\$	12.10	\$	13.20	8.3%
Rumbalara Sports Field - Senior AFL	Y	\$	47.30	\$	48.40	2.3%
Rumbalara Sports Field - Senior Soccer	Y	\$	19.80	\$	20.90	5.3%
Sports Precinct Main Soccer Pitch #2 - Junior Soccer	Y	\$	12.10	\$	13.20	8.3%
Sports Precinct Main Soccer Pitch #2 - Senior Soccer	Y	\$	19.80	\$	20.90	5.3%
Sports Precinct - Synthetic Multipurpose Field	Y	\$	42.90	\$	44.00	2.5%
Tatura Park Western Oval - Junior AFL	Y	\$	28.60	\$	29.70	3.7%
Tatura Park Western Oval - Junior Cricket	Y	\$	15.40	\$	16.50	6.7%
Tatura Park Western Oval - Senior AFL	Y	\$	47.30	\$	49.50	4.4%
Tatura Park Western Oval - Senior Cricket	Y	\$	25.30	\$	26.40	4.2%
3 Star Facility Hourly Rate:						
Junior Training - 3 Star Facility	Y	\$	2.20	\$	3.30	33.3%
Frank Howley Oval - Junior AFL	Y	\$	15.40	\$	16.50	6.7%
Frank Howley Oval - Junior Cricket	Y	\$	11.00	\$	12.10	9.1%
Frank Howley Oval - Junior Soccer	Y	\$	8.80	\$	9.90	11.1%
Frank Howley Oval - Senior AFL	Y	\$	25.30	\$	26.40	4.2%
Frank Howley Oval - Senior Cricket	Y	\$	17.60	\$	18.70	5.9%
Frank Howley Oval - Senior Soccer	Y	\$	14.30	\$	15.40	7.1%
Kialla Park Main Oval - Junior AFL	Y	\$	16.50	\$	17.60	6.3%
Kialla Park Main Oval - Junior Cricket	Y	\$	11.00	\$	12.10	9.1%
Kialla Park Main Oval - Senior AFL	Y	\$	28.60	\$	29.70	3.7%
Kialla Park Main Oval - Senior Cricket	Y	\$	17.60	\$	18.70	5.9%
McGuire Oval - Junior AFL	Y	\$	20.90	\$	22.00	5.0%
McGuire Oval - Junior Cricket	Y	\$	11.00	\$	12.10	9.1%
McGuire Oval - Junior Rugby	Y	\$	4.40	\$	5.50	20.0%
McGuire Oval - Junior Soccer	Y	\$	5.50	\$	6.60	16.7%
McGuire Oval - Senior AFL	Y	\$	34.10	\$	35.20	3.1%
McGuire Oval - Senior Cricket	Y	\$	17.60	\$	18.70	5.9%
McGuire Oval - Senior Soccer	Y	\$	14.30	\$	15.40	7.1%
Sports Precinct Multipurpose Field 1 - Junior Soccer	Ŷ	\$	5.50	\$	6.60	16.7%
Sports Precinct Multipurpose Field 1 - Senior AFL	Ŷ	\$	14.30	\$	15.40	7.1%
Sports Precinct Multipurpose Field 1 - Senior Soccer	Ŷ	\$	14.30	\$	15.40	7.1%
Sports Precinct Multipurpose Field 2 - Junior Soccer	Ŷ	\$	5.50	\$	6.60	16.7%
	•	7	2.00	7	0.00	_0.770

Description of Fees and Charges	OCT	2	2018/2019		2019/2020	Manianaa
	GST		Fee		Fee	Variance
	Y/N		Inc GST		Inc GST	(%)
Sports Precinct Multipurpose Field 2 - Senior AFL	Y	\$	14.30	\$	15.40	7.1%
Sports Precinct Multipurpose Field 2 - Senior Soccer	Y	\$	14.30	\$	15.40	7.1%
Sports Precinct Multipurpose Field 3 - Junior Soccer	Y	\$	5.50	\$	6.60	16.7%
Sports Precinct Multipurpose Field 3 - Senior AFL	Y	\$	14.30	\$	15.40	7.1%
Sports Precinct Multipurpose Field 3 - Senior Soccer	Y	\$	14.30	\$	15.40	7.1%
Sports Precinct Multipurpose Field 4 - Junior Soccer	Y	\$	5.50	\$	6.60	16.7%
Sports Precinct Multipurpose Field 4 - Senior AFL	Y	\$	14.30	\$	15.40	7.1%
Sports Precinct Multipurpose Field 4 - Senior Soccer	Y	\$	14.30	\$	15.40	7.1%
Sports Precinct Multipurpose Field 5 - Junior Soccer	Y	\$	5.50	\$	6.60	16.7%
Sports Precinct Multipurpose Field 5 - Senior AFL	Y	\$	14.30	\$	15.40	7.1%
Sports Precinct Multipurpose Field 5 - Senior Soccer	Y	\$	14.30	\$	15.40	7.1%
Sports Precinct Multipurpose Field 6 - Junior Soccer	Y	\$	5.50	\$	6.60	16.7%
Sports Precinct Multipurpose Field 6 - Senior AFL	Y	\$	14.30	\$	15.40	7.1%
Sports Precinct Multipurpose Field 6 - Senior Soccer	Y	\$	14.30	\$	15.40	7.1%
Sports Precinct Multipurpose Field 7 - Junior Soccer	Y	\$	5.50	\$	6.60	16.7%
Sports Precinct Multipurpose Field 7 - Senior AFL	Y	\$	14.30	\$	15.40	7.1%
Sports Precinct Multipurpose Field 7 - Senior Soccer	Y	\$	14.30	\$	15.40	7.1%
Vibert Reserve Eastern Sports Field - Junior AFL	Y	\$	20.90	\$	22.00	5.0%
Vibert Reserve Eastern Sports Field - Junior Cricket	Y	\$	9.90	\$	11.00	10.0%
Vibert Reserve Eastern Sports Field - Junior Rugby	Y	\$	7.70	\$	8.80	12.5%
Vibert Reserve Eastern Sports Field - Junior Soccer	Y	\$	5.50	\$	6.60	16.7%
Vibert Reserve Eastern Sports Field - Senior AFL	Y	\$	22.00	\$	23.10	4.8%
Vibert Reserve Eastern Sports Field - Senior Rugby	Y	\$	12.10	\$	13.20	8.3%
Vibert Reserve Eastern Sports Field - Senior Soccer	Y	\$	14.30	\$	15.40	7.1%
Vibert Reserve Western Sports Field - Junior AFL	Y	\$	20.90	\$	22.00	5.0%
Vibert Reserve Western Sports Field - Junior Cricket	Y	\$	9.90	\$	11.00	10.0%
Vibert Reserve Western Sports Field - Junior Rugby	Y	\$	7.70	\$	8.80	12.5%
Vibert Reserve Western Sports Field - Junior Soccer	Y	\$	5.50	\$	6.60	16.7%
Vibert Reserve Western Sports Field - Senior AFL	Y	\$	22.00	\$	23.10	4.8%
Vibert Reserve Western Sports Field - Senior Cricket	Y	\$	13.20	\$	14.30	7.7%
Vibert Reserve Western Sports Field - Senior Rugby	Y	\$	12.10	\$	13.20	8.3%
Vibert Reserve Western Sports Field - Senior Soccer	Y	\$	14.30	\$	15.40	7.1%
2 Star Facility Hourly Rate:						
Junior Training - 2 Star Facility	Y	\$	2.20	\$	2.20	0.0%
John Gray Oval - Junior AFL	Y	\$	20.90	\$	22.00	5.0%
John Gray Oval - Junior Cricket	Y	\$	11.00	\$	12.10	9.1%
John Gray Oval - Senior AFL	Y	\$	28.60	\$	29.70	3.7%
John Gray Oval - Senior Cricket	Y	\$	17.60	\$	18.70	5.9%
Jim McGregor Oval - Junior AFL	Y	\$	6.60	\$	7.70	14.3%
Jim McGregor Oval - Junior Cricket	Y	\$	4.40	\$	5.50	20.0%
Jim McGregor Oval - Senior Cricket	Y	\$	8.80	\$	9.90	11.1%
Leon Heath Oval - Junior AFL	Y	\$	6.60	\$	7.70	14.3%
Leon Heath Oval - Junior Cricket	Y	\$	4.40	\$	5.50	20.0%
Leon Heath Oval - Senior AFL	Y	\$	11.00	\$	12.10	9.1%
Leon Heath Oval - Senior Cricket	Y	\$	8.80	\$	9.90	11.1%
Mooroopna Park Recreation Reserve Oval 4 - Junior AFL	Y	\$	6.60	\$	7.70	14.3%
Mooroopna Park Recreation Reserve Oval 4 - Junior Cricket	Y	\$	4.40	\$	5.50	20.0%
Mooroopna Park Recreation Reserve Oval 4 - Senior AFL	Ŷ	\$	11.00	\$	12.10	9.1%
Mooroopna Park Recreation Reserve Oval 4 - Senior Cricket	Ŷ	\$	8.80	\$	9.90	11.1%
	-	r		r	-	

Description of Fees and Charges	CCT		2018/2019		2019/2020	Marianaa
	GST Y/N		Fee		Fee	Variance (%)
	1710		Inc GST		Inc GST	(70)
Mooroopna Park Recreation Reserve Oval 4 - Touch Football	Y	\$	11.00	\$	12.10	9.1%
Wilmot Road PS Oval - Junior AFL	Y	\$	6.60	\$	7.70	14.3%
Chas Johnson Reserve - Junior AFL	Y	\$	7.70	\$	8.80	12.5%
Chas Johnson Reserve - Junior Soccer	Y	\$	2.20	\$	3.30	33.3%
Chas Johnson Reserve - Senior AFL	Y	\$	13.20	\$	14.30	7.7%
Howley Oval II - Junior AFL	Y	\$	7.70	\$	8.80	12.5%
Howley Oval II - Junior Soccer	Y	\$	2.20	\$	3.30	33.3%
Howley Oval II - Senior AFL	Y	\$	13.20	\$	14.30	7.7%
Howley Oval II - Junior Cricket	Y	\$	7.70	\$	8.80	12.5%
Howley Oval II - Senior Cricket	Y	\$	12.10	\$	13.20	8.3%
Kialla Park Recreation Reserve Oval 2 - Junior AFL	Y	\$	7.70	\$	8.80	12.5%
Kialla Park Recreation Reserve Oval 2 - Senior AFL	Y	\$	13.20	\$	14.30	7.7%
Kialla Park Recreation Reserve Oval 2 - Junior Cricket	Y	\$	6.60	\$	7.70	14.3%
Kialla Park Recreation Reserve Oval 2 - Senior Cricket	Y	\$	11.00	\$	12.10	9.1%
Kialla West Recreation Reserve - Junior AFL	Y	\$	-	\$	29.70	
Kialla West Recreation Reserve - Junior Cricket	Y	\$	-	\$	16.50	
Kialla West Recreation Reserve - Senior Cricket	Y	\$	-	\$	26.40	
Victory Oval - Junior AFL	Y	\$	1.10	\$	2.20	50.0%
Victory Oval - Junior Soccer	Y	\$	2.20	\$	3.30	33.3%
Victory Oval - Junior Cricket	Y	\$	4.40	\$	5.50	20.0%
Victory Oval - Senior Cricket	Y	\$	8.80	\$	9.90	11.1%
PARKS, SPORT & RECREATION - Sports Fields - Major Events or Finals						
5 Star Facility % of Gate	Y	1	1% of Gate	11	% of Gate -	-
2, 3 or 4 Star Facility % of Gate	Y		5% of Gate	5	% of Gate -	-
Major Event Irregular Use	Y	\$	1,650.00	\$	1,699.50	2.9%
PARKS, SPORT & RECREATION - Outdoor Sports Facilities Concessions (ap	ply to S	por	ts Fields an	d H	ard courts or	nly)
High Volume/Low Participation (per cent of rate to be paid)	Y	3	0% of Rate	З	80% of Rate	-
Sports Development (per cent of rate to be paid)	Y	2	0% of Rate	2	20% of Rate	-
Commercial Use (per cent of rate)	Y		As Per		As Per	_
	I		Agreement		Agreement	-
PARKS, SPORT & RECREATION - Sports Pavilions (Seasonal Fees)						
Large Catering/Social - Seasonal	Y	\$	1,078.00	\$	1,122.00	3.9%
Medium Catering/Social - Seasonal	Y	\$	572.00	\$	594.00	3.7%
Small Catering/Social - Seasonal	Y	\$	251.90	\$	264.00	4.6%
Large Change Rooms - Seasonal	Y	\$	863.50	\$	891.00	3.1%
Medium Change Rooms - Seasonal	Y	\$	502.70	\$	517.00	2.8%
Small Change Rooms - Seasonal	Y	\$	215.60	\$	220.00	2.0%
Large Catering/Social- Outside Season use	Y	\$	-	\$	561.00	
Medium Catering/Social - Outside Season Use	Y	\$	-	\$	297.00	
Large Change Rooms - Outside Season Use	Y	\$	-	\$	445.50	
Medium Change Rooms - Outside season Use	Y	\$	-	\$	258.50	
Large Catering/Social - Daily	Y	\$	-	\$	94.50	
Medium Catering/Social - Daily	Y	\$	-	\$	51.50	
Large Change Rooms - Daily	Y	\$	-	\$	84.00	
Medium Change Rooms - Daily	Y	\$	-	\$	44.50	
Small Change Rooms - Daily	Y	\$	-	\$	19.00	
Sports Precinct Main Pavilion Function Space and Kitchen - Daily Hire	Y	ć		ć		1 20/
(External Users)	Y	\$	500.50	\$	522.50	4.2%

Description of Fees and Charges	CCT		2018/2019	2019/2020	Variance
	GST Y/N		Fee	Fee	(%)
	171		Inc GST	Inc GST	(70)
PARKS, SPORT & RECREATION - Sports Fields and Outdoor Courts Flood	Lights Ho				
Cost Per Lux Used (All Locations)	Y	\$	0.15	\$ 0.20	25.0%
PARKS, SPORT & RECREATION - Sports Fields - Line Marking, Scoring App	paratus a		Additional	-	
Sports Field Set Out and Initial Line Paint	Y	\$	272.80	\$ 286.45	4.8%
Sports Finals Logo Line marking	Y	\$	962.50	\$ 1,010.65	4.8%
Standard Line Painting with Existing Set Out - Per Sports Field	Y	\$	136.40	\$ 143.20	4.7%
PARKS, SPORT & RECREATION - Deposits and Insurance					
Key Deposit (per key)	N	\$	100.00	\$ 103.00	2.9%
Major Event Deposit High Risk	Y	\$	5,500.00	\$ 5,672.70	3.0%
Event Deposit Casual Use	N	\$	200.00	\$ 206.00	2.9%
Event Deposit High Risk	N	\$	1,000.00	\$ 1,030.00	2.9%
Event Deposit Low Risk	N	\$	500.00	\$ 515.00	2.9%
PARKS, SPORT & RECREATION - Parks and Public Open Space					
4 Star Facility - Monthly Market Booking	Y	\$	294.80	\$ 303.60	2.9%
5 Star Facility - Monthly Market Booking	Y	\$	584.10	\$ 601.70	2.9%
Minor Community Event in Council Park (under 50 people)	У	\$	62.70	\$ 110.00	43.0%
Weddings in Council Parks	Y	\$	234.30	\$ 275.00	14.8%
Community Not for Profit Organisation - Market Fee	Y	\$	103.40	\$ 106.70	3.1%
PARKS, SPORT & RECREATION - Victoria Park Lake					
VPL User (seasonal fee)	Y	\$	583.00	\$ 660.00	11.7%
VPL Water Body Hourly Hire - Exclusive Use	Y	\$	168.30	\$ 176.00	4.4%
INDOOR SPORTS STADIUMS - Shepparton and Tatura					
Change Rooms Cleaning Fee - Hourly Fee	Y	\$	-	\$ 56.50	
INDOOR SPORTS STADIUMS - Programs					
Group Fitness (10 visit multi pass)	Y	\$	51.75	\$ 53.30	2.9%
Group Fitness (20 visit multi pass)	Y	\$	103.50	\$ 106.60	2.9%
Indoor Sports - Group Fitness	Y	\$	6.90	\$ 7.10	2.8%
Indoor Sports - Netball - Per Team	Y	\$	64.00	\$ 66.00	3.0%
Keen-Agers Table Tennis	Y	\$	4.70	\$ 4.90	4.1%
Social Badminton	Y	\$	4.70	\$ 4.90	4.1%
Non Instructed - Group Fitness (10 visit multi pass)	Y	\$	-	\$ 36.80	
Non Instructed Group Fitness (20 visit multi pass)	Y	\$	-	\$ 73.50	
Rock - Netball	Y	\$	-	\$ 7.10	
INDOOR SPORTS STADIUMS - Sports Court hire					
Peak Hourly Rate (5:00pm to 12:00am) - Shepparton	Y	\$	52.85	\$ 50.00	(5.7%)
Off Peak Hourly Rate (12:00am to 5:00pm) - Shepparton	Y	\$	28.30	\$ 29.20	3.1%
Flat Hourly Rate - Tatura	Y	\$	28.30	\$ 29.20	3.1%
4 Court Daily Rate - Weekend Foundation User Group	Y	\$	683.55	\$ 705.00	3.0%
4 Court Daily Rate - Weekend Non Foundation User Group	Y	\$	995.00	\$ 1,026.00	3.0%
Junior Development/Training	Y	\$	28.30	\$ 29.20	3.1%
Commercial Exclusive Daily Rate	Y	\$	2,229.00	\$ 2,295.00	2.9%
INDOOR SPORTS STADIUMS - Casual use - per person					
Casual Indoor Stadium User Fee	Y	\$	-	\$ 4.00	
10 Visit Casual Court Hire	Y	\$	27.75	\$ 34.00	18.4%
20 Visit Casual Court Hire	Y	\$	55.50	\$ 68.00	18.4%
INDOOR SPORTS STADIUMS - Multi Purpose, Meeting Room Hire and Cla	eaning F	ee			
Shepparton Sports Stadium - Multi Purpose Room Hourly Rate	Y	\$	-	\$ 50.00	
Tatura Stadium - Meeting Room - Hourly Hire Rate	Y	\$	-	\$ 29.20	
Sports Stadium Set up, Pack up, Cleaning fee - Hourly Rate	Y	\$	41.80	\$ 56.50	26.0%

Description of Fees and Charges			2018/2019	2019/2020	
	GST		Fee	Fee	Variance
	Y/N		Inc GST	Inc GST	(%)
PRINTING - Municipality Plans					
A0	Y	\$	10.45	\$ 10.80	3.2%
A1	Y	\$	6.60	\$ 6.80	2.9%
_A3	Y	\$	2.20	\$ 2.30	4.3%
<u>A2</u>	Y	\$	4.40	\$ 4.55	3.3%
SALEYARDS - (Effective 1 January 2020) - Yard Dues					
Bulls (per head)	Y	\$	22.50	\$ 22.50	0.0%
Sheep (per head)	Y	\$	1.05	\$ 1.05	0.0%
Calves sold on cattle sale day (per head)	Y	\$	4.55	\$ 4.55	0.0%
Calves ordinary Monday sale (per head)	Y	\$	3.30	\$ 3.30	0.0%
Cattle Unweighed (per head - Sale Day Only)	Y	\$	13.80	\$ 13.80	0.0%
Cattle Unweighed (per head - Special/Store Sale)	Y	\$	12.55	\$ 12.55	0.0%
Cattle Weighed: Single (per head)	Y	\$	15.75	\$ 15.75	0.0%
Cattle Weighed: 2-5 head (per head)	Y	\$	13.35	\$ 13.35	0.0%
Cattle Weighed: 6+ head (per head)	Y	\$	10.75	\$ 10.75	0.0%
SALEYARDS - (Effective 1 January 2020) - Misc. Charges					
Private Use of Yards for holding stock non-sale days (per head per day)	Y	\$	2.40	\$ 2.40	0.0%
Private Use of Yards for holding stock sale days (per head per day)	Y	\$	6.90	\$ 6.90	0.0%
Private weighing of Cattle including scanning (per head)	Y	\$	9.20	\$ 9.20	0.0%
Truck Wash user charges - 1 July 2019 - 31 December 2019 (per minute)	Y	\$	1.15	\$ 1.15	0.0%
Truck Wash user charges - 1 January 2020 - 30 June 2020 (per minute)	Y	\$	1.20	\$ 1.20	0.0%
Ordinary Sales (each) plus per head fees below	Y	\$	158.60	\$ 158.60	0.0%
Special Sales (each) plus per head fees below	Y	\$	250.90	\$ 250.90	0.0%
SALEYARDS - (Effective 1 January 2020) - Selling Fees					
Plus Bulls (per head)	Y	\$	2.40	\$ 2.40	0.0%
Plus Calves (per head)	Y	\$	0.45	\$ 0.45	0.0%
Plus Cattle (per head)	Y	\$	1.25	\$ 1.25	0.0%
Plus Sheep (per head)	Y	\$	0.20	\$ 0.20	0.0%
Horses and Camels (per head)	Y	\$	15.80	\$ 15.80	0.0%
SHEPPARTON ART MUSEUM					
Education Programs	Y	\$	44.00	\$ 44.00	0.0%
SHEPPARTON SHOWGROUNDS **May be varied subject to commercial ag	greeme	nts			
Shepparton Showgrounds - Chair Hire (Each)	Y	\$	3.05	\$ 3.05	0.0%
Shepparton Showgrounds - Open Space Full Arena (COMMERCIAL)	Y	\$	1,225.00	\$ 1,225.00	0.0%
Shepparton Showgrounds - Open Space Full Arena (COMMUNITY)	Y	\$	816.00	\$ 816.00	0.0%
Shepparton Showgrounds - Open Space Half Arena (COMMERCIAL)	Y	\$	715.00	\$ 715.00	0.0%
Shepparton Showgrounds - Open Space Half Arena (COMMUNITY)	Y	\$	510.00	\$ 510.00	0.0%
Shepparton Showgrounds - Sporting Groups Open Space (per hour)	Y	\$	42.65	\$ 42.65	0.0%
Shepparton Showgrounds - Sporting Groups Light Tower (per hour)	Y	\$	15.30	\$ 15.30	0.0%
Shepparton Showgrounds - Acoustic Curtain hire	Y	\$	306.00	\$ 306.00	0.0%
Shepparton Showgrounds - Bump in/out days (COMMERCIAL)	Y	\$	305.00	\$ 305.00	0.0%
Shepparton Showgrounds - Bump in/out days (COMMUNITY)	Y	\$	205.00	\$ 205.00	0.0%
Shepparton Showgrounds - Circus Bookings (EVENT DAY)	Y	\$	665.00	\$ 665.00	0.0%
Shepparton Showgrounds - Circus Bookings (NON-EVENT DAY)	Y	\$	510.00	\$ 510.00	0.0%
Shepparton Showgrounds - Full venue (COMMERCIAL)	Y	\$	4,590.00	\$ 4,590.00	0.0%
Shepparton Showgrounds - Full venue (COMMUNITY)	Y	\$	3,165.00	\$ 3,165.00	0.0%
Shepparton Showgrounds - Full Venue excluding MPP (COMMERCIAL)	Y	\$	3,060.00	\$ 3,060.00	0.0%
Shepparton Showgrounds - Full Venue excluding MPP (COMMUNITY)	Y	\$	1,890.00	\$ 1,890.00	0.0%
Shepparton Showgrounds - Grandstand Ceremony	Y	\$	205.00	\$ 205.00	0.0%

Description of Fees and Charges	OCT		2018/2019		2019/2020	Varianco
	GST Y/N		Fee		Fee	Variance
	TIN		Inc GST		Inc GST	(%)
Shepparton Showgrounds - Grandstand Photos	Y	\$	82.00	\$	82.00	0.0%
Shepparton Showgrounds - Grandstand Function Room	Y	\$	280.50	\$	280.50	0.0%
Shepparton Showgrounds - Hard Stand Static Use (COMMUNITY)	Y	\$	280.50	\$	280.50	0.0%
Shepparton Showgrounds - Hard Stand Static Use (COMMERCIAL)	Y	\$	510.00	\$	510.00	0.0%
Shepparton Showgrounds - Hard Stand Driving Events (COMMUNITY)	Y	\$	460.00	\$	460.00	0.0%
Shepparton Showgrounds - Hard Stand Driving Events (COMMERCIAL)	Y	\$	510.00	\$	510.00	0.0%
Shepparton Showgrounds - Portable grandstand, per unit per event	Y	\$	51.00	\$	51.00	0.0%
Shepparton Showgrounds - High Street grassed area	Y	\$	205.00	\$	205.00	0.0%
Shepparton Showgrounds - Portable stage hire	Y	\$	82.00	\$	82.00	0.0%
Shepparton Showgrounds - Light tower, per unit per night	Y	\$	51.00	\$	51.00	0.0%
Shepparton Showgrounds - McIntosh Centre Foyer Only (COMMUNITY)	Y	\$	385.00	\$	385.00	0.0%
Shepparton Showgrounds - McIntosh Centre Kitchen Only (COMMUNITY)	Y	\$	235.00	\$	235.00	0.0%
Shepparton Showgrounds - McIntosh Centre Full Facility (COMMUNITY)	Y	\$	835.00	\$	835.00	0.0%
Shepparton Showgrounds - McIntosh Centre Main Room & Foyer	Y	\$	680.00	\$	680.00	0.0%
Shepparton Showgrounds - McIntosh Foyer Only (COMMERCIAL)	Y	\$	615.00	\$	615.00	0.0%
Shepparton Showgrounds - McIntosh Full Facility (COMMERCIAL)	Y	\$	1,225.00	\$	1,225.00	0.0%
Shepparton Showgrounds - McIntosh Kitchen Only (COMMERCIAL)	Y	\$	306.00	\$	306.00	0.0%
Shepparton Showgrounds - McIntosh Main Room & Foyer (COMMERCIAL)	Y	\$	1,020.00	\$	1,020.00	0.0%
Shepparton Showgrounds - Multi Purpose Pavilion Full Space	Y	\$	1,840.00	\$	1,840.00	0.0%
Shepparton Showgrounds - Multi Purpose Pavilion Full Space	Y	\$	2,550.00	\$	2,550.00	0.0%
Shepparton Showgrounds - Multi Purpose Pavilion Half Space	Y	\$	1,530.00	\$	1,530.00	0.0%
Shepparton Showgrounds - Multi Purpose Pavilion Half Space	Y	\$	1,020.00	\$	1,020.00	0.0%
Shepparton Showgrounds - Multi Purpose Pavilion Third Space	Y	\$	715.00	\$	715.00	0.0%
Shepparton Showgrounds - Promenades with power	Y	\$	205.00	\$	205.00	0.0%
Shepparton Showgrounds - Trestle Table Hire (each)	Y	\$	6.10	\$	6.10	0.0%
TATURA PARK - Indoor Arena		-				
Tatura Park - Indoor Arena per half day	Y	\$	255.00	\$	260.00	1.9%
Tatura Park - Indoor Arena per day	Y	\$	475.00	\$	480.00	1.0%
Tatura Park - Indoor Arena per night warm up	Y	\$	153.00	\$	156.00	1.9%
Tatura Park - Per Hour Casual Hire	Y	\$	76.50	\$	78.00	1.9%
TATURA PARK - Camping				-		
Tatura Park - Camping - Powered Site (per day)	Y	\$	21.50	\$	22.00	2.3%
Tatura Park - Camping - Unpowered Site (per day)	Y	\$	16.50	\$	17.00	2.9%
TATURA PARK - Measuring stand per day		·				
Tatura Park - Measuring stand (per day)	Y	\$	155.00	\$	155.00	0.0%
TATURA PARK - Outdoor Eastern Oval		·		·		
Tatura Park - Grandstand Seating (Per Seat, Per day)	Y	\$	82.00	\$	83.50	1.8%
Tatura Park - Eastern Oval (Per Day)	Y	\$	370.00	\$	375.00	1.3%
Tatura Park - Eastern Oval (Per Day in conjunction with Indoor/Outdoor						
Arena)	Y	\$	235.00	\$	240.00	2.1%
TATURA PARK - Outdoor Sand Arena						
Tatura Park - Outdoor Sand Arena (Per Day)	Y	\$	385.00	\$	390.00	1.3%
Tatura Park - Outdoor Sand Arena (Per Hour - Casual Hire)	Ŷ	\$	61.50	\$	63.00	2.4%
Tatura Park - Outdoor Sand Arena (Per Day if used in conjunction with		-				
Indoor Arena/Eastern Oval)	Y	\$	235.00	\$	240.00	2.1%

Description of Fees and Charges			2018/2019		2019/2020	
	GST		Fee		Fee	Variance
	Y/N		Inc GST		Inc GST	(%)
TATURA PARK - Stables						
Tatura Park - Stables (Per stable, per day)	Y	\$	22.50	\$	23.00	2.2%
Tatura Park - Stables five nights or more	Y		POA		POA	-
Tatura Park - Stables - Stable Cleaning (per hour)	Y	\$	45.00	\$	50.00	10.0%
Tatura Park - Stables - Whole of Facility Hire (IDW only)	Y		17,500.00		17,500.00	0.0%
TATURA PARK - Wilson Hall		,	,	Ċ	,	
Tatura Park - Eastern Oval Meeting Room (Per day)	Y	\$	255.00	\$	115.00	(121.7%)
Tatura Park - Wilson Hall Casual Rental (Per day)	Y	\$	110.00	\$	260.00	57.7%
TOURISM - MooovingArt				·		
Moooving Art - "Sponsor an existing art cow" annual sponsorship	Y	\$	583.00	\$	600.25	2.9%
Moooving Art - "Sponsor an existing art cow" six month rate	Y	\$	291.50	\$	300.00	2.8%
Moooving Art - Hire of promotional white cow - commercial rate (per day)	Y	\$	79.20	\$	82.00	3.4%
Moooving Art - Hire of promotional white cow - commercial rate (per						
week)	Y	\$	212.30	\$	220.00	3.5%
Moooving Art - Hire of promotional white cow - community rate (per day)	Y	\$	52.80	\$	55.00	4.0%
Moooving Art - Hire of promotional white cow - community rate (per week)	Y	\$	135.30	\$	140.00	3.4%
Moooving Art - hire of existing art cow - Commercial rate (per day)	Y	\$	-	\$	50.00	
Moooving Art - hire of existing art cow - Community rate (per day)	Y	\$	-	\$	30.00	
TOURISM - Visitor Information Centre		·		·		
Tour Guide - Commercial Tour Groups (Per Hour)	Y	\$	70.00	\$	70.00	0.0%
VICTORIA PARK LAKE HOLIDAY PARK *BASED ON 1-2 PEOPLE (Effective Jan	uary 1	. 20	20)	·		
Deluxe Cabin - Off Peak	Ŷ	\$, 119.60	\$	134.00	10.7%
Deluxe Cabin - Peak	Y	\$	135.20	\$	144.00	6.1%
En-suite Powered Site - Off Peak	Y	\$	43.70	\$	46.00	5.0%
En-suite Powered Site - Peak	Y	\$	54.10	\$	57.00	5.1%
Extra Adult	Y	\$	15.60	\$	16.10	3.1%
Extra Child	Y	\$	10.40	\$	10.70	2.8%
Family Deluxe Cabin - Off Peak	Y	\$	135.20	\$	144.00	6.1%
Family Deluxe Cabin - Peak	Y	\$	145.60	\$	149.00	2.3%
Luxury Lakeview Cabin - Off Peak	Y	\$	145.60	\$	154.00	5.5%
Luxury Lakeview Cabin - Peak	Y	\$	166.40	\$	170.00	2.1%
Standard Cabin - Off Peak	Y	\$	98.00	\$	108.00	9.3%
Standard Cabin - Peak	Y	\$	103.00	\$	108.00	4.6%
Non Waterfront Powered Site - Off Peak	Y	\$	33.30	\$	33.00	(0.9%)
Unpowered Site - Off Peak	Y	\$	28.10	\$	29.00	3.1%
Unpowered Site - Peak	Y	\$	31.20	\$	32.00	2.5%
Waterfront Powered Site - Off Peak	Y	\$	33.30	\$	35.00	4.9%
Waterfront Powered Site - Peak	Y	\$	38.50	\$	47.00	18.1%
Non Waterfront Powered Site - Peak	Y	\$	38.50	\$	45.00	14.4%
Drive-Thru Site - Off Peak	Y	\$	32.00	\$	33.00	3.0%
Drive-Thru Site - Peak	Y	\$	43.00	\$	45.00	4.4%
Camping Ground - Off Peak	Y	\$	28.00	\$	29.00	3.4%
Camping Ground - Peak	Ŷ	\$	31.00	\$	32.00	3.1%
Stay 4 nights pay for 3						
Stay 7 nights pay for 5						
Top Tourist members special rates - 10% off applicable rates						
Group booking of 10 or more - 10% off applicable rates						
Bedding - per pack	Y	\$	10.40	\$	10.70	2.8%
Cancellation Fees - within 14 days of arrival date	Ŷ	\$	31.20	\$	32.15	3.0%
		7	51.20	Ŷ	22.20	0.070

Description of Fees and Charges	GST	2018/2019	2019/2020	Variance
	Y/N	Fee Inc GST	Fee Inc GST	(%)
WASTE MANAGEMENT - Cosgrove Landfill (per tonne)				
Industrial/Commercial Waste	Y	\$ 174.90	\$ 178.00	1.7%
0 - 999 Tonnes of waste per annum (per tonne)	Y	\$ 174.90	\$ 178.00	1.7%
1000 - 5000 Tonnes of waste per annum (per tonne)	Y	\$ 169.95	\$ 173.00	1.8%
5001 - 8000 Tonnes of waste per annum (per tonne)	Y	\$ 164.80	\$ 168.00	1.9%
8001 - 9000 Tonnes of waste per annum (per tonne)	Y	\$ 159.00	\$ 159.00	0.0%
9001 + Tonnes of waste per annum (per tonne)	Y	\$ -	\$ 155.00	
Municipal Waste	Y	\$ 152.00	\$ 155.00	1.9%
Prescribed Waste	Y	\$ 288.00	\$ 293.00	1.7%
WASTE MANAGEMENT - General				
Red Bin - Upsize	Y	\$ 56.00	\$ 56.00	0.0%
WASTE MANAGEMENT - Transfer Stations				
Air conditioners	Y	\$ 22.00	\$ 22.65	2.9%
Tyre - Car/motorbike (clean)	Y	\$ 4.60	\$ 4.95	7.1%
Tyre - Car/motorbike (dirty)	Y	\$ 13.20	\$ 13.60	2.9%
Tyre - Car/motorbike (with rim)	Y	\$ 8.80	\$ 8.80	0.0%
Cardboard commercial (per cubic metre)	Y	\$ 7.90	\$ 8.15	3.1%
Commercial wood waste (per cubic meter)	Y	\$ 60.50	\$ 62.30	2.9%
Concrete Waste	Y	\$ 28.85	\$ 31.90	9.6%
Earthmoving	Y	\$ 22.50	\$ 22.50	0.0%
e-waste disposal (Transfer Stations)	Y	\$ 5.50	\$ 5.65	2.7%
Tyre - Forklift (large 0.45m to 0.6m)	Y	\$ 76.00	\$ 76.00	0.0%
Tyre - Forklift (small to medium)	Y	\$ 21.50	\$ 21.50	0.0%
Fridge	Y	\$ 23.10	\$ 23.80	2.9%
Gas Bottle	Y	\$ 20.00	\$ 20.60	2.9%
Handling Charge (per hour)	Y	\$ 90.50	\$ 90.50	0.0%
Industrial/Commercial Waste (per cubic metre)	Y	\$ 80.00	\$ 82.40	2.9%
Tyre - Light truck (17" rim)	Y	\$ 13.90	\$ 13.90	0.0%
Mattress disposal (Transfer Stations)	Y	\$ 27.00	\$ 27.55	2.0%
Municipal Waste (per cubic metre)	Y	\$ 56.00	\$ 57.10	1.9%
Municipal Waste (per 0.25 cubic metre)	Y	\$ 14.00	\$ 14.30	2.1%
Organics Waste	Y	\$ 39.00	\$ 39.00	0.0%
Plaster Waste	Y	\$ 25.70	\$ 26.50	3.0%
Polystyrene commercial (per cubic metre)	Y	\$ 56.00	\$ 57.10	1.9%
Recycled brick sales (Transfer Stations)	Y	\$ 22.05	\$ 22.05	0.0%
Recycled concrete sales (Transfer Stations)	Y	\$ 22.05	\$ 20.00	(10.3%)
Rubber Excavation tracks/conveyor belts	Y	\$ 219.50	\$ 219.50	0.0%
Tyre - Tractor (large over 1m)	Y	\$ 153.25	\$ 153.25	0.0%
Tyre - Tractor (small up to 1m)	Y	\$ 92.20	\$ 92.20	0.0%
Tyre - Truck (clean)	Y	\$ 17.00	\$ 17.00	0.0%
Tyre - Truck (dirty)	Y	\$ 49.95	\$ 49.95	0.0%
Tyre - Truck (with rim)	Y	\$ 19.05	\$ 19.05	0.0%
WATER PUMP TOKEN				
Water Pump Token	Y	\$ 10.20	\$ 10.60	3.8%

Description of Fees and Charges	CCT	2018/2019	2019/2020	Variance
	GST V/N	Fee	Fee	
	Y/N	Inc GST	Inc GST	(%)

Statutory Fees and Charges (Fees and Charges set by a statute)

AGED AND DISABILITY SERVICES - Aged Services Programs					
Community Meals	Ν	\$ 10.00	\$	10.50	4.8%
Meals on Wheels	Ν	\$ 10.00	\$	10.50	4.8%
Meals on Wheels - Frozen	Ν	\$ 10.00	\$	10.50	4.8%
Meals on Wheels - Full Cost Recovery	Ν	\$ 24.00	\$	25.00	4.0%
Meals on Wheels - Lighter Option	Ν	\$ 8.00	\$	8.50	5.9%
Planned Activity Group - Full Cost Recovery	Ν	\$ 83.00	\$	87.00	4.6%
Planned Activity Group - Program Only	Ν	\$ 8.00	\$	8.50	5.9%
Planned Activity Group - Program with Meal	Ν	\$ 13.50	\$	14.00	3.6%
AGED AND DISABILITY SERVICES - Low Income Range					
Home Maintenance (per hour)	Ν	\$ 13.00	\$	13.50	3.7%
Home Modifications (per hour)	Ν	\$ 13.00	\$	13.50	3.7%
Domestic Assistance (per hour)	Ν	\$ 7.00	\$	7.50	6.7%
Personal Care (per hour)	Ν	\$ 5.50	\$	6.00	8.3%
Respite Care (per hour)	Ν	\$ 3.00	\$	3.00	0.0%
AGED AND DISABILITY SERVICES - Medium Income Range					
Home Maintenance (per hour)	N	\$ 20.00	\$	21.00	4.8%
Home Modifications (per hour)	Ν	\$ 20.00	\$	21.00	4.8%
Domestic Assistance (per hour)	Ν	\$ 17.00	\$	18.00	5.6%
Personal Care (per hour)	Ν	\$ 10.00	\$	10.50	4.8%
Respite Care (per hour)	Ν	\$ 5.50	\$	6.00	8.3%
AGED AND DISABILITY SERVICES - High Income Range			·		
Home Maintenance (per hour)	N	\$ 52.50	\$	55.00	4.5%
Home Modifications (per hour)	Ν	\$ 52.50	\$	55.00	4.5%
Domestic Assistance (per hour)	Ν	\$ 35.50	\$	37.50	5.3%
Personal Care (per hour)	Ν	\$ 40.50	\$	42.50	4.7%
Respite Care (per hour)	Ν	\$ 37.50	\$	39.50	5.1%
ANIMALS - Infringements					
Animal Management Fines - 1 Penalty Unit	N	\$ 161.85	\$	164.00	1.3%
Animal Management Fines - 1.5 Penalty Units	Ν	\$ 242.00	\$	246.00	1.6%
Animal Management Fines - 2 Penalty Units	Ν	\$ 322.00	\$	327.00	1.5%
Animal Management Fines - 2.5 Penalty Units	Ν	\$ 403.00	\$	410.00	1.7%
ANIMALS - Cat Registration Fees - Effective 9 April 2020					
Standard Fee - Normal	N	\$ 140.00	\$	140.00	0.0%
Standard Fee - Pensioner	Ν	\$ 70.00	\$	70.00	0.0%
Transfer Fee	Ν	\$ 10.00	\$	10.00	0.0%
Reduced Fee if one of the following apply					
* Desexed					
* 10 years of age or over					
* Registered with an applicable organisation, if their owners are members	Ν	\$ 40.00	\$	40.00	0.0%
of a applicable organisation with which the cats are registered					
* Kept for breeding by the proprietor of a domestic animal business					
conducted on registered premises.					

scription of Fees and Charges		2	2018/2019		2019/2020	Verience	
	GST Fe		Fee		Fee	Variance	
	Y/N		Inc GST		Inc GST	(%)	
Reduced Fee - Pensioner	Ν	\$	20.00	\$	20.00	0.0%	
Reduced Fee - animal adopted from Animal Shelter or Pound (Registered	N	ć	4.00	ć	4.00	0.0%	
Domestic Animal Business) within 28 days (Initial registration only)	IN	\$	4.00	\$	4.00	0.0%	
Reduced Fee - Foster Carer (Initial registration period only)	Ν	\$	4.00	\$	4.00	0.0%	
Microchipped and desexed Cat under 6 months of age	Ν	\$	-	\$	-		
Transfer of Animal Registration from Another Council	Ν	\$	10.00	\$	10.00	0.0%	
Replacement Tag	Ν	\$	5.00	\$	5.00	0.0%	
ANIMALS - Dog Registration Fees - Effective 9 April 2020							
Standard Fee - Normal	Ν	\$	140.00	\$	140.00	0.0%	
Standard Fee - Pensioner	Ν	\$	70.00	\$	70.00	0.0%	
Transfer Fee	Ν	\$	10.00	\$	10.00	0.0%	
Reduced Fee if one of the following apply							
* Desexed							
* 10 years of age or over							
* Permanently identified in the prescribed manner (Game Management							
Authority)							
* Kept or used as or being trained to be farm working dogs	Ν	\$	40.00	\$	40.00	0.0%	
* Have undergone dog obedience training provided by or on behalf of an		Ŷ	10.00	Ŷ	10.00	0.070	
approved dog obedience training organisation							
* Registered with an applicable organisation, if the owners are members of							
the applicable organisation with which the dogs are registered							
* Kept for breeding by the proprietor of a domestic animal business							
conducted on registered premises							
Reduced Fee - Pensioner	Ν	\$	20.00	\$	20.00	0.0%	
Reduced Fee - animal adopted from Animal Shelter or Pound (Registered	N	\$	7.00	\$	7.00	0.0%	
Domestic Animal Business) within 28 days (Initial registration only)		Ŷ	7.00	Ŷ	7.00	0.070	
Reduced Fee - Foster Carer (Initial registration period only)	Ν	\$	7.00	\$	7.00	0.0%	
Microchipped Dog under 6 months of age	Ν	\$	-	\$	-		
Guide Dog	Ν	\$	-	\$	-		
Declared Dangerous, Menacing or Restricted Breed dog (other than Guard	Ν	\$	_	\$	300.00		
dog) - no discounts apply					300.00		
Declared Dangerous dog (Guard dog) - no discounts apply	Ν	\$	140.00	\$	140.00	0.0%	
Transfer of Animal Registration from Another Council	Ν	\$	20.00	\$	20.00	0.0%	
Replacement Tag	Ν	\$	10.00	\$	10.00	0.0%	
BUILDING							
Building above or Below certain facilities	Ν	\$	283.30	\$	283.30	0.0%	
Building on designated land	Ν	\$	283.30	\$	283.30	0.0%	
Building over easement vested in Council	Ν	\$	270.50	\$	270.50	0.0%	
Construction of building in land liable to flooding	Ν	\$	283.30	\$	283.30	0.0%	
Installation of Soil and Waste disposal reticulation system in unsewered							
area or construction of a building over an existing reticulation system in an	Ν	\$	270.50	\$	270.50	0.0%	
unsewered area							
Lodgement Fee	Ν	\$	118.90	\$	118.90	0.0%	
				-	270 50	0.00/	
Precaution over Street (Hoarding)	Ν	\$	270.50	\$	270.50	0.0%	
Precaution over Street (Hoarding) Projections beyond Street alignment Point of Discharge of Stormwater	N N N	\$ \$ \$	270.50 283.30 141.15	\$ \$ \$	270.50 283.30 141.15	0.0%	

GST Fee Fee Variance Variance Application for Floor Level Relaxation N \$ 270.50 \$ 270.50 0.0% Council Report and Consent X Reports N \$ 283.30 0.0% Council Report and Consent X Reports N \$ 354.10 \$ 354.10 0.0% Council Report and Consent X Reports N \$ 442.60 \$ 442.60 0.0% Council Report and Consent X Reports N \$ 553.25 5.03.0 0.0% Demolition Report and Consent A Reports N \$ 54.00 \$ 54.00 0.0% Eggl point of discharge (PBs requested) N \$ 141.15 141.15 0.0% Burol 10Vears N \$ 46.00 \$ 46.00 0.0% CMDORDATE SetVICES Teredom of Information Requests (Application Fee) N \$ 28.30 \$ 29.50 3.7% Land Information Requests (Application Fee) N \$ 28.40 \$ 2	Description of Fees and Charges	0.07	2018/2019)	2019/2020	020	
BULDING - Miss. Service Fees Inc Cold Inc Cold Application for Floor Level Relaxation N \$ 270.50 \$ 270.50 0.078 Council Report and Consent x 2 Reports N \$ 283.30 \$ 283.30 0.096 Council Report and Consent x 3 Reports N \$ 442.60 5 442.60 0.096 Council Report and Consent x 3 Reports N \$ 83.00 0.85 553.25 0.095 Demolition Report and Consent - Section 29A N \$ 83.00 0.095 Flooding/Floor Level, Planning/Sitng Requirements, Bushfire Prone Area, Termites, Gust Speed, Land Drainage, (PBS requested) N \$ 141.15 0.016 Non-Siting Council Consent and Report N \$ 283.30 0.28 0.096 BULDING - Lodging of documents - S30 of the At (Reg. 2.16) BUEyond 10 Vears N \$ 46.00 \$ 46.00 0.096 Freedoing 10 Years N \$ 46.00 \$ 46.00 0.096 Pretoluins 10 Cortificate (per tates assessment)				Fee	:	Fee		
Application for Floor Level Relaxation N \$ 270.50 \$ 270.50 \$ 270.50 \$ 270.50 \$ 270.50 \$ 270.50 0.0% Council Report and Consent x 3 Reports N \$ 354.10 \$ 354.10 \$ 354.10 \$ 354.10 \$ 354.10 \$ 354.10 \$ 354.10 \$ 354.10 \$ 354.10 \$ 354.10 \$ \$ 553.25 \$ 553.25 \$ 553.25 \$ \$ 54.00 \$ <th></th> <th>T/IN</th> <th></th> <th>Inc GST</th> <th>•</th> <th>Inc GST</th> <th>(%)</th>		T/IN		Inc GST	•	Inc GST	(%)	
Council Report and Consent x 1 Report N \$ 283.30 \$ 283.30 \$ 0.0% Council Report and Consent x 2 Reports N \$ 354.10 \$ 354.10 \$ 0.0% Council Report and Consent x 4 Reports N \$ 553.25 \$ 553.25 0.0% Fooding/Floor Level, Planning/Siting Requirements, Bushfire Prone Area, Termites, Gust Speed, Land Drainage, (PBS requested) N \$ 54.00 \$ 54.00 \$ 54.00 0.0% Regar point of discharge (PBS requested) N \$ 141.15 0.0% Non-Siting Council Consent and Report N \$ 46.00 \$ 46.00 0.0% Beyond 10 Years N \$ 46.00 \$ 46.00 0.0% CORPORATE SERVICES Teredom of Information Requests (Application Fee) N \$ 28.20 \$ 2.7.00 2.6% C-25 total ST & LT Sites - Fee Units N \$ 7.76 3.7% 2.6.30 \$ 2.6.30 \$ 2.6.30 \$ 7.7%	BUILDING - Misc. Service Fees							
Council Report and Consent x 2 Reports N \$ 354.10 \$ 354.10 \$ 354.10 \$ 354.10 \$ 354.10 \$ 354.10 \$ 354.10 \$ 354.10 \$ 354.10 \$ 353.15 \$ 353.15 \$ 353.15 \$ 353.15 \$ 353.15 \$ 353.10 \$ 156.10 \$ 160.016// 160.016// 160.016 \$ 83.00 \$ 83.00 \$ 83.00 \$ 83.00 \$ 80.00 \$ 81.00 \$ 83.00 \$ 80.00 \$ 80.00 \$ 80.00 \$ 80.00 \$ 80.00 \$ 80.00 \$ 80.00 \$ 80.00 \$ 80.00 \$ 80.00 \$ 80.00 \$ 80.00 \$ 80.00 \$ 80.00 \$ 80.00 \$ 80.00 \$ \$ \$ \$ \$ \$ \$ \$ \$ \$ \$ \$ \$<	Application for Floor Level Relaxation	Ν		270.50	\$	270.50	0.0%	
Council Report and Consent x 3 Reports N \$ 442.60 442.60 0.0% Council Report and Consent x 4 Reports N \$ 553.25 \$ 553.25 0.0% Demolition Report and Consent - Section 29A N \$ 583.00 \$ 83.00 0.0% Termites, Gust Speed, Land Drainage, (PBS requested) N \$ 54.00 \$ 54.00 0.0% Non-Siting Council Consent and Report N \$ 283.30 283.30 0.0% BuilDING - Looding of documents - S30 of the Act (Reg. 2.16) 283.30 2.03% BuilDING - Looding of documents - S30 of the Act (Reg. 2.16) 46.00 0.0% CORPORAT SERVICES 7.00 2.7.00 2.7.6% HALTH - Registered Premises (fee units) N \$ 2.8.40 \$ 2.7.00 2.6% HALTH - Registered Premises (fee units) N 17 Fee Units 17 Fee Units - 2.6.30 2.7.00 2.6% Land Information Requests (Application Fee)	Council Report and Consent x 1 Report	Ν	\$	283.30	\$	283.30	0.0%	
Council Report and Consent × 4 Reports N \$ \$53.25 \$ \$53.05 \$ DUBUNDC Loging of d	Council Report and Consent x 2 Reports	Ν	\$	354.10	\$	354.10	0.0%	
Demolition Report and Consent - Section 29A N \$ 83.00 \$ 83.00 0.0% Flooding/Floor Level, Planning/Sting Requirements, Bushfire Prone Area, Termites, Gust Speed, Land Drainage, (PBS requested) N \$ \$40.0 \$ \$40.0 0.0% Legal point of discharge (PBS requested) N \$ \$ \$40.0 \$ \$0.0% Non-Sitting Council Consent and Report N \$ \$ \$283.30 \$ \$283.30 \$ \$283.30 \$ <td>Council Report and Consent x 3 Reports</td> <td>Ν</td> <td></td> <td>442.60</td> <td>\$</td> <td>442.60</td> <td>0.0%</td>	Council Report and Consent x 3 Reports	Ν		442.60	\$	442.60	0.0%	
Flooding/Floor Level, Planning/Siting Requirements, Bushfire Prone Area, Termites, Gust Speed, Land Drainage, (PBS requested) N \$ 54.00 \$ 54.00 0.0% Legal point of discharge (PBS requested) N \$ 141.15 \$ 141.15 0.0% Non-Sitting Council Consent and Report N \$ 283.30 \$ 283.30 0.0% BUILDING - Lodging of documents - 530 of the Act (Reg. 2.16) N \$ 46.00 \$ 46.00 0.0% Preceding 10 Years N \$ 46.00 \$ 46.00 0.0% CORPORATE SERVICES Freedom of Information Requests (Application Fee) N \$ 28.40 \$ 29.50 3.7% Land Information Requests (Application Fee) N \$ 28.40 \$ 29.50 3.7% Lad Information Requests (Application Fee) N \$ 28.40 \$ 29.50 3.7% Lad Information Requests (Application Fee) N \$ 28.40 \$ 29.50 3.7% Land Information Requests (Application Fee) N	Council Report and Consent x 4 Reports	Ν	\$	553.25	\$	553.25	0.0%	
Termites, Gust Speed, Land Drainage, (PBS requested) N S 54.00 0.0% Legal point of discharge (PBS requested) N \$141.15 \$141.15 0.0% Beyond ID Years N \$283.30 \$283.30 \$283.30 0.0% BUILDING - Lodging of documents - S30 of the Act (Reg. 2.16) N \$46.00 \$46.00 0.0% Preceding 10 Years N \$46.00 \$46.00 0.0% CORPORATE SERVICES T 7 7 7 7 Freedom of Information Requests (Application Fee) N \$28.40 \$2.9.50 3.7% Land Information Certificate (fee units) N 17 Fee Units 7 7 7 0.0% Lo25 total ST & LT sites - Fee Units N 17 Fee Units 17 7 10 12 12 12 12 12 12 12 12 12 13 12 12 12 12 12 12 12 12 12 12 12 12 12 12 12	Demolition Report and Consent - Section 29A	Ν	\$	83.00	\$	83.00	0.0%	
Termites, Gust Speed, Land Urainage, (Pts Tequested) N \$ 141.15 \$ 141.15 \$ 0.0% Non-Siting Council Consent and Report N \$ 283.30 \$ 283.30 \$ 0.0% BUILING - Lodging of documents - S30 of the Act (Reg. 2.16) Beyond 10 Years N \$ 46.00 \$ 46.00 \$ 0.0% Preceding 10 Years N \$ 46.00 \$ 46.00 0.0% CORPORATE SERVICES Freedow of Information Requests (Application Fee) N \$ 28.40 \$ 29.50 3.7% Land Information Certificate (per rates assessment) N \$ 26.30 \$ 27.00 2.6% HEALTH - Registered Premises (fee units) N \$ 17 Fee Units 17 Fee Units - -26 Stotal ST & LT sites - Fee Units N \$ 17 Fee Units 17 Fee Units - -51-75 total ST & LT sites - Fee Units N \$ 17 Fee Units - - -10:125 total ST & LT sites - Fee Units N 103 Fee Units - - -10:125 total ST & LT sites - Fe	Flooding/Floor Level, Planning/Siting Requirements, Bushfire Prone Area,	N	ć	54.00	ć	54.00	0.0%	
Non-Sitting Council Consent and Report N \$ 283.30 \$ 283.30 \$ 283.30 0.0% BUILDING - Lodging of documents - 530 of the Act (Reg. 2.16)	Termites, Gust Speed, Land Drainage, (PBS requested)	IN	ڔ	54.00	ې	54.00	0.078	
BULDING - Lodging of documents - \$30 of the Act (Reg. 2.16) Beyond 10 Years N \$ 46.00 \$ 46.00 0.0% Preceding 10 Years N \$ 46.00 \$ 46.00 0.0% CORPORATE SERVICES Freedom of Information Requests (Application Fee) N \$ 28.40 \$ 29.50 3.7% Land Information Certificate (per rates assessment) N \$ 26.30 \$ 27.00 2.6% HALTH - Registered Premises (fee units) N 17 Fee Units 7 Fee Units - 0-25 total ST & LT sites - Fee Units N 17 Fee Units 34 Fee Units - 10-125 total ST & LT sites - Fee Units N 88 Fee Units 51 Fee Units - 126-150 total ST & LT sites - Fee Units N 132 Fee Units - - 126-150 total ST & LT sites - Fee Units N 132 Fee Units - - 126-150 total ST & LT sites - Fee Units N 137 Fee Units - - 126-150 total ST & LT sites - Fee Units N 137 Fee Units - - 126-150 total ST & LT sites - Fee Units N <	Legal point of discharge (PBS requested)	Ν	\$	141.15	\$	141.15	0.0%	
Beyond 10 Years N \$ 46.00 \$ 46.00 0.0% Preceding 10 Years N \$ 46.00 \$ 46.00 0.0% CORPORATE SERVICES T	Non-Siting Council Consent and Report	Ν	\$	283.30	\$	283.30	0.0%	
Preceding 10 Years N \$ 46.00 \$ 29.50 3.7% 37% Land Information Certificate (per rates assessment) N \$ \$ 26.30 \$ 27.00 2.68 46.00 \$ 46.00 \$ 46.00 \$ 46.00 \$ 46.00 \$ 46.00 \$ 46.00 \$ 46.00 \$ 46.00 \$ 46.00 \$ 46.00 \$ 46.00 \$ 46.00 \$ 46.00 \$ 46.00 \$ 46.00 \$ \$	BUILDING - Lodging of documents - S30 of the Act (Reg. 2.16)							
CORPORATE SERVICES Freedom of Information Requests (Application Fee) N \$ 28.40 \$ 29.50 3.7% Land Information Certificate (per rates assessment) N \$ 28.30 \$ 27.00 2.6% HEALTH - Registered Premises (fee units) -	Beyond 10 Years	Ν		46.00	\$	46.00	0.0%	
Freedom of Information Requests (Application Fee) N \$ 28.40 \$ 29.50 3.7% Land Information Certificate (per rates assessment) N \$ 26.30 \$ 27.00 2.6% HEALTH - Registered Premises (fee units) N \$ 26.30 \$ 27.00 2.6% VEALTH - Registered Premises (fee units) N 17 Fee Units 17 Fee Units 17 2.6% VEALTH - Registered Premises (fee units) N 17 Fee Units 34 Fee Units 34 Fee Units - 26-50 total ST & LT sites - Fee Units N 51 Fee Units 51 Fee Units 0.88 Fee Units - - 101-125 total ST & LT sites - Fee Units N 103 Fee Units 103 Fee Units - - 176-200 total ST & LT sites - Fee Units N 103 Fee Units 171 Fee Units - 176-200 total ST & LT sites - Fee Units N 137 Fee Units - - 176-200 total ST & LT sites - Fee Units N 137 Fee Units - - - 276-300 total ST & LT sites - Fee Units	Preceding 10 Years	Ν	\$	46.00	\$	46.00	0.0%	
Land Information Certificate (per rates assessment) N \$ 26.30 \$ 27.00 2.6% HEALTH - Registered Premises (fee units)	CORPORATE SERVICES							
HEALTH - Registered Premises (fee units) N 17 Fee Units 17 Fee Units 26-50 total ST & LT sites - Fee Units N 34 Fee Units 35 Fee Units 37 Fee Units 38 Fee Units	Freedom of Information Requests (Application Fee)	Ν		28.40	\$	29.50	3.7%	
0-25 total ST & LT sites - Fee Units N 17 Fee Units 17 Fee Units 26-50 total ST & LT sites - Fee Units N 34 Fee Units 34 Fee Units 51 Fee Units 51-75 total ST & LT sites - Fee Units N 63 Fee Units 51 Fee Units 51 Fee Units 76-100 total ST & LT sites - Fee Units N 68 Fee Units 68 Fee Units 51 Fee Units 101-125 total ST & LT sites - Fee Units N 85 Fee Units 85 Fee Units 51 Fee Units 126-150 total ST & LT sites - Fee Units N 103 Fee Units 51 Fee Units 51 Fee Units 176-200 total ST & LT sites - Fee Units N 137 Fee Units 126 Fee Units 54 Fee Units 554 Fee Units <	Land Information Certificate (per rates assessment)	Ν	\$	26.30	\$	27.00	2.6%	
26-50 total ST & LT sites - Fee Units N 34 Fee Units 34 Fee Units 51-75 total ST & LT sites - Fee Units N 51 Fee Units 51 Fee Units 51 Fee Units 76-100 total ST & LT sites - Fee Units N 85 Fee Units 68 Fee Units 68 Fee Units 101-125 total ST & LT sites - Fee Units N 85 Fee Units 51 Fee Units - 126-150 total ST & LT sites - Fee Units N 103 Fee Units - - 126-150 total ST & LT sites - Fee Units N 120 Fee Units - - 126-150 total ST & LT sites - Fee Units N 137 Fee Units - - 226-250 total ST & LT sites - Fee Units N 137 Fee Units - - 226-250 total ST & LT sites - Fee Units N 138 Fee Units - - 226-250 total ST & LT sites - Fee Units N 188 Fee Units - - 226-250 total ST & LT sites - Fee Units N 188 Fee Units - - 226-250 total ST & LT sites - Fee Units N 205 Fee Units - - 226-250 total ST	HEALTH - Registered Premises (fee units)							
51-75 total ST & LT sites - Fee Units N 51 Fee Units - 76-100 total ST & LT sites - Fee Units N 68 Fee Units 68 Fee Units - 101-125 total ST & LT sites - Fee Units N 103 Fee Units 103 Fee Units - 126-150 total ST & LT sites - Fee Units N 103 Fee Units 103 Fee Units - 126-150 total ST & LT sites - Fee Units N 103 Fee Units 102 Fee Units - 176-200 total ST & LT sites - Fee Units N 120 Fee Units 120 Fee Units - 201-225 total ST & LT sites - Fee Units N 154 Fee Units 154 Fee Units - 226-250 total ST & LT sites - Fee Units N 188 Fee Units - - 211-275 total ST & LT sites - Fee Units N 188 Fee Units - - 226-250 total ST & LT sites - Fee Units N 188 Fee Units - - 2121-275 total ST & LT sites - Fee Units N 188 Fee Units - - 276-300 total ST & LT sites - Fee Units N 20 Fee Units 20 Fee Units - 221-275 total ST & M 188 Fee Units - - -	0-25 total ST & LT sites - Fee Units	Ν	17	Fee Units	17	Fee Units	-	
76-100 total ST & LT sites - Fee Units N 68 Fee Units 68 Fee Units 101-125 total ST & LT sites - Fee Units N 85 Fee Units 85 Fee Units 126-150 total ST & LT sites - Fee Units N 103 Fee Units 126 Fee Units 126 Fee Units 126 Fee Units 127 Fee Units 120 Fee Units 120 Fee Units 120 Fee Units <td></td> <td>Ν</td> <td>34</td> <td>Fee Units</td> <td>34</td> <td>Fee Units</td> <td>-</td>		Ν	34	Fee Units	34	Fee Units	-	
101-125 total ST & LT sites - Fee Units N 85 Fee Units - 126-150 total ST & LT sites - Fee Units N 103 Fee Units 103 Fee Units - 151-175 total ST & LT sites - Fee Units N 120 Fee Units 120 Fee Units - 176-200 total ST & LT sites - Fee Units N 137 Fee Units - - 201-225 total ST & LT sites - Fee Units N 154 Fee Units - - 226-250 total ST & LT sites - Fee Units N 154 Fee Units - - 226-250 total ST & LT sites - Fee Units N 171 Fee Units - - 226-250 total ST & LT sites - Fee Units N 188 Fee Units - - 276-300 total ST & LT sites - Fee Units N 188 Fee Units - - 276-300 total ST & LT sites - Fee Units N 205 Fee Units - - 620 - Stopped in a slip lane N \$ 161.00 \$ 163.00 1.2% 621 - Stopped on a printed island N \$ 97.00 \$ 99.00 2.0% 622 - Parallel parking in a road related area <	51-75 total ST & LT sites - Fee Units	Ν	51	Fee Units	51	Fee Units	-	
126-150 total ST & LT sites - Fee Units N 103 Fee Units 103 Fee Units - 151-175 total ST & LT sites - Fee Units N 120 Fee Units 120 Fee Units - 176-200 total ST & LT sites - Fee Units N 137 Fee Units 137 Fee Units - 201-225 total ST & LT sites - Fee Units N 154 Fee Units 154 Fee Units - 226-250 total ST & LT sites - Fee Units N 171 Fee Units 171 Fee Units - 226-250 total ST & LT sites - Fee Units N 171 Fee Units 171 Fee Units - 226-250 total ST & LT sites - Fee Units N 188 Fee Units - - 276-300 total ST & LT sites - Fee Units N 205 Fee Units 205 Fee Units - 620 - Stopped in a slip lane N \$ 161.00 \$ 163.00 1.2% 621 - Stopped contrary to a no parking sign N \$ 97.00 \$ 99.00 2.0% 622 - Parallel parking in a road related area N \$ 97.00 \$ 99.00 2.0% 625 - Less than 3 meters from dividing line/strip N \$ 97.00 \$ 99.00 2.0% 626 - Stopped on a road 10m before/after safety zone	76-100 total ST & LT sites - Fee Units	Ν	68	Fee Units	68	Fee Units	-	
151-175 total ST & LT sites - Fee Units N 120 Fee Units 121 Fee Units 120 Fee Units 121 Fee Units 122 Fee Units 122 Fee Units 121 Fee Units 121 Fee Units 122 Fee Units 121 Fee Units 123 Fee Units 123 Fee Units 123 Fee Units 126 Fee Units 126 Fee Units 121 Fee Units 120 Fee Units 121 Fee Units 120 Fee Units 121 Fee Units 121 Fee Units 120 Fee Units 121 Fee Units 120 Fee Units	101-125 total ST & LT sites - Fee Units	Ν	85	Fee Units	85	Fee Units	-	
176-200 total ST & LT sites - Fee Units N 137 Fee Units 137 Fee Units - 201-225 total ST & LT sites - Fee Units N 154 Fee Units 154 Fee Units - 226-250 total ST & LT sites - Fee Units N 171 Fee Units 171 Fee Units - 226-250 total ST & LT sites - Fee Units N 171 Fee Units 171 Fee Units - 226-250 total ST & LT sites - Fee Units N 188 Fee Units 188 Fee Units - 276-300 total ST & LT sites - Fee Units N 205 Fee Units - - PARKING - Fines - - - - - 620 - Stopped on a slip lane N \$ 161.00 \$ 163.00 1.2% 621 - Stopped contrary to a no parking sign N \$ 97.00 \$ 99.00 2.0% 622 - Parallel parking in a road related area N \$ 97.00 \$ 99.00 2.0% 623 - Stopped on a printed island N \$ 97.00 \$ 99.00 2.0% 625 - Less than 3 meters from dividing line/strip N \$ 97.00 \$ 99.00	126-150 total ST & LT sites - Fee Units	Ν	103	Fee Units	103	Fee Units	-	
201-225 total ST & LT sites - Fee UnitsN154 Fee Units-226-250 total ST & LT sites - Fee UnitsN171 Fee Units171 Fee Units-251-275 total ST & LT sites - Fee UnitsN188 Fee Units188 Fee Units-276-300 total ST & LT sites - Fee UnitsN205 Fee Units205 Fee Units-PARKING - Fines620 - Stopped in a slip laneN\$161.00\$163.001.2%621 - Stopped contrary to a no parking signN\$\$81.00\$83.002.4%622 - Parallel parking in a road related areaN\$97.00\$99.002.0%623 - Stopped on a printed islandN\$97.00\$99.002.0%626 - Stopped on/across driveway or other way of accessN\$97.00\$99.002.0%627 - Stopped on a road 10m before/after safety zoneN\$81.00\$83.002.4%704 - Stopped on a bicycle parking areaN\$81.00\$83.002.4%705 - Stopped on a bicycle parking areaN\$\$81.00\$83.002.4%706 - Parked not at an angle of 45 degreeN\$\$81.00\$\$83.002.4%707 - Parked not at an angle of 45 degreeN\$\$81.00\$\$83.002.4%707 - Parked not at an angle of 45 degreeN\$\$\$83.002.4%7	151-175 total ST & LT sites - Fee Units	Ν	120	Fee Units	120	Fee Units	-	
226-250 total ST & LT sites - Fee Units N 171 Fee Units 171 Fee Units - 251-275 total ST & LT sites - Fee Units N 188 Fee Units 188 Fee Units - 276-300 total ST & LT sites - Fee Units N 205 Fee Units 205 Fee Units - PARKING - Fines - - - - - 620 - Stopped on a slip lane N \$ 161.00 \$ 163.00 1.2% 621 - Stopped contrary to a no parking sign N \$ 81.00 \$ 83.00 2.4% 622 - Parallel parking in a road related area N \$ 97.00 \$ 99.00 2.0% 623 - Stopped on a printed island N \$ 97.00 \$ 99.00 2.0% 625 - Less than 3 meters from dividing line/strip N \$ 97.00 \$ 99.00 2.0% 627 - Stopped on a road 10m before/after safety zone N \$ 97.00 \$ 99.00 2.0% 627 - Stopped on a bicycle parking area N \$ 81.00 \$ 83.00 2.4% 704 - Stopped on a bicycle parking area	176-200 total ST & LT sites - Fee Units	Ν	137	Fee Units	137	Fee Units	-	
251-275 total ST & LT sites - Fee UnitsN188 Fee Units-276-300 total ST & LT sites - Fee UnitsN205 Fee Units205 Fee Units-PARKING - Fines-620 - Stopped in a slip laneN\$161.00\$163.001.2%621 - Stopped contrary to a no parking signN\$\$81.00\$83.002.4%622 - Parallel parking in a road related areaN\$97.00\$99.002.0%623 - Stopped on a printed islandN\$97.00\$99.002.0%625 - Less than 3 meters from dividing line/stripN\$97.00\$99.002.0%626 - Stopped on/across driveway or other way of accessN\$97.00\$99.002.0%627 - Stopped on a road 10m before/after safety zoneN\$\$97.00\$99.002.0%627 - Stopped on a bey instructions on sign/meter/ ticketN\$\$81.00\$83.002.4%702 - Fail to pay fee & obey instructions on sign/meter/ ticketN\$\$81.00\$\$83.002.4%705 - Stopped on a motorbike parking areaN\$\$81.00\$\$83.002.4%706 - Parked not at an angle of 45 degreeN\$\$81.00\$\$83.002.4%707 - Parked not at an angle of 90 degreeN\$\$\$\$\$2.4%703 - Parked Not completely within a parking bay		Ν	154	Fee Units	154	Fee Units	-	
276-300 total ST & LT sites - Fee Units N 205 Fee Units 205 Fee Units PARKING - Fines 5 161.00 \$ 163.00 1.2% 620 - Stopped in a slip lane N \$ 161.00 \$ 163.00 1.2% 621 - Stopped contrary to a no parking sign N \$ 81.00 \$ 83.00 2.4% 622 - Parallel parking in a road related area N \$ 97.00 \$ 99.00 2.0% 623 - Stopped on a printed island N \$ 97.00 \$ 99.00 2.0% 625 - Less than 3 meters from dividing line/strip N \$ 97.00 \$ 99.00 2.0% 626 - Stopped on a road 10m before/after safety zone N \$ 97.00 \$ 99.00 2.0% 627 - Stopped on a bicycle parking area N \$ 81.00 \$ 83.00 2.4% 702 - Fail to pay fee & obey instructions on sign/meter/ ticket N \$ 81.00 \$ 83.00 2.4% 705 - Stopped on a motorbike parking area N \$ 81.00 \$ 83.00 2.4%		Ν	171	Fee Units	171	Fee Units	-	
PARKING - Fines620 - Stopped in a slip laneN\$161.00\$163.001.2%621 - Stopped contrary to a no parking signN\$81.00\$83.002.4%622 - Parallel parking in a road related areaN\$97.00\$99.002.0%623 - Stopped on a printed islandN\$97.00\$99.002.0%625 - Less than 3 meters from dividing line/stripN\$97.00\$99.002.0%626 - Stopped on/across driveway or other way of accessN\$97.00\$99.002.0%627 - Stopped on a road 10m before/after safety zoneN\$97.00\$99.002.0%701 - Parked for period longer than indicatedN\$81.00\$83.002.4%702 - Fail to pay fee & obey instructions on sign/meter/ ticketN\$81.00\$83.002.4%704 - Stopped on a motorbike parking areaN\$81.00\$83.002.4%705 - Stopped on a motorbike parking areaN\$81.00\$83.002.4%706 - Parked not at an angle of 45 degreeN\$81.00\$83.002.4%708 - Parked not at an angle of 90 degreeN\$81.00\$83.002.4%711 - Parked Not completely within a parking bayN\$81.00\$83.002.4%713 - Parked Long Vehicle exceeding minimum number of baysN\$81.00\$83.00 <td< td=""><td>251-275 total ST & LT sites - Fee Units</td><td>Ν</td><td>188</td><td>Fee Units</td><td>188</td><td>Fee Units</td><td>-</td></td<>	251-275 total ST & LT sites - Fee Units	Ν	188	Fee Units	188	Fee Units	-	
620 - Stopped in a slip laneN\$161.00\$163.001.2%621 - Stopped contrary to a no parking signN\$81.00\$83.002.4%622 - Parallel parking in a road related areaN\$97.00\$99.002.0%623 - Stopped on a printed islandN\$97.00\$99.002.0%625 - Less than 3 meters from dividing line/stripN\$97.00\$99.002.0%626 - Stopped on/across driveway or other way of accessN\$97.00\$99.002.0%627 - Stopped on a road 10m before/after safety zoneN\$97.00\$99.002.0%701 - Parked for period longer than indicatedN\$81.00\$83.002.4%702 - Fail to pay fee & obey instructions on sign/meter/ ticketN\$81.00\$83.002.4%705 - Stopped on a motorbike parking areaN\$\$81.00\$83.002.4%706 - Parked contrary to requirement of parking areaN\$\$81.00\$83.002.4%707 - Parked not at an angle of 45 degreeN\$\$81.00\$\$83.002.4%711 - Parked Not completely within a parking bayN\$\$81.00\$\$83.002.4%713 - Parked Wide vehicle exceeding minimum number of baysN\$\$81.00\$\$83.002.4%	276-300 total ST & LT sites - Fee Units	Ν	205	Fee Units	205	Fee Units	-	
621 - Stopped contrary to a no parking signN\$81.00\$83.002.4%622 - Parallel parking in a road related areaN\$97.00\$99.002.0%623 - Stopped on a printed islandN\$97.00\$99.002.0%625 - Less than 3 meters from dividing line/stripN\$97.00\$99.002.0%626 - Stopped on/across driveway or other way of accessN\$97.00\$99.002.0%627 - Stopped on a road 10m before/after safety zoneN\$97.00\$99.002.0%701 - Parked for period longer than indicatedN\$81.00\$83.002.4%702 - Fail to pay fee & obey instructions on sign/meter/ ticketN\$81.00\$83.002.4%704 - Stopped on a motorbike parking areaN\$81.00\$83.002.4%705 - Stopped on a motorbike parking areaN\$81.00\$83.002.4%706 - Parked contrary to requirement of parking areaN\$81.00\$83.002.4%707 - Parked not at an angle of 45 degreeN\$81.00\$83.002.4%711 - Parked Not completely within a parking bayN\$81.00\$83.002.4%713 - Parked Wide vehicle exceeding minimum number of baysN\$81.00\$83.002.4%	PARKING - Fines							
622 - Parallel parking in a road related areaN\$97.00\$99.002.0%623 - Stopped on a printed islandN\$97.00\$99.002.0%625 - Less than 3 meters from dividing line/stripN\$97.00\$99.002.0%626 - Stopped on/across driveway or other way of accessN\$97.00\$99.002.0%627 - Stopped on a road 10m before/after safety zoneN\$97.00\$99.002.0%701 - Parked for period longer than indicatedN\$81.00\$83.002.4%702 - Fail to pay fee & obey instructions on sign/meter/ ticketN\$81.00\$83.002.4%704 - Stopped on a motorbike parking areaN\$81.00\$83.002.4%705 - Stopped on a motorbike parking areaN\$81.00\$83.002.4%706 - Parked contrary to requirement of parking areaN\$81.00\$83.002.4%707 - Parked not at an angle of 45 degreeN\$81.00\$83.002.4%711 - Parked Not completely within a parking bayN\$81.00\$83.002.4%712 - Parked Long Vehicle exceeding minimum number of baysN\$81.00\$83.002.4%713 - Parked Wide vehicle exceeding minimum number of baysN\$81.00\$83.002.4%		Ν		161.00		163.00	1.2%	
623 - Stopped on a printed islandN\$97.00\$99.002.0%625 - Less than 3 meters from dividing line/stripN\$97.00\$99.002.0%626 - Stopped on/across driveway or other way of accessN\$97.00\$99.002.0%627 - Stopped on a road 10m before/after safety zoneN\$97.00\$99.002.0%701 - Parked for period longer than indicatedN\$\$81.00\$\$83.002.4%702 - Fail to pay fee & obey instructions on sign/meter/ ticketN\$\$81.00\$\$83.002.4%704 - Stopped on a motorbike parking areaN\$\$81.00\$\$\$2.4%705 - Stopped on a motorbike parking areaN\$\$\$81.00\$\$\$2.4%706 - Parked contrary to requirement of parking areaN\$\$\$\$02.4%707 - Parked not at an angle of 45 degreeN\$\$\$3.002.4%711 - Parked Not completely within a parking bayN\$\$\$3.002.4%712 - Parked Long Vehicle exceeding minimum number of baysN\$\$\$3.002.4%713 - Parked Wide vehicle exceeding minimum number of baysN\$\$\$3.002.4%		Ν		81.00		83.00	2.4%	
625 - Less than 3 meters from dividing line/stripN\$97.00\$99.002.0%626 - Stopped on/across driveway or other way of accessN\$97.00\$99.002.0%627 - Stopped on a road 10m before/after safety zoneN\$97.00\$99.002.0%701 - Parked for period longer than indicatedN\$81.00\$83.002.4%702 - Fail to pay fee & obey instructions on sign/meter/ ticketN\$81.00\$83.002.4%704 - Stopped on a bicycle parking areaN\$81.00\$83.002.4%705 - Stopped on a motorbike parking areaN\$81.00\$83.002.4%706 - Parked contrary to requirement of parking areaN\$81.00\$83.002.4%707 - Parked not at an angle of 45 degreeN\$81.00\$83.002.4%711 - Parked Not completely within a parking bayN\$81.00\$83.002.4%712 - Parked Long Vehicle exceeding minimum number of baysN\$81.00\$83.002.4%713 - Parked Wide vehicle exceeding minimum number of baysN\$81.00\$83.002.4%								
626 - Stopped on/across driveway or other way of accessN\$97.00\$99.002.0%627 - Stopped on a road 10m before/after safety zoneN\$97.00\$99.002.0%701 - Parked for period longer than indicatedN\$81.00\$83.002.4%702 - Fail to pay fee & obey instructions on sign/meter/ ticketN\$81.00\$83.002.4%704 - Stopped on a bicycle parking areaN\$81.00\$83.002.4%705 - Stopped on a motorbike parking areaN\$81.00\$83.002.4%706 - Parked contrary to requirement of parking areaN\$81.00\$83.002.4%707 - Parked not at an angle of 45 degreeN\$81.00\$83.002.4%711 - Parked Not completely within a parking bayN\$81.00\$83.002.4%712 - Parked Long Vehicle exceeding minimum number of baysN\$81.00\$83.002.4%713 - Parked Wide vehicle exceeding minimum number of baysN\$81.00\$83.002.4%					-			
627 - Stopped on a road 10m before/after safety zoneN\$97.00\$99.002.0%701 - Parked for period longer than indicatedN\$81.00\$83.002.4%702 - Fail to pay fee & obey instructions on sign/meter/ ticketN\$81.00\$83.002.4%704 - Stopped on a bicycle parking areaN\$81.00\$83.002.4%705 - Stopped on a motorbike parking areaN\$81.00\$83.002.4%706 - Parked contrary to requirement of parking areaN\$81.00\$83.002.4%707 - Parked not at an angle of 45 degreeN\$81.00\$83.002.4%708 - Parked not at an angle of 90 degreeN\$81.00\$83.002.4%711 - Parked Not completely within a parking bayN\$81.00\$83.002.4%712 - Parked Long Vehicle exceeding minimum number of baysN\$81.00\$83.002.4%713 - Parked Wide vehicle exceeding minimum number of baysN\$81.00\$83.002.4%		Ν		97.00		99.00	2.0%	
701 - Parked for period longer than indicatedN\$81.00\$83.002.4%702 - Fail to pay fee & obey instructions on sign/meter/ ticketN\$81.00\$83.002.4%704 - Stopped on a bicycle parking areaN\$81.00\$83.002.4%705 - Stopped on a motorbike parking areaN\$81.00\$83.002.4%706 - Parked contrary to requirement of parking areaN\$81.00\$83.002.4%707 - Parked not at an angle of 45 degreeN\$81.00\$83.002.4%708 - Parked not at an angle of 90 degreeN\$81.00\$83.002.4%711 - Parked Not completely within a parking bayN\$81.00\$83.002.4%712 - Parked Long Vehicle exceeding minimum number of baysN\$81.00\$83.002.4%713 - Parked Wide vehicle exceeding minimum number of baysN\$81.00\$83.002.4%		Ν			-			
702 - Fail to pay fee & obey instructions on sign/meter/ ticketN\$81.00\$83.002.4%704 - Stopped on a bicycle parking areaN\$81.00\$83.002.4%705 - Stopped on a motorbike parking areaN\$81.00\$83.002.4%706 - Parked contrary to requirement of parking areaN\$81.00\$83.002.4%707 - Parked not at an angle of 45 degreeN\$81.00\$83.002.4%708 - Parked not at an angle of 90 degreeN\$81.00\$83.002.4%711 - Parked Not completely within a parking bayN\$81.00\$83.002.4%712 - Parked Long Vehicle exceeding minimum number of baysN\$81.00\$83.002.4%713 - Parked Wide vehicle exceeding minimum number of baysN\$81.00\$83.002.4%		Ν		97.00		99.00	2.0%	
704 - Stopped on a bicycle parking areaN\$81.00\$83.002.4%705 - Stopped on a motorbike parking areaN\$81.00\$83.002.4%706 - Parked contrary to requirement of parking areaN\$81.00\$83.002.4%707 - Parked not at an angle of 45 degreeN\$81.00\$83.002.4%708 - Parked not at an angle of 90 degreeN\$81.00\$83.002.4%711 - Parked Not completely within a parking bayN\$81.00\$83.002.4%712 - Parked Long Vehicle exceeding minimum number of baysN\$81.00\$83.002.4%713 - Parked Wide vehicle exceeding minimum number of baysN\$81.00\$83.002.4%	701 - Parked for period longer than indicated	Ν		81.00	\$	83.00	2.4%	
705 - Stopped on a motorbike parking areaN\$81.00\$83.002.4%706 - Parked contrary to requirement of parking areaN\$81.00\$83.002.4%707 - Parked not at an angle of 45 degreeN\$81.00\$83.002.4%708 - Parked not at an angle of 90 degreeN\$81.00\$83.002.4%711 - Parked Not completely within a parking bayN\$81.00\$83.002.4%712 - Parked Long Vehicle exceeding minimum number of baysN\$81.00\$83.002.4%713 - Parked Wide vehicle exceeding minimum number of baysN\$81.00\$83.002.4%					-			
706 - Parked contrary to requirement of parking areaN\$81.00\$83.002.4%707 - Parked not at an angle of 45 degreeN\$81.00\$83.002.4%708 - Parked not at an angle of 90 degreeN\$81.00\$83.002.4%711 - Parked Not completely within a parking bayN\$81.00\$83.002.4%712 - Parked Long Vehicle exceeding minimum number of baysN\$81.00\$83.002.4%713 - Parked Wide vehicle exceeding minimum number of baysN\$81.00\$83.002.4%	704 - Stopped on a bicycle parking area	Ν		81.00		83.00	2.4%	
707 - Parked not at an angle of 45 degree N \$ 81.00 \$ 83.00 2.4% 708 - Parked not at an angle of 90 degree N \$ 81.00 \$ 83.00 2.4% 711 - Parked Not completely within a parking bay N \$ 81.00 \$ 83.00 2.4% 712 - Parked Long Vehicle exceeding minimum number of bays N \$ 81.00 \$ 83.00 2.4% 713 - Parked Wide vehicle exceeding minimum number of bays N \$ 81.00 \$ 83.00 2.4%								
708 - Parked not at an angle of 90 degree N \$ 81.00 \$ 83.00 2.4% 711 - Parked Not completely within a parking bay N \$ 81.00 \$ 83.00 2.4% 712 - Parked Long Vehicle exceeding minimum number of bays N \$ 81.00 \$ 83.00 2.4% 713 - Parked Wide vehicle exceeding minimum number of bays N \$ 81.00 \$ 83.00 2.4%		Ν		81.00		83.00	2.4%	
711 - Parked Not completely within a parking bayN\$81.00\$83.002.4%712 - Parked Long Vehicle exceeding minimum number of baysN\$81.00\$83.002.4%713 - Parked Wide vehicle exceeding minimum number of baysN\$81.00\$83.002.4%		Ν		81.00	\$	83.00	2.4%	
712 - Parked Long Vehicle exceeding minimum number of baysN\$81.00\$83.002.4%713 - Parked Wide vehicle exceeding minimum number of baysN\$81.00\$83.002.4%		Ν					2.4%	
713 - Parked Wide vehicle exceeding minimum number of baysN\$81.00\$83.002.4%								
715 - Stopped On a marked foot crossing N \$ 97.00 \$ 99.00 2.0%		Ν		81.00		83.00	2.4%	
	715 - Stopped On a marked foot crossing	Ν	\$	97.00	\$	99.00	2.0%	

Description of Fees and Charges	GST 2018/2019		9 2019/2020) Variance	
	Y/N		Fee		Fee	(%)
			Inc GST		Inc GST	(70)
716 - Stopped Within 10m before marked foot crossing	Ν	\$	97.00	\$	99.00	2.0%
717 - Stopped Within 3m after marked foot crossing	Ν	\$	97.00	\$	99.00	2.0%
718 - Stopped Within 10m before bicycle crossing lights	Ν	\$	97.00	\$	99.00	2.0%
719 - Stopped Within 3m after bicycle crossing lights	Ν	\$	97.00	\$	99.00	2.0%
720 - Stopped In a loading zone	Ν	\$	161.00	\$	163.00	1.2%
721 - Stopped In a loading zone longer than 30 minutes	Ν	\$	161.00	\$	163.00	1.2%
722 - Stopped In a loading zone longer than indicated time	Ν	\$	161.00	\$	163.00	1.2%
723 - Stopped In a truck zone	Ν	\$	97.00	\$	99.00	2.0%
724 - Stopped In a mail zone	Ν	\$	97.00	\$	99.00	2.0%
725 - Stopped In a works zone	Ν	\$	97.00	\$	99.00	2.0%
726 - Stopped In a taxi zone	Ν	\$	97.00	\$	99.00	2.0%
727 - Stopped In a bus zone	Ν	\$	97.00	\$	99.00	2.0%
728 - Stopped In a permit zone	Ν	\$	97.00	\$	99.00	2.0%
729 - Stopped Double parked	Ν	\$	97.00	\$	99.00	2.0%
730 - Stopped Within 1m of fire hydrant	Ν	\$	97.00	\$	99.00	2.0%
731 - Stopped Within 1m of fire hydrant indicator	Ν	\$	97.00	\$	99.00	2.0%
732 - Stopped Within 1m of fire plug indicator	Ν	\$	97.00	\$	99.00	2.0%
733 - Stopped On a bus stop	Ν	\$	97.00	\$	99.00	2.0%
734 - Stopped Within 20m before a bus stop	Ν	\$	97.00	\$	99.00	2.0%
735 - Stopped Within 10m after a bus stop	Ν	\$	97.00	\$	99.00	2.0%
736 - Stopped On a bicycle path	Ν	\$	97.00	\$	99.00	2.0%
737 - Stopped On a footpath	Ν	\$	97.00	\$	99.00	2.0%
738 - Stopped On a shared path	Ν	\$	97.00	\$	99.00	2.0%
739 - Stopped On a dividing strip	Ν	\$	97.00	\$	99.00	2.0%
740 - Stopped On a nature strip	Ν	\$	97.00	\$	99.00	2.0%
741 - Stopped Within 3m public post-box	Ν	\$	97.00	\$	99.00	2.0%
742 - Stopped Within 20m of intersection with traffic lights	N	\$	97.00	\$	99.00	2.0%
745 - Parked Not facing direction of travel	Ν	\$	97.00	\$	99.00	2.0%
747 - Parked Not as near as practicable to far left side of 2-way road	N	\$	97.00	\$	99.00	2.0%
748 - Parked Not parallel to far left side of one way road	N	\$	97.00	\$	99.00	2.0%
749 - Parked Not parallel to far right side of one way road	N	\$	97.00	\$	99.00	2.0%
750 - Parked Not as near as practicable to far left side of one way road	N	\$	97.00	\$	99.00	2.0%
751 - Parked Not as near as practicable to far right side of one way road	N	\$	97.00	\$	99.00	2.0%
752 - Parked Less than 1m from other vehicle	N	\$	97.00	\$	99.00	2.0%
754 - Parked Fail to leave 3m of road for other vehicle to pass	N	\$	97.00	\$	99.00	2.0%
755 - Parked Unreasonably obstructing the path of vehicles	N	\$	97.00	\$	99.00	2.0%
756 - Parked Unreasonably obstructing the path of pedestrians	N	\$	97.00	\$	99.00	2.0%
758 - Parked Next to a yellow edge line	N	\$	97.00	\$	99.00	2.0%
759 - Stopped On a level crossing	N	\$	97.00	\$	99.00	2.0%
760 - Stopped Within 20m before level crossing	N	\$	97.00	\$	99.00	2.0%
761 - Stopped Within 20m after level crossing	N	\$	97.00	\$	99.00	2.0%
762 - Stopped On a freeway	N	\$	97.00	\$	99.00	2.0%
764 - Stopped In a bus lane	N	\$	97.00	\$	99.00	2.0%
765 - Stopped In a transit lane	N	\$	97.00	\$	99.00	2.0%
766 - Stopped In a truck lane	N	\$	97.00	\$	99.00	2.0%
769 - Stopped In a shared zone	N	\$	97.00	ې \$	99.00	2.0%
770 - Stopped In a safety zone	N	\$	97.00	ې \$	99.00	2.0%
771 - Stopped Within 10m before a safety zone	N	\$ \$	97.00	ې \$	99.00	2.0%
772 - Stopped Within 10m after a safety zone	N	\$ \$	97.00	ې \$	99.00	2.0%
	I N	Ļ	57.00	ڔ	55.00	2.070

VDA Fee Fee VDA 173 - Stopped Near an obstruction N \$ 97.00 \$ 99.00 2.0% 773 - Stopped In a underpass with width less than approach road N \$ 97.00 \$ 99.00 2.0% 775 - Stopped In an underpass with width less than approach road N \$ 97.00 \$ 99.00 2.0% 775 - Stopped In an underpass with width less than approach road N \$ 97.00 \$ 99.00 2.0% 778 - Stopped Near a curve not in a built up area N \$ 97.00 \$ 99.00 2.0% 781 - Stopped Obstruct access to a locycle path N \$ 97.00 \$ 99.00 2.0% 782 - Stopped Obstruct access from a bicycle path N \$ 97.00 \$ 99.00 2.0% 783 - Stopped Obstruct access from a bicycle path N \$ 97.00 \$ 99.00 2.0% 784 - Stopped Obstruct access from a bicycle path N \$ 97.00 \$ 99.00 2.0%	Description of Fees and Charges	CST	GST 2018/2019			2019/2020	Variance	
Inc CSI Inc CSI Pic CSI 773 - Stopped Near an obstructure - width less than approach N \$ 97.00 \$ 99.00 2.0% 775 - Stopped In a turner With width less than approach road N \$ 97.00 \$ 99.00 2.0% 776 - Stopped In a nunderpass with width less than approach road N \$ 97.00 \$ 99.00 2.0% 777 - Stopped On a crest not in a built up area N \$ 97.00 \$ 99.00 2.0% 778 - Stopped Near a crest not in a built up area N \$ 97.00 \$ 99.00 2.0% 780 - Stopped Near a curve not in a built up area N \$ 97.00 \$ 99.00 2.0% 781 - Stopped Obstruct access to a footpath N \$ 97.00 \$ 99.00 2.0% 783 - Stopped Obstruct access from a footpath N \$ 97.00 \$ 99.00 2.0% 784 - Stopped Obstruct access from a bioulder of road N \$ 97.00 \$ 99.00 2.0% 785 - Stopped Obst								
774 - Stopped On bridge or similar structure - width less than approach road N \$ 97.00 \$ 99.00 2.0% 775 - Stopped In an undergass with width less than approach road N \$ 97.00 \$ 99.00 2.0% 775 - Stopped In an undergass with width less than approach road N \$ 97.00 \$ 99.00 2.0% 777 - Stopped On a curve not in a built up area N \$ 97.00 \$ 99.00 2.0% 778 - Stopped Near a curve not in a built up area N \$ 97.00 \$ 99.00 2.0% 780 - Stopped Obstruct access to a footpath N \$ 97.00 \$ 99.00 2.0% 781 - Stopped Obstruct access to a passageway N \$ 97.00 \$ 99.00 2.0% 782 - Stopped Obstruct access from a bicycle path N \$ 97.00 \$ 99.00 2.0% 783 - Stopped Obstruct access from a bicycle path N \$ 97.00 \$ 99.00 2.0% 784 - Stopped Obstruct access from a bicycle path N \$ 97.00 \$ 99.00 2.0% 785 - Stopped Obstruct access from a bicycle path								
775 - Stopped In a tunnel with width less than approach road N \$ 97.00 \$ 99.00 2.0% 777 - Stopped On a crest not in a built up area N \$ 97.00 \$ 99.00 2.0% 778 - Stopped Near a crest not in a built up area N \$ 97.00 \$ 99.00 2.0% 778 - Stopped Near a crest not in a built up area N \$ 97.00 \$ 99.00 2.0% 781 - Stopped Near a curve not in a built up area N \$ 97.00 \$ 99.00 2.0% 781 - Stopped Obstruct access to a forcyte path N \$ 97.00 \$ 99.00 2.0% 783 - Stopped Obstruct access from a forcyte path N \$ 97.00 \$ 99.00 2.0% 785 - Stopped Obstruct access from a bicycle path N \$ 97.00 \$ 99.00 2.0% 787 - Stopped Heavy vehicle not shoulder of road N \$ 97.00 \$ 99.00 2.0% 790 - Stopped Heavy vehicle in built up area longer than 1 hour N \$ 97.00 \$ 99.00	••							
776 - Stopped In an underpass with width less than approach road N \$ 97.00 \$ 99.00 2.0% 777 - Stopped Near a crest not in a built up area N \$ 97.00 \$ 99.00 2.0% 778 - Stopped Near a crest not in a built up area N \$ 97.00 \$ 99.00 2.0% 780 - Stopped Near a crest not in a built up area N \$ 97.00 \$ 99.00 2.0% 781 - Stopped Obstruct access to a footpath N \$ 97.00 \$ 99.00 2.0% 783 - Stopped Obstruct access from a footpath N \$ 97.00 \$ 99.00 2.0% 784 - Stopped Obstruct access from a bicycle path N \$ 97.00 \$ 99.00 2.0% 785 - Stopped Obstruct access from a bicycle path N \$ 97.00 \$ 99.00 2.0% 786 - Stopped Obstruct access from a bicycle path N \$ 97.00 \$ 99.00 2.0% 787 - Stopped Heavy vehicle not on shoulder of road N \$ 97.00								
777 - Stopped On a crest not in a built up area N \$ 97.00 \$ 99.00 2.0% 778 - Stopped Near a crest not in a built up area N \$ 97.00 \$ 99.00 2.0% 778 - Stopped On a curve not in a built up area N \$ 97.00 \$ 99.00 2.0% 780 - Stopped Obstruct access to a bocycle path N \$ 97.00 \$ 99.00 2.0% 781 - Stopped Obstruct access to a bocycle path N \$ 97.00 \$ 99.00 2.0% 783 - Stopped Obstruct access from a bocycle path N \$ 97.00 \$ 99.00 2.0% 784 - Stopped Obstruct access from a bassageway N \$ 97.00 \$ 99.00 2.0% 785 - Stopped Heavy vehicle not on shoulder of road N \$ 97.00 \$ 99.00 2.0% 788 - Stopped Heavy vehicle in built up area longer than 1 hour N \$ 97.00 \$ 99.00 2.0% 790 - Stopped Clearance & side marker lights not effective & visible N \$ 97.00 \$ 99.00 2.0% 793 - Stopped Una vehicle in built up area longer than 1 hour N </td <td>••</td> <td></td> <td></td> <td></td> <td></td> <td></td> <td></td>	••							
178 - Stopped Near a crest not in a built up area N \$ 97.00 \$ 99.00 2.0% 779 - Stopped On a curve not in a built up area N \$ 97.00 \$ 99.00 2.0% 781 - Stopped Obstruct access to a footpath N \$ 97.00 \$ 99.00 2.0% 781 - Stopped Obstruct access to a bicycle path N \$ 97.00 \$ 99.00 2.0% 783 - Stopped Obstruct access from a footpath N \$ 97.00 \$ 99.00 2.0% 784 - Stopped Obstruct access from a footpath N \$ 97.00 \$ 99.00 2.0% 785 - Stopped Obstruct access from a bicycle path N \$ 97.00 \$ 99.00 2.0% 785 - Stopped Heavy vehicle not on shoulder of road N \$ 97.00 \$ 99.00 2.0% 788 - Stopped Leng vehicle in built up area longer than 1 hour N \$ 97.00 \$ 99.00 2.0% 790 - Stopped Leng vehicle in built up area longer than 1 hour N \$ 97.00 \$ 99.00 2.0% 791 - Stopped Uearave keide marker lights not effective & visible N <								
779 - Stopped On a curve not in a built up area N \$ 97.00 \$ 99.00 2.0% 780 - Stopped Obstruct access to a fotpath N \$ 97.00 \$ 99.00 2.0% 781 - Stopped Obstruct access to a fotpath N \$ 97.00 \$ 99.00 2.0% 783 - Stopped Obstruct access to a fotpath N \$ 97.00 \$ 99.00 2.0% 784 - Stopped Obstruct access from a fotpath N \$ 97.00 \$ 99.00 2.0% 785 - Stopped Obstruct access from a bicycle path N \$ 97.00 \$ 99.00 2.0% 786 - Stopped Obstruct access from a bicycle path N \$ 97.00 \$ 99.00 2.0% 788 - Stopped Long vehicle not on shoulder of road N \$ 97.00 \$ 99.00 2.0% 798 - Stopped Leavy vehicle in built up area longer than 1 hour N \$ 97.00 \$ 99.00 2.0% 793 - Stopped Leav vehicle in built up area longer than 1 hour N \$ 97.00 \$ 99.00 2.0% 793 - Stopped Leav vehicle in built up area								
780 - Stopped Near a curve not in a built up area N \$ 97.00 \$ 99.00 2.0% 781 - Stopped Obstruct access to a bicycle path N \$ 97.00 \$ 99.00 2.0% 783 - Stopped Obstruct access to a bicycle path N \$ 97.00 \$ 99.00 2.0% 783 - Stopped Obstruct access from a footpath N \$ 97.00 \$ 99.00 2.0% 785 - Stopped Obstruct access from a possageway N \$ 97.00 \$ 99.00 2.0% 786 - Stopped Obstruct access from a bicycle path N \$ 97.00 \$ 99.00 2.0% 787 - Stopped Obstruct access from a bicycle path N \$ 97.00 \$ 99.00 2.0% 788 - Stopped Long vehicle in built up area longer than 1 hour N \$ 97.00 \$ 99.00 2.0% 790 - Stopped Long vehicle in built up area longer than 1 hour N \$ 97.00 \$ 99.00 2.0% 791 - Stopped Una pathigrame N \$ 161.00	· · · ·							
T81 - Stopped Obstruct access to a footpath N \$ 97.00 \$ 99.00 2.0% 782 - Stopped Obstruct access to passageway N \$ 97.00 \$ 99.00 2.0% 783 - Stopped Obstruct access to passageway N \$ 97.00 \$ 99.00 2.0% 784 - Stopped Obstruct access from a bicycle path N \$ 97.00 \$ 99.00 2.0% 785 - Stopped Obstruct access from a sagageway N \$ 97.00 \$ 99.00 2.0% 786 - Stopped Iostruct access from a sagageway N \$ 97.00 \$ 99.00 2.0% 787 - Stopped Heavy vehicle not on shoulder of road N \$ 97.00 \$ 99.00 2.0% 799 - Stopped Long vehicle in built up area longer than 1 hour N \$ 97.00 \$ 99.00 2.0% 793 - Stopped Clearance & side marker lights not effective & visible N \$ 161.00 \$ 163.00 1.2% 793 - Stopped Within 10m after childrens crossing N \$ 161.00<								
T82 - Stopped Obstruct access to a bicycle path N \$ 97.00 \$ 99.00 2.0% T83 - Stopped Obstruct access from a fotpath N \$ 97.00 \$ 99.00 2.0% T83 - Stopped Obstruct access from a bicycle path N \$ 97.00 \$ 99.00 2.0% T85 - Stopped Obstruct access from a passageway N \$ 97.00 \$ 99.00 2.0% T85 - Stopped Heavy vehicle not on shoulder of road N \$ 97.00 \$ 99.00 2.0% T88 - Stopped Long vehicle not on shoulder of road N \$ 97.00 \$ 99.00 2.0% T90 - Stopped Heavy vehicle in built up area longer than 1 hour N \$ 97.00 \$ 99.00 2.0% T91 - Stopped Clearance & side marker lights not effective & visible N \$ 161.00 \$ 163.00 1.2% T94 - Stopped On a hidders crossing N \$ 161.00 \$ 163.00 1.2% T95 - Stopped Within 10m after childrens crossing N \$ 16					-			
T83 Stopped Obstruct access to passageway N \$ 97.00 \$ 99.00 2.0% T84 Stopped Obstruct access from a loctpath N \$ 97.00 \$ 99.00 2.0% T85 Stopped Obstruct access from a passageway N \$ 97.00 \$ 99.00 2.0% T86 Stopped Heavy vehicle not on shoulder of road N \$ 97.00 \$ 99.00 2.0% T88 Stopped Long vehicle in built up area longer than 1 hour N \$ 97.00 \$ 99.00 2.0% T90 Stopped Loar vehicle in built up area longer than 1 hour N \$ 97.00 \$ 99.00 2.0% T91 Stopped Clearance & side marker lights not effective & visible N \$ 161.00 \$ 163.00 1.2% T92 Stopped On a childrens crossing N \$ 161.00 \$ 163.00 1.2% T93 <stopped 20m="" before="" childrens="" crossing<="" td="" within=""> N \$ 161.00 \$ 163.00 1.2% <td>· · · ·</td><td></td><td></td><td></td><td></td><td></td><td></td></stopped>	· · · ·							
T84 Stopped Obstruct access from a bicycle path N \$ 97.00 \$ 99.00 2.0% T85 Stopped Obstruct access from a bassageway N \$ \$ 99.00 2.0% T86 Stopped Heavy vehicle not on shoulder of road N \$ 97.00 \$ 99.00 2.0% T88 Stopped Long vehicle not on shoulder of road N \$ 97.00 \$ 99.00 2.0% T89 Stopped Long vehicle in built up area longer than 1 hour N \$ 97.00 \$ 99.00 2.0% 790 Stopped Clearance & side marker lights not effective & visible N \$ 97.00 \$ 99.00 2.0% 794 Stopped On a childrens crossing N \$ 161.00 \$ 163.00 1.2% 795 Stopped On a childrens crossing N \$ 161.00 \$ 163.00 1.2% 795 Stopped On a childrens crossing N \$ 161.00 \$ 163.00 1.2% 795	· · · · · ·							
785 Stopped Obstruct access from a bicycle path N \$ 97.00 \$ 99.00 2.0% 786 Stopped Obstruct access from a passageway N \$ 97.00 \$ 99.00 2.0% 787 Stopped Heavy vehicle not on shoulder of road N \$ 97.00 \$ 99.00 2.0% 788 Stopped Leavy vehicle in built up area longer than 1 hour N \$ 97.00 \$ 99.00 2.0% 790 Stopped Clearance & side marker lights not effective & visible N \$ 97.00 \$ 99.00 2.0% 793 Stopped On a no stopping area N \$ 161.00 \$ 163.00 1.2% 794 Stopped Within 20m before childrens crossing N \$ 161.00 \$ 163.00 1.2% 797 Stopped Within 20m before pedestrians crossing N \$ 161.00 \$ 163.00 1.2% 797 Stopped On a pedestrians crossing N \$ 161.00 \$ 163.00 1.2% 795 Stopped Within 10m after childrens crossing N \$	· · · · · · · · · · · · · · · · · · ·							
786 - Stopped Obstruct access from a passageway N \$ 97.00 \$ 99.00 2.0% 787 - Stopped Heavy vehicle not on shoulder of road N \$ 97.00 \$ 99.00 2.0% 788 - Stopped Long vehicle in built up area longer than 1 hour N \$ 97.00 \$ 99.00 2.0% 790 - Stopped Log vehicle in built up area longer than 1 hour N \$ 97.00 \$ 99.00 2.0% 791 - Stopped Clearance & side marker lights not effective & visible N \$ 97.00 \$ 99.00 2.0% 793 - Stopped in a no stopping area N \$ 161.00 \$ 163.00 1.2% 796 - Stopped Within 10m after childrens crossing N \$ 161.00 \$ 163.00 1.2% 797 - Stopped Within 10m after childrens crossing N \$ 161.00 \$ 163.00 1.2% 798 - Stopped Within 10m after childrens crossing N \$ 161.00 \$ 163.00 1.2% 799 - Stopped Within 10m after childrens crossing N \$ 161.00 \$ 163.00 1.2% 799 -								
787 - Stopped Long vehicle not on shoulder of road N \$ 97.00 \$ 99.00 2.0% 788 - Stopped Long vehicle not on shoulder of road N \$ 97.00 \$ 99.00 2.0% 789 - Stopped Long vehicle in built up area longer than 1 hour N \$ 97.00 \$ 99.00 2.0% 790 - Stopped Long vehicle in built up area longer than 1 hour N \$ 97.00 \$ 99.00 2.0% 791 - Stopped Clearance & side marker lights not effective & visible N \$ 97.00 \$ 99.00 2.0% 793 - Stopped On a childrens crossing N \$ 161.00 \$ 163.00 1.2% 794 - Stopped Within 10m after childrens crossing N \$ 161.00 \$ 163.00 1.2% 795 - Stopped Within 10m after childrens crossing N \$ 161.00 \$ 163.00 1.2% 795 - Stopped Within 10m after pedestrians crossing N \$ 161.00 \$ 163.00 1.2% 799 - Stopped Within 10m after pedestrians crossing N \$ 161.00 \$ 163.00 1.2% 800 - Stopped Or a childrens crossing N \$ 161.00 \$ 163.00 1.2% 803 - Stopped Within 10m of intersection N \$ 161.00 \$ 163.00 1.2% <td>· · ·</td> <td></td> <td></td> <td></td> <td></td> <td></td> <td></td>	· · ·							
788 - Stopped Long vehicle not on shoulder of road N \$ 97.00 \$ 99.00 2.0% 789 - Stopped Heavy vehicle in built up area longer than 1 hour N \$ 97.00 \$ 99.00 2.0% 790 - Stopped Long vehicle in built up area longer than 1 hour N \$ 97.00 \$ 99.00 2.0% 791 - Stopped Clearance & side marker lights not effective & visible N \$ 161.00 \$ 163.00 1.2% 794 - Stopped On a childrens crossing N \$ 161.00 \$ 163.00 1.2% 795 - Stopped Within 20m before childrens crossing N \$ 161.00 \$ 163.00 1.2% 797 - Stopped On a pedestrians crossing N \$ 161.00 \$ 163.00 1.2% 799 - Stopped Within 10m after pedestrians crossing N \$ 161.00 \$ 163.00 1.2% 799 - Stopped Within 10m after pedestrians crossing N \$ 161.00 \$ 163.00 1.2% 800 - Stopped In a a parking area for people with disabilities N<								
789 - Stopped Heavy vehicle in built up area longer than 1 hour N \$ 97.00 \$ 99.00 2.0% 790 - Stopped Long vehicle in built up area longer than 1 hour N \$ 97.00 \$ 99.00 2.0% 791 - Stopped Clearance & side marker lights not effective & visible N \$ 97.00 \$ 99.00 2.0% 793 - Stopped In a no stopping area N \$ 161.00 \$ 163.00 1.2% 794 - Stopped Within 10m after childrens crossing N \$ 161.00 \$ 163.00 1.2% 795 - Stopped Within 10m after childrens crossing N \$ 161.00 \$ 163.00 1.2% 797 - Stopped On a pedestrians crossing N \$ 161.00 \$ 163.00 1.2% 798 - Stopped Within 10m after pedestrians crossing N \$ 161.00 \$ 163.00 1.2% 800 - Stopped On a clearway N \$ 161.00 \$ 163.00 1.2% 803 - Stopped Within 10m after pedestrians crossing N \$ 161.00 \$ 163.00 1.2% 804 - Stopped In a parking								
790 - Stopped Long vehicle in built up area longer than 1 hour N \$ 97.00 \$ 99.00 2.0% 791 - Stopped Clearance & side marker lights not effective & visible N \$ 97.00 \$ 99.00 2.0% 793 - Stopped in a no stopping area N \$ 161.00 \$ 163.00 1.2% 794 - Stopped On a childrens crossing N \$ 161.00 \$ 163.00 1.2% 795 - Stopped On a pedestrians crossing N \$ 161.00 \$ 163.00 1.2% 797 - Stopped On a pedestrians crossing N \$ 161.00 \$ 163.00 1.2% 798 - Stopped Within 10m after pedestrians crossing N \$ 161.00 \$ 163.00 1.2% 799 - Stopped Within 10m after pedestrians crossing N \$ 161.00 \$ 163.00 1.2% 800 - Stopped In a parking area for people with disabilities N \$ 161.00 \$ 163.00 1.2% 803 - Stopped Within an intersection N \$ 161.00 \$ 163.00 1.2% 805 - Stopped Within a mergency stopping	· · · · · · · · · · · · · · · · · · ·				-			
791 - Stopped Clearance & side marker lights not effective & visible N \$ 97.00 \$ 99.00 2.0% 793 - Stopped In a no stopping area N \$ 161.00 \$ 163.00 1.2% 794 - Stopped On a childrens crossing N \$ 161.00 \$ 163.00 1.2% 795 - Stopped Within 20m before childrens crossing N \$ 161.00 \$ 163.00 1.2% 797 - Stopped On a pedestrians crossing N \$ 161.00 \$ 163.00 1.2% 797 - Stopped On a pedestrians crossing N \$ 161.00 \$ 163.00 1.2% 799 - Stopped On a Clearway N \$ 161.00 \$ 163.00 1.2% 800 - Stopped On a Clearway N \$ 161.00 \$ 163.00 1.2% 803 - Stopped Within 10m of intersection N \$ 161.00 \$ 163.00 1.2% 804 - Stopped Within an intersection N \$ 161.00 \$ 163.00 1.2% 805 - Stopped In an emergency stopping lane N \$ 161.00 \$ <td></td> <td></td> <td></td> <td></td> <td></td> <td></td> <td></td>								
793 - Stopped in a no stopping area N \$ 161.00 \$ 163.00 1.2% 794 - Stopped On a childrens crossing N \$ 161.00 \$ 163.00 1.2% 795 - Stopped Within 10m after childrens crossing N \$ 161.00 \$ 163.00 1.2% 796 - Stopped On a pedestrians crossing N \$ 161.00 \$ 163.00 1.2% 797 - Stopped On a pedestrians crossing N \$ 161.00 \$ 163.00 1.2% 798 - Stopped Vithin 10m after pedestrians crossing N \$ 161.00 \$ 163.00 1.2% 800 - Stopped On a clearway N \$ 161.00 \$ 163.00 1.2% 803 - Stopped In a parking area for people with disabilities N \$ 161.00 \$ 163.00 1.2% 804 - Stopped Vithin an intersection N \$ 161.00 \$ 163.00 1.2% 805 - Stopped I a parking Permit Applications N \$ 161.00 \$ 163.00 1.2% 805 - Stopped I an emergency stopping lane N \$ 97.00								
794 - Stopped On a childrens crossing N \$ 161.00 \$ 163.00 1.2% 795 - Stopped Within 20m before childrens crossing N \$ 161.00 \$ 163.00 1.2% 796 - Stopped Within 10m after childrens crossing N \$ 161.00 \$ 163.00 1.2% 797 - Stopped On a pedestrians crossing N \$ 161.00 \$ 163.00 1.2% 798 - Stopped Within 10m after pedestrians crossing N \$ 161.00 \$ 163.00 1.2% 799 - Stopped On a Clearway N \$ 161.00 \$ 163.00 1.2% 800 - Stopped in a parking area for people with disabilities N \$ 161.00 \$ 163.00 1.2% 804 - Stopped Within 10m of intersection N \$ 161.00 \$ 163.00 1.2% 805 - Stopped Within an intersection N \$ 161.00 \$ 163.00 1.2% 805 - Stopped In an emergency stopping lane N \$ 97.00 \$ 99.00	· · · · ·							
795 - Stopped Within 20m before childrens crossing N \$ 161.00 \$ 163.00 1.2% 796 - Stopped Within 10m after childrens crossing N \$ 161.00 \$ 163.00 1.2% 797 - Stopped On a pedestrians crossing N \$ 161.00 \$ 163.00 1.2% 798 - Stopped Within 10m after pedestrians crossing N \$ 161.00 \$ 163.00 1.2% 800 - Stopped On a Clearway N \$ 161.00 \$ 163.00 1.2% 800 - Stopped Within 10m after pedestrians crossing N \$ 161.00 \$ 163.00 1.2% 800 - Stopped On a Clearway N \$ 161.00 \$ 163.00 1.2% 804 - Stopped Within 10m of intersection N \$ 161.00 \$ 163.00 1.2% 805 - Stopped Vithin an intersection N \$ 161.00 \$ 163.00 1.2% 806 - Stopped In an emergency stopping lane N \$ 197.00 \$ 99.00 2.0% 807 - Disobey direction to move vehicle from disable parking N \$					-			
796 - Stopped Within 10m after childrens crossing N \$ 161.00 \$ 163.00 1.2% 797 - Stopped On a pedestrians crossing N \$ 161.00 \$ 163.00 1.2% 798 - Stopped Within 10m after pedestrians crossing N \$ 161.00 \$ 163.00 1.2% 799 - Stopped On a Clearway N \$ 161.00 \$ 163.00 1.2% 800 - Stopped On a Clearway N \$ 161.00 \$ 163.00 1.2% 803 - Stopped Within 10m of intersection N \$ 161.00 \$ 163.00 1.2% 804 - Stopped Within an intersection N \$ 161.00 \$ 163.00 1.2% 805 - Stopped In a perking area for people with disabilities N \$ 161.00 \$ 163.00 1.2% 806 - Stopped In an emergency stopping lane N \$ 97.00 \$ 99.00 2.0% 807 - Disober direction to move vehicle from disable parking N \$ 1.286.05 \$ 1,318.10 2.4% Class 1 - Use Only N \$ 1,286.05					-			
$\begin{array}{c c c c c c c c c c c c c c c c c c c $	· · · · · · · · · · · · · · · · · · ·				-			
798 - Stopped Within 20m before pedestrians crossing N \$ 161.00 \$ 163.00 1.2% 799 - Stopped Within 10m after pedestrians crossing N \$ 161.00 \$ 163.00 1.2% 800 - Stopped On a Clearway N \$ 161.00 \$ 163.00 1.2% 803 - Stopped In a parking area for people with disabilities N \$ 161.00 \$ 163.00 1.2% 804 - Stopped Within 10m of intersection N \$ 161.00 \$ 163.00 1.2% 805 - Stopped Within an intersection N \$ 161.00 \$ 163.00 1.2% 806 - Stopped In an emergency stopping lane N \$ 97.00 \$ 99.00 2.0% 807 - Disobey direction to move vehicle from disable parking N \$ 163.00 1.2% Class 1 - Use Only N \$ 1,286.05 \$ 1,318.10 2.4% Class 2 - Single dwelling development \$10,000 - \$100,000 N \$ 1,257.15 \$ 1,288.45 2.4% Class 5 - Single dwelling development \$100,000 - \$500,000 N \$ <	· · · · ·				-			
799 - Stopped Within 10m after pedestrians crossing N \$ 161.00 \$ 163.00 1.2% 800 - Stopped On a Clearway N \$ 161.00 \$ 163.00 1.2% 803 - Stopped In a parking area for people with disabilities N \$ 161.00 \$ 163.00 1.2% 804 - Stopped Within 10m of intersection N \$ 161.00 \$ 163.00 1.2% 805 - Stopped Within an intersection N \$ 161.00 \$ 163.00 1.2% 806 - Stopped In an emergency stopping lane N \$ 97.00 \$ 99.00 2.0% 807 - Disobey direction to move vehicle from disable parking N \$ 1.286.05 \$ 1.318.10 2.4% Class 1 - Use Only N \$ 1.286.05 \$ 1.318.10 2.4% Class 2 - Single dwelling development \$10,000 - \$100,000 N \$ 614.15 \$ 629.45 2.4% Class 3 - Single dwelling development \$100,000 - \$100,000 N \$ 1,257.15 \$								
800 - Stopped On a ClearwayN\$161.00\$163.001.2%803 - Stopped in a parking area for people with disabilitiesN\$161.00\$163.001.2%804 - Stopped Within 10m of intersectionN\$161.00\$163.001.2%805 - Stopped Within an intersectionN\$161.00\$163.001.2%806 - Stopped In an emergency stopping laneN\$97.00\$99.002.0%807 - Disobey direction to move vehicle from disable parkingN\$161.00\$163.001.2%PLANNING - Planning Permit ApplicationsClass 1 - Use OnlyN\$1,286.05\$1,318.102.4%N\$614.15\$629.452.4%N\$1,257.15\$1,288.452.4%N\$1,358.30\$1,392.152.4%\$N\$195.10\$199.952.4%N\$195.10\$199.952.4%N\$195.10\$199.952.4%N\$1,145.45\$2.4% <td -="" 10="" application<="" class="" subdivision="" t<="" td="" vicsmart=""><td>· · · · · · · · · · · · · · · · · · ·</td><td></td><td></td><td></td><td>-</td><td></td><td></td></td>	<td>· · · · · · · · · · · · · · · · · · ·</td> <td></td> <td></td> <td></td> <td>-</td> <td></td> <td></td>	· · · · · · · · · · · · · · · · · · ·				-		
803 - Stopped in a parking area for people with disabilitiesN\$161.00\$163.001.2%804 - Stopped Within 10m of intersectionN\$161.00\$163.001.2%805 - Stopped Within an intersectionN\$161.00\$163.001.2%806 - Stopped In an emergency stopping laneN\$97.00\$99.002.0%807 - Disobey direction to move vehicle from disable parkingN\$161.00\$163.001.2%PLANNING - Planning Permit ApplicationsClass 1 - Use OnlyN\$1,286.05\$1,318.102.4%Class 2 - Single dwelling development \$10,000 or lessN\$199.952.4%Class 3 - Single dwelling development \$100,000 - \$500,000N\$614.15\$629.452.4%Class 4 - Single dwelling development \$100,000 - \$500,000N\$1,257.15\$1,288.452.4%Class 5 - Single dwelling development \$500,000 - \$1millionN\$1,459.45\$1,495.802.4%Class 6 - Single dwelling development \$10,000N\$1,459.45\$1,495.802.4%Class 7 - VicSmart less than \$10,000N\$199.952.4%Class 9 - VicSmart more than \$10,000N\$199.952.4%Class 10 - VicSmart applicationN\$199.952.4%Class 10 - VicSmart ap	· · · · ·							
804 - Stopped Within 10m of intersectionN\$161.00\$163.001.2%805 - Stopped Within an intersectionN\$161.00\$163.001.2%806 - Stopped In an emergency stopping laneN\$97.00\$99.002.0%807 - Disobey direction to move vehicle from disable parkingN\$161.00\$163.001.2%PLANNING - Planning Permit ApplicationsClass 1 - Use OnlyN\$1,286.05\$1,318.102.4%Class 2 - Single dwelling development \$10,000 or lessN\$199.952.4%Class 3 - Single dwelling development \$10,000 - \$100,000N\$614.15\$629.452.4%Class 4 - Single dwelling development \$10,000 - \$500,000N\$1,257.15\$1,288.452.4%Class 5 - Single dwelling development \$100,000 - \$500,000N\$1,358.30\$1,392.152.4%Class 6 - Single dwelling development \$100,000 - \$1millionN\$\$1,459.45\$1,495.802.4%Class 7 - VicSmart less than \$10,000N\$199.952.4%Class 1 - VicSmart more than \$10,000N\$199.952.4%Class 10 - VicSmart applicationN\$199.952.4%Class 10 - VicSmart applicationN\$199.952.4%Class 10 - VicSmart applicationN <td></td> <td>N</td> <td>\$</td> <td>161.00</td> <td>\$</td> <td>163.00</td> <td>1.2%</td>		N	\$	161.00	\$	163.00	1.2%	
805 - Stopped Within an intersection N \$ 161.00 \$ 163.00 1.2% 806 - Stopped In an emergency stopping lane N \$ 97.00 \$ 99.00 2.0% 807 - Disobey direction to move vehicle from disable parking N \$ 161.00 \$ 163.00 1.2% PLANNING - Planning Permit Applications Class 1 - Use Only N \$ 1,286.05 \$ 1,318.10 2.4% Class 2 - Single dwelling development \$10,000 or less N \$ 195.10 \$ 199.95 2.4% Class 3 - Single dwelling development \$10,000 - \$100,000 N \$ 614.15 \$ 629.45 2.4% Class 4 - Single dwelling development \$100,000 - \$500,000 N \$ 1,257.15 \$ 1,288.45 2.4% Class 5 - Single dwelling development \$100,000 - \$1001/00 N \$ 1,358.30 \$ 1,392.15 2.4% Class 6 - Single dwelling development \$100,000 N \$ 195.10 \$ 199.95 2.4% Class 7 - VicSmart less than \$10,000								
806 - Stopped In an emergency stopping lane N \$ 97.00 \$ 99.00 2.0% 807 - Disobey direction to move vehicle from disable parking N \$ 161.00 \$ 163.00 1.2% PLANNING - Planning Permit Applications 1 1 1 2.4% Class 1 - Use Only N \$ 1,286.05 \$ 1,318.10 2.4% Class 2 - Single dwelling development \$10,000 or less N \$ 195.10 \$ 199.95 2.4% Class 3 - Single dwelling development \$100,000 - \$100,000 N \$ 614.15 \$ 629.45 2.4% Class 4 - Single dwelling development \$100,000 - \$500,000 N \$ 1,257.15 \$ 1,288.45 2.4% Class 5 - Single dwelling development \$100,000 \$ 1,358.30 \$ 1,392.15 2.4% Class 6 - Single dwelling development \$100,000 N \$ 1,459.45 \$ 1,495.80 2.4% Class 7 - VicSmart less than \$10,000 N \$ 195.10 \$ 199.95 2.4%	•••		-		-			
807 - Disobey direction to move vehicle from disable parking N \$ 161.00 \$ 163.00 1.2% PLANNING - Planning Permit Applications N \$ 1,286.05 \$ 1,318.10 2.4% Class 1 - Use Only N \$ 1,95.10 \$ 199.95 2.4% Class 2 - Single dwelling development \$10,000 or less N \$ 195.10 \$ 199.95 2.4% Class 3 - Single dwelling development \$100,000 - \$100,000 N \$ 614.15 \$ 629.45 2.4% Class 4 - Single dwelling development \$100,000 - \$500,000 N \$ 1,257.15 \$ 1,288.45 2.4% Class 5 - Single dwelling development \$100,000 - \$100,000 N \$ 1,358.30 \$ 1,392.15 2.4% Class 6 - Single dwelling development \$100,000 - \$1million N \$ 1,459.45 \$ 1,495.80 2.4% Class 6 - Single dwelling development \$10,000 N \$ 195.10 \$ 199.95 2.4% Class 7 - VicSmart less than \$10,000 N \$ 195.10 \$ 199.95 2.4% Class 9 - VicSmart					-			
PLANNING - Planning Permit Applications Class 1 - Use Only N \$ 1,286.05 \$ 1,318.10 2.4% Class 2 - Single dwelling development \$10,000 or less N \$ 195.10 \$ 199.95 2.4% Class 3 - Single dwelling development \$10,000 - \$100,000 N \$ 614.15 \$ 629.45 2.4% Class 4 - Single dwelling development \$100,000 - \$500,000 N \$ 1,257.15 \$ 1,288.45 2.4% Class 5 - Single dwelling development \$100,000 - \$500,000 N \$ 1,358.30 \$ 1,392.15 2.4% Class 6 - Single dwelling development \$100,000 - \$1million N \$ 1,358.30 \$ 1,392.15 2.4% Class 6 - Single dwelling development \$10,000 N \$ 1,459.45 \$ 1,495.80 2.4% Class 7 - VicSmart less than \$10,000 N \$ 195.10 \$ 199.95 2.4% Class 8 - VicSmart less than \$10,000 N \$ 419.05 \$ 429.50 2.4% Class 9 - VicSmart subdivision application N \$ 195.10 \$ 199.95 2.4% Class 10 - VicSmart application (other than class 7, 8 or 9) N \$ 195.10 \$ 199.95 2.4% Class 11 - Development less than \$100,000 N \$ 1,119.90 \$ 1,147.80 2.4% Class 12 - Development more than \$100,000 - \$1million N \$ 3,330.75 \$ 3,413.70 2.4% Class 13 - Development more than \$100,000 - \$1million					-			
Class 1 - Use OnlyN\$1,286.05\$1,318.102.4%Class 2 - Single dwelling development \$10,000 or lessN\$195.10\$199.952.4%Class 3 - Single dwelling development \$10,000 - \$100,000N\$614.15\$629.452.4%Class 4 - Single dwelling development \$100,000 - \$500,000N\$1,257.15\$1,288.452.4%Class 5 - Single dwelling development \$500,000 - \$1millionN\$1,358.30\$1,392.152.4%Class 6 - Single dwelling development \$100,000 - \$1millionN\$1,459.45\$1,495.802.4%Class 7 - VicSmart less than \$10,000N\$1,95.10\$199.952.4%Class 8 - VicSmart nore than \$10,000N\$419.05\$429.502.4%Class 9 - VicSmart subdivision applicationN\$195.10\$199.952.4%Class 10 - VicSmart application (other than class 7, 8 or 9)N\$1,119.90\$1,147.802.4%Class 11 - Development less than \$100,000 - \$1millionN\$1,510.05\$1,547.652.4%Class 12 - Development more than \$100,000 - \$1millionN\$3,330.75\$3,413.702.4%Class 13 - Development more than \$100,000 - \$1millionN\$8,489.40\$8,700.902.4%Class 14 - Development more than \$15million - \$55millionN\$2,5034.65\$25,658.352.4%Class 15 - Development more		N	\$	161.00	\$	163.00	1.2%	
$\begin{array}{c c c c c c c c c c c c c c c c c c c $								
$\begin{array}{c c c c c c c c c c c c c c c c c c c $	•							
Class 4 - Single dwelling development \$100,000 - \$500,000N\$1,257.15\$1,288.452.4%Class 5 - Single dwelling development \$500,000 - \$1millionN\$1,358.30\$1,392.152.4%Class 6 - Single dwelling development \$1million - \$2millionN\$1,459.45\$1,495.802.4%Class 7 - VicSmart less than \$10,000N\$195.10\$199.952.4%Class 8 - VicSmart more than \$10,000N\$419.05\$429.502.4%Class 9 - VicSmart subdivision applicationN\$195.10\$199.952.4%Class 10 - VicSmart application (other than class 7, 8 or 9)N\$195.10\$199.952.4%Class 11 - Development less than \$100,000N\$1,119.90\$1,147.802.4%Class 12 - Development more than \$100,000 - \$1millionN\$3,330.75\$3,413.702.4%Class 13 - Development more than \$100,000 - \$1millionN\$\$,330.75\$3,413.702.4%Class 14 - Development more than \$1million - \$5millionN\$8,489.40\$8,700.902.4%Class 15 - Development more than \$15million - \$50millionN\$25,034.65\$25,658.352.4%					-			
Class 5 - Single dwelling development \$500,000 - \$1million N \$ 1,358.30 \$ 1,392.15 2.4% Class 6 - Single dwelling development \$1million - \$2million N \$ 1,459.45 \$ 1,495.80 2.4% Class 7 - VicSmart less than \$10,000 N \$ 195.10 \$ 199.95 2.4% Class 8 - VicSmart more than \$10,000 N \$ 195.10 \$ 199.95 2.4% Class 9 - VicSmart subdivision application N \$ 195.10 \$ 199.95 2.4% Class 10 - VicSmart application (other than class 7, 8 or 9) N \$ 195.10 \$ 199.95 2.4% Class 11 - Development less than \$100,000 N \$ 1,119.90 \$ 1,147.80 2.4% Class 12 - Development more than \$100,000 - \$1million N \$ 1,547.65 2.4% Class 13 - Development more than \$1million - \$5million N \$ 3,330.75 \$ 3,413.70 2.4% Class 14 - Development more than \$15million - \$15million N \$ 8,700.90					\$			
$\begin{array}{c c c c c c c c c c c c c c c c c c c $		Ν			<u> </u>			
Class 7 - VicSmart less than \$10,000N\$195.10\$199.952.4%Class 8 - VicSmart more than \$10,000N\$419.05\$429.502.4%Class 9 - VicSmart subdivision applicationN\$195.10\$199.952.4%Class 10 - VicSmart application (other than class 7, 8 or 9)N\$195.10\$199.952.4%Class 11 - Development less than \$100,000N\$1,119.90\$1,147.802.4%Class 12 - Development more than \$100,000 - \$1millionN\$1,510.05\$1,547.652.4%Class 13 - Development more than \$100,000 - \$1millionN\$3,330.75\$3,413.702.4%Class 14 - Development more than \$15million - \$5millionN\$8,489.40\$8,700.902.4%Class 15 - Development more than \$15million - \$50millionN\$25,034.65\$25,658.352.4%					\$			
Class 8 - VicSmart more than \$10,000N\$419.05\$429.502.4%Class 9 - VicSmart subdivision applicationN\$195.10\$199.952.4%Class 10 - VicSmart application (other than class 7, 8 or 9)N\$195.10\$199.952.4%Class 11 - Development less than \$100,000N\$1,119.90\$1,147.802.4%Class 12 - Development more than \$100,000 - \$1millionN\$1,510.05\$1,547.652.4%Class 13 - Development more than \$100,000 - \$1millionN\$3,330.75\$3,413.702.4%Class 14 - Development more than \$5million - \$5millionN\$8,489.40\$8,700.902.4%Class 15 - Development more than \$15million - \$50millionN\$25,034.65\$25,658.352.4%		Ν			\$			
Class 9 - VicSmart subdivision applicationN\$195.10\$199.952.4%Class 10 - VicSmart application (other than class 7, 8 or 9)N\$195.10\$199.952.4%Class 11 - Development less than \$100,000N\$1,119.90\$1,147.802.4%Class 12 - Development more than \$100,000 - \$1millionN\$1,510.05\$1,547.652.4%Class 13 - Development more than \$100,000 - \$1millionN\$3,330.75\$3,413.702.4%Class 14 - Development more than \$5million - \$5millionN\$8,489.40\$8,700.902.4%Class 15 - Development more than \$15million - \$50millionN\$\$25,034.65\$25,658.352.4%		Ν		195.10	\$	199.95	2.4%	
Class 10 - VicSmart application (other than class 7, 8 or 9)N\$195.10\$199.952.4%Class 11 - Development less than \$100,000N\$1,119.90\$1,147.802.4%Class 12 - Development more than \$100,000 - \$1millionN\$1,510.05\$1,547.652.4%Class 13 - Development more than \$1million - \$5millionN\$3,330.75\$3,413.702.4%Class 14 - Development more than \$5million - \$15millionN\$8,489.40\$8,700.902.4%Class 15 - Development more than \$15million - \$50millionN\$25,034.65\$25,658.352.4%	Class 8 - VicSmart more than \$10,000	Ν		419.05	\$	429.50	2.4%	
Class 11 - Development less than \$100,000 N \$ 1,119.90 \$ 1,147.80 2.4% Class 12 - Development more than \$100,000 - \$1million N \$ 1,510.05 \$ 1,547.65 2.4% Class 13 - Development more than \$1million - \$5million N \$ 3,330.75 \$ 3,413.70 2.4% Class 14 - Development more than \$5million - \$15million N \$ 8,489.40 \$ 8,700.90 2.4% Class 15 - Development more than \$15million - \$50million N \$ 25,034.65 \$ 25,658.35 2.4%	· · · · · · · · · · · · · · · · · · ·	Ν			\$			
Class 12 - Development more than \$100,000 - \$1million N \$1,510.05 1,547.65 2.4% Class 13 - Development more than \$1million - \$5million N \$3,330.75 \$3,413.70 2.4% Class 14 - Development more than \$5million - \$15million N \$8,489.40 \$8,700.90 2.4% Class 15 - Development more than \$15million - \$50million N \$25,034.65 \$25,658.35 2.4%	Class 10 - VicSmart application (other than class 7, 8 or 9)	Ν	-	195.10	\$	199.95	2.4%	
Class 13 - Development more than \$1million - \$5million N \$ 3,330.75 \$ 3,413.70 2.4% Class 14 - Development more than \$5million - \$15million N \$ 8,489.40 \$ 8,700.90 2.4% Class 15 - Development more than \$15million - \$50million N \$ 25,034.65 \$ 25,658.35 2.4%	Class 11 - Development less than \$100,000	Ν	\$		\$	1,147.80	2.4%	
Class 14 - Development more than \$5million - \$15million N \$ 8,489.40 \$ 8,700.90 2.4% Class 15 - Development more than \$15million - \$50million N \$ 25,034.65 \$ 25,658.35 2.4%					\$	-		
Class 15 - Development more than \$15million - \$50million N \$ 25,034.65 \$ 25,658.35 2.4%	Class 13 - Development more than \$1million - \$5million	Ν	\$	3,330.75	\$	3,413.70	2.4%	
	Class 14 - Development more than \$5million - \$15million	Ν	\$	8,489.40	\$	8,700.90	2.4%	
Class 16 - Development more than \$50million N \$ 56,268.30 \$ 57,670.15 2.4%	Class 15 - Development more than \$15million - \$50million	Ν	\$	25,034.65	\$	25,658.35	2.4%	
	Class 16 - Development more than \$50million	Ν	\$	56,268.30	\$	57,670.15	2.4%	

escription of Fees and Charges			2018/2019		2019/2020			
	GST	Fee		Fee			Fee	Variance
	Y/N		Inc GST		Inc GST	(%)		
Class 17 - Subdivide an existing building (non VicSmart)	Ν	\$	1,286.05	\$	1,318.10	2.4%		
Class 18 - Subdivide land into 2 lots (non VicSmart)	Ν	\$	1,286.05	\$	1,318.10	2.4%		
Class 19 - Boundary re-alignment	Ν	\$	1,286.05	\$	1,318.10	2.4%		
Class 20 - Other Subdivisions per 100 lots	Ν	\$	1,286.05	\$	1,318.10	2.4%		
Class 21 - Create, vary and remove restrictions and easements	Ν	\$	1,286.05	\$	1,318.10	2.4%		
Class 22 - An Application not otherwise provided for above	Ν	\$	1,286.05	\$	1,318.10	2.4%		
PLANNING - Applications to amend Planning Permit Applications								
Class 1 - Change the use allowed by permit or allow new use	Ν	\$	1,286.05	\$	1,318.10	2.4%		
Class 2 - General amendment other than specified below	Ν	\$	1,286.05	\$	1,318.10	2.4%		
Class 3 - Amendment to a class 2, 3, 4, 5 or 6 less than \$10,000	Ν	\$	195.10	\$	199.95	2.4%		
Class 4 - Amendment to a class 2, 3, 4, 5 or 6 more than \$10,000 - \$100,000	Ν	\$	614.15	\$	629.45	2.4%		
Class 5 - Amendment to a class 2, 3, 4, 5 or 6 more than \$100,000 -	N	\$	1,257.15	Ś	1,288.45	2.4%		
\$500,000				'	-			
Class 6 - Amendment to a class 2, 3, 4, 5 or 6 more than \$500,000	Ν	\$	1,358.30	\$	1,392.15	2.4%		
Class 7 - Amendment Vicsmart permit less than \$10,000	Ν	\$	195.10	\$	199.95	2.4%		
Class 8 - Amendment Vicsmart permit more than \$10,000	Ν	\$	419.05	\$	429.50	2.4%		
Class 9 - Amendment to a class 9 permit	Ν	\$	195.10	\$	199.95	2.4%		
Class 10 - Amendment to a class 10 permit	Ν	\$	195.10	\$	199.95	2.4%		
Class 11 - Amend to a class 11, 12, 13, 14, 15 or 16 less than \$100,000	Ν	\$	1,119.90	\$	1,147.80	2.4%		
Class 12 - Amendment to a class 12, 13, 14, 15 or 16 more than \$100,000 -	N	\$	1,510.05	\$	1,547.65	2.4%		
\$1,000,000	14	Ŷ	1,510.05	Ŷ	1,547.05	2.470		
Class 13 - Amendment to a class 11, 12, 13, 14, 15 or 16 more than	Ν	\$	3,330.75	\$	3,413.70	2.4%		
\$1,000,000				Ŷ	-			
Class 14 - Amendment to a class 17 permit	Ν	\$	1,286.05	\$	1,318.10	2.4%		
Class 15 - Amendment to a class 18 permit	Ν	\$	1,286.05	\$	1,318.10	2.4%		
Class 16 - Amendment to a class 19 permit	Ν	\$	1,286.05	\$	1,318.10	2.4%		
Class 17 - Amendment to a class 20 permit per 100 lots created	Ν	\$	1,286.05	\$	1,318.10	2.4%		
Class 18 - Amendment to a class 21 permit	Ν		1,286.05	\$	1,318.10	2.4%		
Class 19 - Amendment to a class 22 permit	Ν	\$	1,286.05	\$	1,318.10	2.4%		
PLANNING - Subdivision Act								
Certification/Applications made under the Subdivision Act 1988	Ν	\$	170.50	\$	174.75	2.4%		
Alteration to a plan under section 10(2) of the Act	Ν	\$	108.40	\$	111.10	2.4%		
Amendment to a certified plan under section 11(1) of the Act	Ν	\$	137.30	\$	140.70	2.4%		
Engineering plan prepared by council	N	% Specified %		% Specified				
		in Regulation in Regulation						
Checking of engineering plan	N	9	% Specified		% Specified	-		
		in	Regulation		Regulation			
Supervision of works	N		% Specified		% Specified	-		
		in	Regulation	in	Regulation			

Description of Fees and Charges	GST Y/N	2018/2019 Fee Inc GST	Fee	Variance (%)
PLANNING - Other Fees				
To end or amend a Section 173 Agreement	Ν	\$ 643.05	\$ 659.05	2.4%
Satisfaction matter	Ν	\$ 317.90	\$ 325.80	2.4%
Certificate of Compliance Under Section 97N	Ν	\$ 317.90	\$ 325.80	2.4%
Combined permit application	Ν	% Specified	•	-
		in Regulation	-	
Combined permit and planning scheme amendment	Ν	% Specified	•	-
		in Regulation		
Combined application to amend permit	Ν	% Specified	•	-
A second s		in Regulation		
Amend application prior to or after notice	Ν	% Specified	•	-
		in Regulation	in Regulation	
WORKS - Works within Road Reserve Permits				
Major Works - Works conducted on any part of the roadway, shoulder or		10.4.5		
pathway on Municipal, or Non Arterial State Road where maximum speed	Ν	43.1 Fee		-
limit at anytime is more than 50kph where works exceeds 8.5 square		Units	Units	
metres				
Major Works - Works not conducted on any part of the roadway, shoulder		22 5 5	22 5 5	
or pathway on Municipal, or Non Arterial State Road where maximum	Ν	23.5 Fee		-
speed limit at anytime is more than 50kph where work exceeds 8.5 square		Units	Units	
metres. Works conducted on Nature Strip.				
Major Works - Works conducted on any part of the roadway, shoulder or				
pathway on Municipal, or Non Arterial State Road where maximum speed	Ν	23.5 Fee		-
limit at anytime is not more than 50kph where works exceeds 8.5 square		Units	Units	
metres				
Major Works - Works not conducted on any part of the roadway, shoulder				
or pathway on Municipal, or Non Arterial State Road where maximum speed limit at anytime is not more than 50kph where works exceeds 8.5	Ν	6 Fee Units	6 Fee Units	-
square metres				
Minor Works - Works conducted on any part of the roadway, shoulder or				
pathway on Municipal, or Non Arterial State Road where maximum speed	N	0 2 Ego Linita	9.3 Fee Units	_
limit at anytime is more than 50kph where work is less than 8.5 square	IN	9.5 Tee Onits	<i>9.3</i> Tee Onits	-
Minor Works - Works not conducted on any part of the roadway, shoulder				
or pathway on Municipal, or Non Arterial State Road where maximum				
speed limit at anytime is more than 50kph where works is less than 8.5	Ν	6 Fee Units	6 Fee Units	-
square metres				
Minor Works - Works conducted on any part of the roadway, shoulder or				
pathway on Municipal, or Non Arterial State Road where maximum speed				
limit at anytime is not more than 50kph where work is less than 8.5 square	Ν	9.3 Fee Units	9.3 Fee Units	-
metres				
Minor Works - Works not conducted on any part of the roadway, shoulder				
or pathway on Municipal, or Non Arterial State Road where maximum				
speed limit at anytime is not more than 50kph where works is less than 8.5	Ν	9.3 Fee Units	9.3 Fee Units	-
square metres				

Appendix B: Differential Rates

GENERAL LAND

Objective:

To ensure that equitable contribution is obtained from general rates in respect of rateable land, as appropriate having regard to land characteristics, to the cost of carrying out the functions of Council, including the cost of:

- 1. Construction and maintenance of public infrastructure
- 2. Development and provision of health and community services
- 3. Provision of general support services

Types and Classes:

General land is any land that is:

- Used primarily for residential purposes; or
- Any land that is not defined as Farm Land or Commercial/Industrial Land

Use and Level of Differential Rate:

The differential rate will be used to fund some of those items of expenditure described in the Budget adopted by Council.

The level of the differential rate is the level which Council considers is necessary to achieve the objectives specified above.

Geographic Location:

Wherever located within the municipal district.

Use of Land:

Any use permitted under the relevant Planning Scheme.

Planning Scheme Zoning:

The zoning applicable to each rateable land within this category, as determined by consulting maps referred to in the relevant Planning Scheme.

Types of Buildings:

All buildings which are now constructed on the land or which are constructed prior to the end of the Financial Year.

FARM LAND

Objective:

To ensure that equitable contribution is obtained from general rates in respect of rateable land, as appropriate having regard to land characteristics, to the cost of carrying out the functions of Council, including the cost of:

- 1. Construction and maintenance of public infrastructure
- 2. Development and provision of health and community services
- 3. Provision of general support services

Types and Classes:

Rateable land having the relevant characteristics described below: Any land which is "farm land" within the meaning of Section 2(1) of the Valuation of Land Act 1960.

Farm land means any rateable land-

a) that is not less than 2 hectares in area; and

b) that is used primarily for grazing (including agistment), dairying, pig-farming, poultry-farming, fish-farming, treefarming, bee-keeping, viticulture, fruit-growing or the growing of crops of any kind or for any combination of those activities; and

c) that is used by a business-

- i. that has significant and substantial commercial purpose or character; and
- ii. that seeks to make a profit on a continued basis from its activities on the land; and

iii. that is making a profit from its activities on the land, or has a reasonable prospect of making a profit from its activities on the land if it continues to operate in the way it is operating.

Use and Level of Differential Rate:

The differential rate will be used to fund some of those items of expenditure described in the Budget adopted by Council.

The level of the differential rate is set at 90 per cent of the general land rate. The farm rate is lower than other classes because farming operations involve large properties which have significant value and which are often operated as family concerns. Agricultural producers are unable to pass on increases in costs like other businesses. It is also in recognition that farm businesses profitability is affected by weather and international markets, which means that their income is more susceptible and fragile than many other businesses

Geographic Location:

Wherever located within the municipal district.

Use of Land:

Any use permitted under the relevant Planning Scheme.

Planning Scheme Zoning:

The zoning applicable to each rateable land within this category, as determined by consulting maps referred to in the relevant Planning Scheme.

Types of Buildings:

All buildings which are now constructed on the land or which are constructed prior to the end of the Financial Year.

COMMERCIAL/INDUSTRIAL LAND

Objective:

To ensure that equitable contribution is obtained from general rates in respect of rateable land, as appropriate having regard to land characteristics, to the cost of carrying out the functions of Council, including the cost of:

- 1. Construction and maintenance of public infrastructure
- 2. Development and provision of health and community services
- 3. Provision of general support services

Types and Classes:

Rateable land having the relevant characteristics described below:

• is used primarily for, or is capable of use primarily for the sale of goods or services; or

• is used primarily for, or is capable of use primarily for industrial purposes, which includes manufacturing, processing, repairing and servicing; or

is unimproved land but which, by reason of its locality and zoning under the relevant Planning Scheme, would – if developed – be or be likely to be used primarily for the sale of goods or services or other commercial purposes; or
is unimproved land but which, by reason of its locality and zoning under the relevant Planning Scheme, would – if developed – be or be likely to be used primarily for industrial purposes

Use and Level of Differential Rate:

The differential rate will be used to fund some of those items of expenditure described in the Budget adopted by Council.

The level of the differential rate is set at 205 per cent of the general land rate. The differential rate is higher than for other classes as it acknowledges both the taxation benefit allowed to commercial and industrial properties and the relatively lower capacity to pay by the General and Farm classes.

Geographic Location:

Wherever located within the municipal district.

Use of Land:

Any use permitted under the relevant Planning Scheme.

Planning Scheme Zoning:

The zoning applicable to each rateable land within this category, as determined by consulting maps referred to in the relevant Planning Scheme.

Types of Buildings:

All buildings which are now constructed on the land or which are constructed prior to the end of the Financial Year.

Appendix C: Amendments to the 2019/2020 Budget

This appendix identifies the changes made to the 2019/2020 Budget document following the public display period for the Draft 2019/2020 Budget.

Since the release of the Draft Budget 2019/2020 on 23 April 2019, and in consideration of revised information made available since that date, including public submissions received by Council during Section 223 process, the following amendments to the budget have been made.

Schedule of Fees and Charges

• Page 54 - The following fees have been added, amended or removed during the submission period:

		2019/2020
	Fee Incl GST	Fee Incl GST
Fee Description	Draft Budget	Adopted Budget
Fee for all extra inspections other than those specified	\$120.10	\$123.70
\$60,000 to \$100,000		(Value / 100) +
		\$50.00
\$100,001 to \$500,000		[(Value / 2000) +
		sqr root of
		Value] x 4
\$500,001 +		By quotation
Pool Compliance		\$128.35
Building - Title Searches (as requested by Clients)	\$69.85	\$63.50
Building - Title Searches (as requested by Clients) - Plan/Covenant	\$25.85	\$23.50
Copy of Building Permits/Occupancy Permits/CFI (photocopying and file	\$66.00	\$63.50
retrieval)		
Crossing Fee	\$124.30	\$113.30
Full Copy Covenant/Plan Only		\$23.50
Secondary Consent for class 2,3,7, 8 & 9 applications*	\$200.00	\$205.00
Secondary Consent (other than class 2,3,7, 8 & 9 applications)*	\$660.00	\$620.00
Pre application written advice*	\$115.00	\$125.00
Request for Copies of Planning Permit and Plans*	\$60.00	\$63.50
Individual Person Infringement Fee*	\$809.50	\$826.10
Company Infringement Fee*	\$1,780.90	\$1,652.20
Sign on Site	\$24.00	\$24.50
Building above or Below certain facilities*	\$270.50	\$283.30
Building on designated land*	\$270.50	\$283.30
Construction of building in land liable to flooding*	\$270.50	\$283.30
Lodgement Fee*	\$40.50	\$118.90
Projections beyond Street alignment*	\$270.50	\$283.30
Point of Discharge of Stormwater*	\$68.00	\$141.15
Council Report and Consent x 1 Report*	\$270.50	\$283.30
Council Report and Consent x 2 Reports*	\$340.00	
Council Report and Consent x 3 Reports*	\$392.00	\$442.60
Council Report and Consent x 4 Reports*	\$392.00	\$553.25
Demolition Report and Consent - Section 29A*	\$68.00	\$83.00
Legal point of discharge (PBS requested)*	\$68.00	\$141.15
Non-Siting Council Consent and Report*	\$270.50	\$283.30
Beyond 10 Years*	\$54.00	\$46.00
Preceding 10 Years*	\$54.00	
Class 1 - Use Only*	\$1,286.00	\$1,318.10
Class 2 - Single dwelling development \$10,000 or less*	\$195.00	\$199.95
Class 3 - Single dwelling development \$10,000 - \$100,000*	\$614.00	

	2019/2020	2019/2020
	Fee Incl GST	Fee Incl GST
Fee Description	Draft Budget	Adopted Budget
Class 4 - Single dwelling development \$100,000 - \$500,000*	\$1,257.00	
Class 5 - Single dwelling development \$500,000 - \$1million*	\$1,358.50	
Class 6 - Single dwelling development \$1million - \$2million*	\$1,459.50	
Class 7 - VicSmart less than \$10,000*	\$195.00	
Class 8 - VicSmart more than \$10,000*	\$419.00	
Class 9 - VicSmart subdivision application*	\$195.00	-
Class 10 - VicSmart application (other than class 7, 8 or 9)		\$199.95
Class 11 - Development less than \$100,000*	\$1,120.00	
Class 12 - Development more than \$100,000 - \$1million*	\$1,510.00	
Class 13 - Development more than \$1million - \$5million*	\$3,330.50	
Class 14 - Development more than \$5million - \$15million*	\$8,489.50	
Class 15 - Development more than \$15million - \$50million*	\$25,034.50	
Class 16 - Development more than \$50million*	\$56,268.50	
Class 17 - Subdivide an existing building (non VicSmart)*	\$1,286.00	
Class 18 - Subdivide land into 2 lots (non VicSmart)*	\$1,286.00	
Class 19 - Boundary re-alignment*	\$1,286.00	
Class 20 - Other Subdivisions per 100 lots*	\$1,286.00	
Class 21 - Create, vary and remove restrictions and easements*	\$1,286.00	
Class 22 - An Application not otherwise provided for above*	\$1,286.00	
Class 1 - Change the use allowed by permit or allow new use*	\$1,286.00	
Class 2 - General amendment other than specified below*	\$1,286.00	
Class 3 - Amend to a class 2, 3, 4, 5 or 6 less than \$10,000*	\$195.00	
Class 4 - Amend to a class 2, 3, 4, 5 or 6 more than \$10,000 - \$100,000*	\$614.00	
Class 5 - Amend to a class 2, 3, 4, 5 or 6 more than \$100,000 - \$500,000*	\$1,257.00	
Class 6 - Amend to a class 2, 3, 4, 5 or 6 more than \$500,000*	\$1,358.50	
Class 7 - Amend Vic smart permit less than \$10,000*	\$195.00	
Class 8 - Amend Vic smart permit more than \$10,000*	\$419.00	
Class 9 - Amendment to a class 9 permit*	\$195.00	
Class 10 - Amendment to a class 10 permit*	\$1,120.00	
Class 11 - Amend to a class 11, 12, 13, 14, 15 or 16 less than \$100,000	. ,	\$1,147.80
Class 12 - Amendment to a class 12, 13, 14, 15 or 16 more than \$100,000 -	\$1,510.00	
\$1,000,000*	. ,	. ,
Class 13 - Amendment to a class 11, 12, 13, 14, 15 or 16 more than	\$3,330.50	\$3,413.70
Class 14 - Amendment to a class 17 permit*	\$3,330.50	
Class 15 - Amendment to a class 18 permit	\$3,330.50	
Class 16 - Amendment to a class 19 permit*	\$1,286.00	
Class 17 - Amendment to a class 20 permit per 100 lots created*	\$1,286.00	
Class 18 - Amendment to a class 21 permit*	\$1,286.00	
Class 19 - Amendment to a class 22 permit		\$1,318.10
Certification/Applications made under the Subdivision Act 1988*	\$170.50	
Alteration to a plan under section 10(2) of the Act*	\$108.50	
Amendment to a certified plan under section 11(1) of the Act*	\$137.50	
Engineering plan prepared by council		% Specified in
		Regulation
To end or amend a Section 173 Agreement*	\$643.00	-
Satisfaction matter*	\$318.00	
Certificate of Compliance Under Section 97N		\$325.80
Freedom of Information Requests (Application Fee)	\$29.00	
*Minor change to 2018/2019 fee or description	•	

*Minor change to 2018/2019 fee or description

Capital Works Amendments

Rebudgets - The following 2018/2019 forecast actual has been adjusted to reflect these changes:

- Balaclava/Verney/New Dookie Intersection \$250k
- ICT Primary Compute & Storage Refresh \$120k
- Ferrari Park Midland Highway Service Road Parking \$100k
- Bridge Renewals \$90k
- Skene Centre Road Car Parking \$88k
- Aquamoves Replace 25m Indoor Pool Filtration System \$72k
- Merrigum Pool Sand Filter and Pump \$55k
- Aquamoves Gym and Cardio Equipment \$9k

In the identification of errors or new information being available regarding project timeframes following items were added, removed or amended:

- Channel Road increased from \$456k to \$856k due to additional grant income \$156k to \$556k
- North East Growth Corridor Intersection Design \$250k project added to the 19/20 budget
- Maude Street Mall Design increased from \$200k new works to \$419k new works
- Vibert Reserve Sports Field Lighting increased from \$334k to \$384k
- Tom Collins Drive Landscaping, Parking and Revegetation increased from \$250k to \$275k
- Added Hawkins / GV Highway Intersection Design \$435k
- Added Princess Park Facilities Precinct Detailed Design \$237k
- Added Saleyards Remediation \$100k
- Kialla Park Recreation Reserve Change Rooms Female Friendly Facilities grant income reduced from \$176k to \$103k
- Safer City Camera Network Stage 2 grant income reduced from \$250k to \$191k
- Added Caravan Park Remediation \$50k
- Added Total Station Purchase \$40k
- Removed Victoria Park Lake Rowing Club Shared Path Access \$40k
- Removed Southdown Precinct YAKKA Basin Landscaping \$25k
- Added Electric Car Charging Points \$22k
- Added Watson Street Footpath Works \$10k
- Mooroopna War Memorial Stage 1* grant income increased from \$0 to \$10k
- Added Childcare Centre Hard Asset Management \$5k

- Vibert Reserve Masterplan Implementation - Stage 3 Extension Works* project name changed to Vibert Reserve

Masterplan Implementation - Stage 3 Extension Works - Detailed Design*

- Vibert Reserve Masterplan Implementation – Refurbishment Works project name changed to Vibert Reserve Masterplan Implementation – Refurbishment - Detailed Design

- Princess Park Masterplan Implementation – Goyen Reserve Precinct* project name changed to Princess Park Masterplan Implementation – Goyen Reserve Precinct - Detailed Design*

Amendments as a result of Public Submissions

• 2019/2020 Fees and charges for Shepparton Saleyards were reduced to match 2018/2019

Other Amendments

• Pages 19, 21-24, 28-32 - Rates and Charges

The Draft Budget 2019/2020 (including the calculation of proposed rates in the dollar) was prepared and advertised based on Stage 3 valuations. The final budget version for adoption is based on Stage 4 (final stage) valuation which has resulted in minor changes to the advertised rate in the dollars to ensure rate income remains within the 2019/2020 rate cap. These changes are not considered to be material.

	Stage 3	State 4 (Final Version)	
Differential	Rate in the Dollar	Rate in the Dollar	% Change
General	0.00507184	0.00507319	0.03%
Farm	0.00456465	0.00456587	0.03%
Commercial/Industrial	0.01039726	0.01040004	0.03%
Cultural & Recreational	0.00370244	0.00370343	0.03%

• Pages 8, 19, 21-24, 28 & 37 - Operating Grants

- Half of the 2019/2020 Federal Financial Assistance grant funding (\$6,491,079) will be received in June 2019 resulting in a reduction in operating grant income for the 2019/2020 financial year. 2018/2019 forecast actual increased to reflect this.

- Pages 8, 19, 21-26 & 37 Employee Costs
- \$29,228 and 0.4 FTE increase in Employee Costs due to the inclusion of a new 12 month part time Marketing & Communications position for SAM

- \$346,706 and 4.2 FTE decrease in Employee Costs in Parking Enforcement due to Greater Shepparton no longer providing this service internally.

- Pages 8-19, 21-24, 28 & 38 Materials and Services
- -\$580,998 added for Parking and Enforcement administration changes
- \$300,000 added for landscaping works on the Wanganui/Ford road roundabout
- \$240,000 added for Lifestyle Villages bridge works
- \$47,000 added for Karibok Park retardation basin investigation and design
- \$41,342 added for Eastbank business case and masterplan
- \$40,000 added for a Mooroopna local area traffic management review

- \$35,000 added for development design consultants including Marlboro TIAR and road design, CFA landscaping design, and Davies rd concept design

- \$30,000 added for an economic business analysis at the Shepparton Aerodrome
- \$20,000 added for competitive neutrality assessment
- \$11,000 added for Eastbank lake business case
- \$5,000 added for DELWP aerial photography
- Minor amendments have been made where such changes do not alter the substance of the 2019/2020 budget.